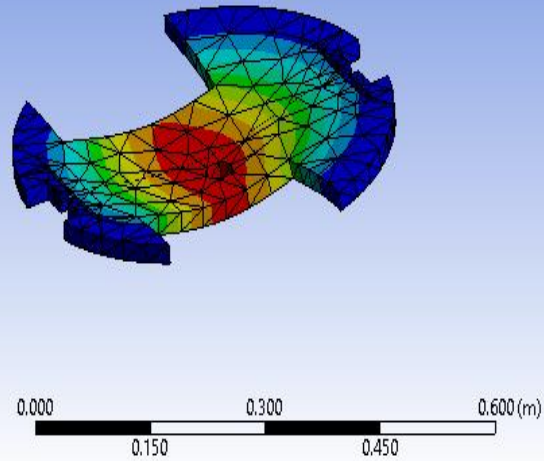



BASE

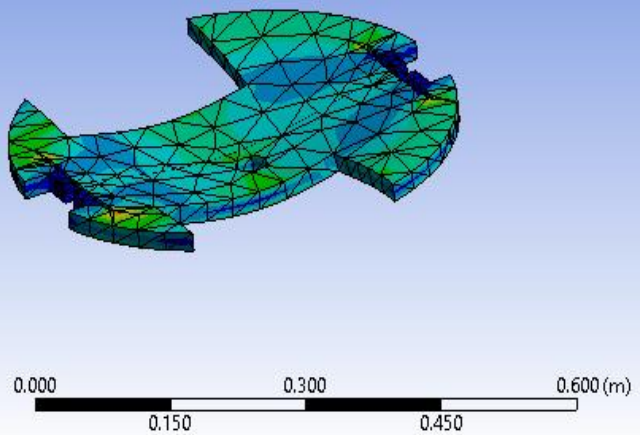

A: Static Structural

Total Deformation
Type: Total Deformation
Unit: m
Time: 1
14/01/2021 17:39



A: Static Structural

Equivalent Stress
Type: Equivalent (von-Mises) Stress
Unit: Pa
Time: 1
14/01/2021 17:41



PIVOT SHAFT

