

Credit Card Transaction Report

Revenue

55M

Interest

8M

T.Amount

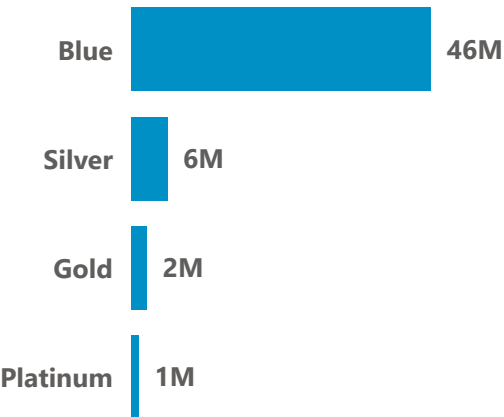
45M

Count

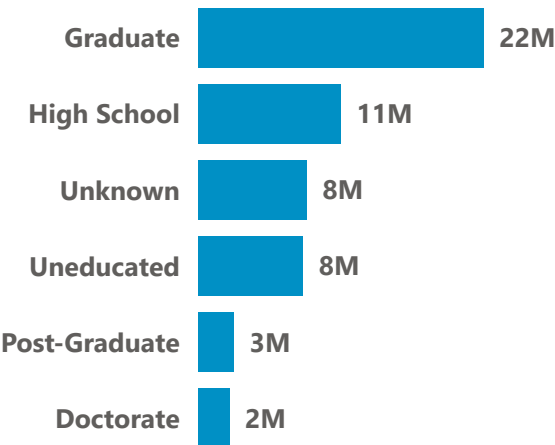
656K

Card_Category	Revenue	Sum of Interest_Earned	Sum of Annual_Fees
Blue	46139398	6495888	2685635
Silver	5586332	812081	187505
Gold	2454072	373784	56210
Platinum	1135608	161629	20665
Total	55315410	7843382	2950015

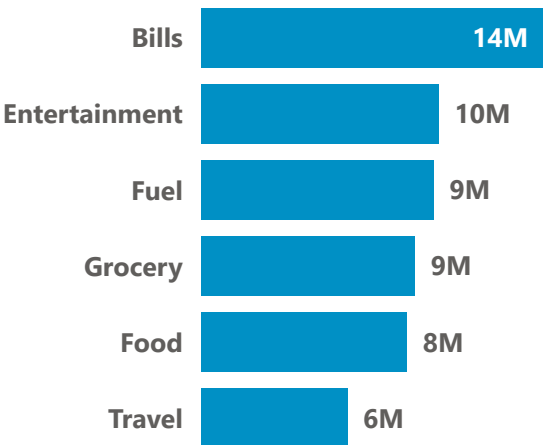
Revenue by Card Type



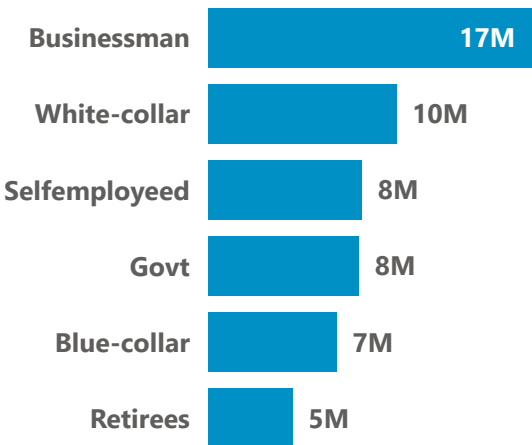
Revenue by Education



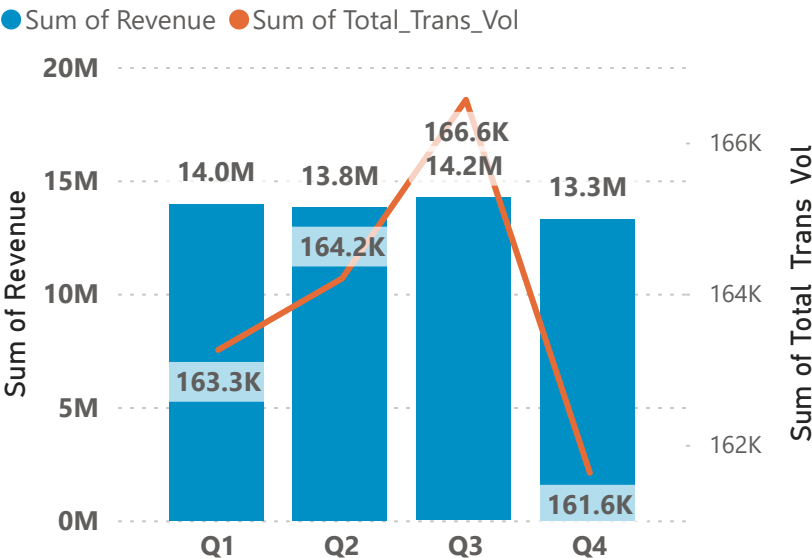
Revenue by Expenditure Type



Revenue by Job



QTR Revenue & Total Transactions



Week_Start_Date

All

F

M

Silver

Blue

Gold

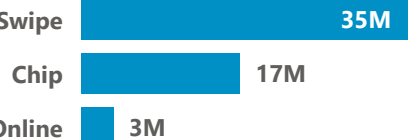
Platin...

Med

Low

High

Revenue by Spending Method



Credit Card Customer Report

Revenue
55M

Interest
8M

Income
576M

CSS
3.19

Customer_Job	Revenue	Sum of Interest_Earned	Sum of Income
Blue-collar	6904279	952801	72262158
Businessman	17387832	2539390	186959919
Govt	8111701	1160016	88773989
Retirees	4535184	630359	48675030
Selfemployed	8261758	1119742	75313288
Total	55315410	7843382	575914439

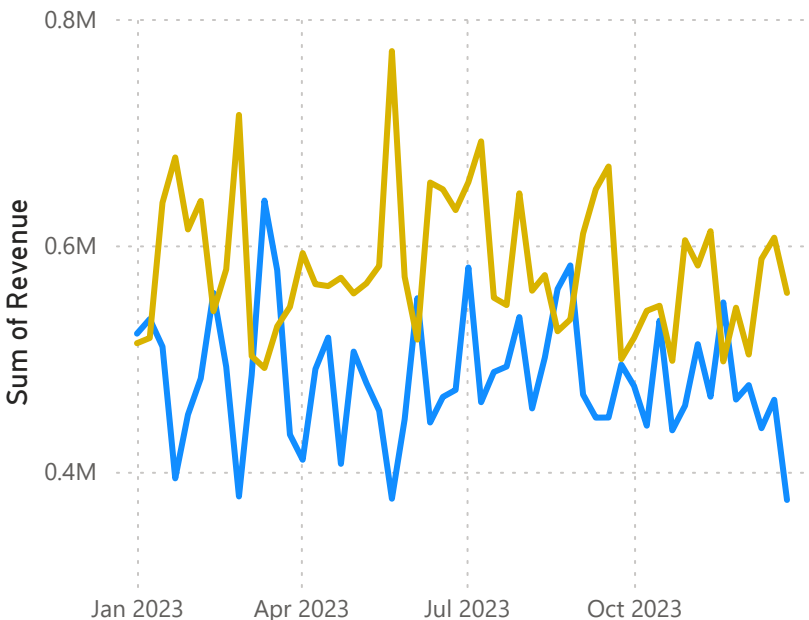
Q4

Q3

Q2

Q1

Sum of Revenue by Year, Month, Day and Gender



Week_Start_Date

All

M

F

Silver

Blue

Gold


Platin...

Med

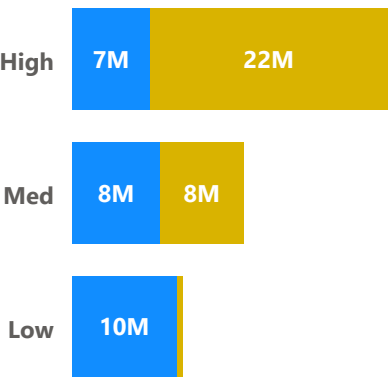
Low

High

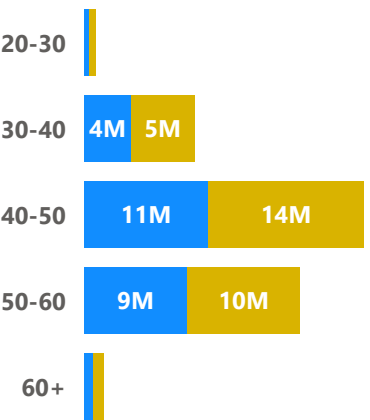
Revenue by Marital Status



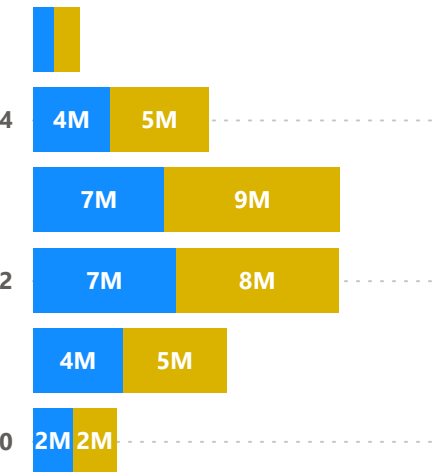
Revenue by Income Group



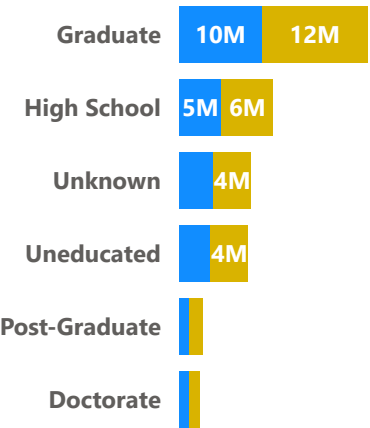
Revenue by Age Group



Revenue by Dependent



Revenue by Education



Revenue by State

