



Sales Data Analysis

Main

Summary

Sales Analysis

Profit Analysis

Units Sold

137.35M

Sum of Total Sales

44.17M

Sum of Total Profit

513K

Sum of Units Sold

Sum of Total Profit by Item Type

Items

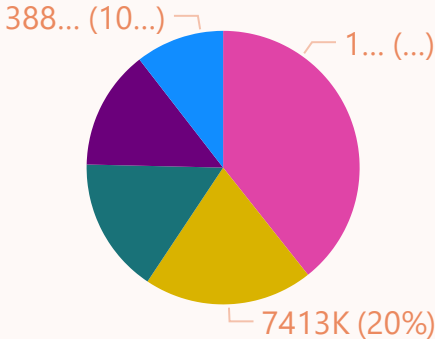
Cosmeti...

Househ...

Office S...

Clothes

Baby Fo...



Top 10 Countries By Units Sold

Country	Sum of Units Sold
Sao Tome and Principe	24568
Djibouti	23198
Mexico	19143
The Gambia	14813
Myanmar	14180
Australia	12995
Norway	12574
Honduras	11199
Cameroon	10948
Tuvalu	9925

Total 153543

< >

Top 10 Countries By total sales

Country	Sum of Total Profit
Djibouti	24,25,317.87
Myanmar	18,02,771.70
Pakistan	17,19,922.04
Samoa	16,78,540.98
Honduras	16,09,947.52
Iceland	15,41,705.29
Azerbaijan	15,12,926.83
Switzerland	15,12,729.45
Mexico	14,57,942.76
Rwanda	14,17,493.49

Total 1,66,79,297.93

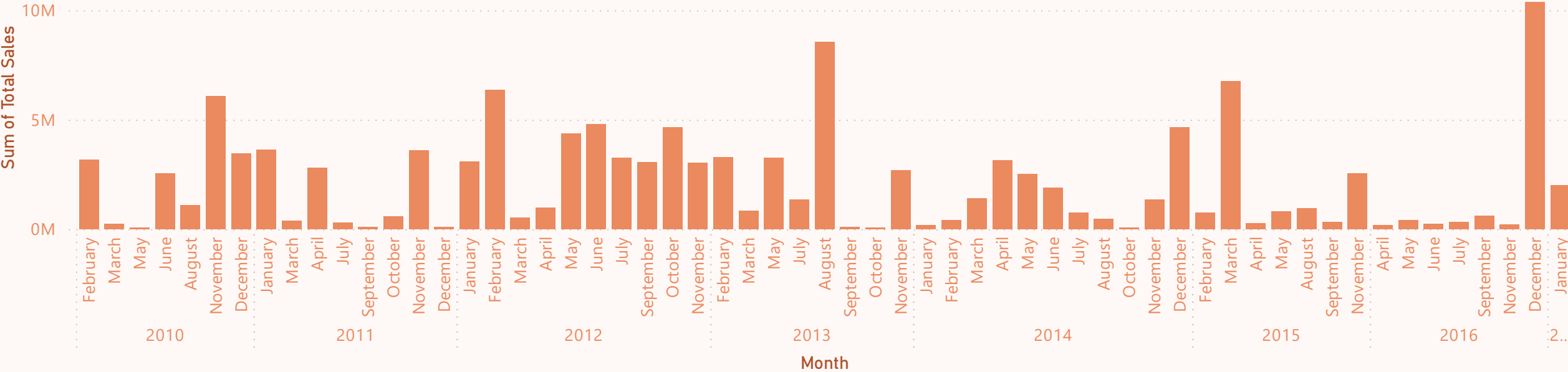
Top 10 Countries By total sales

Country	Sum of Total Sale
Honduras	63,36,545.4
Myanmar	61,61,257.9
Djibouti	60,52,890.8
Turkmenistan	58,22,036.2
Mexico	56,43,356.5
The Gambia	54,49,517.9
Lithuania	53,96,577.2
Rwanda	52,53,769.4
Azerbaijan	44,78,800.2
Brunei	43,68,316.6

Total 5,49,63,068.5

< >

Sum of Total Sales by Year and Month



Main

Summary

Sales Analysis

Profit Analysis

Units Sold

Year

2010

2017

Month

All

Region

All

Items

Cosmetics

Household

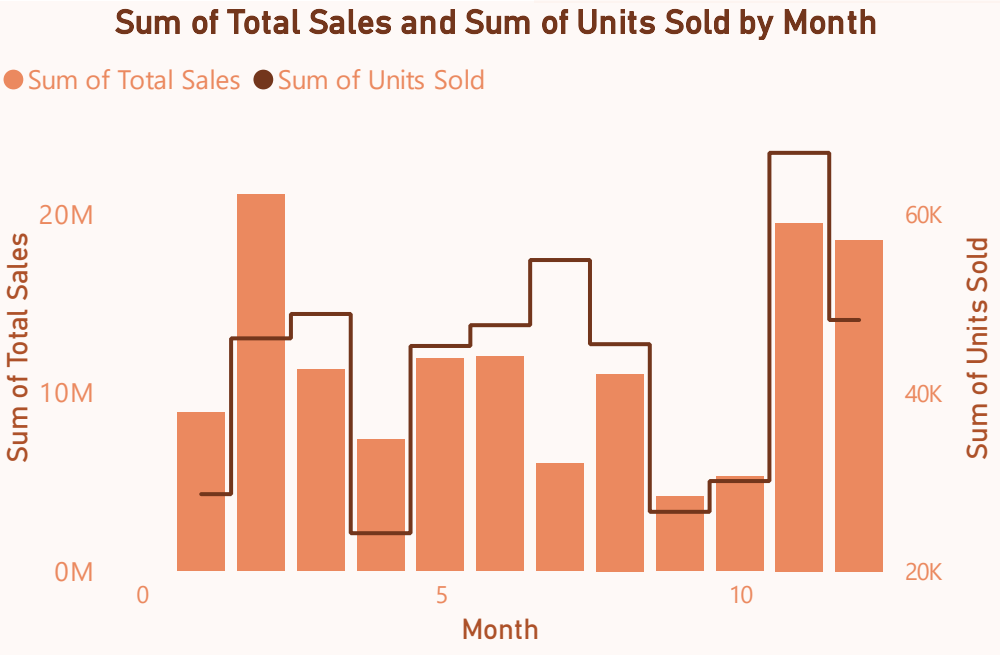
Office Supplies

Clothes

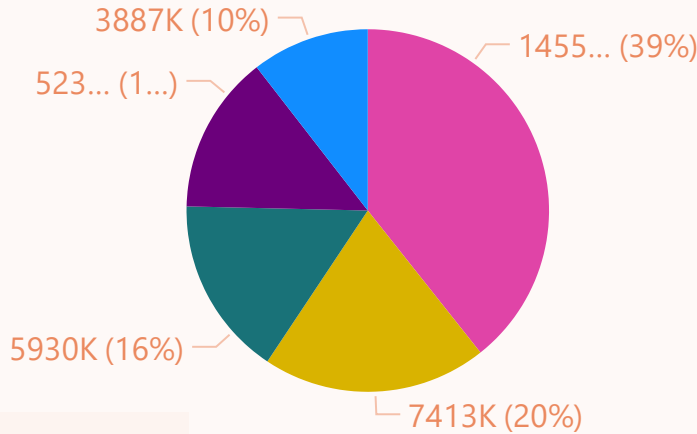
Baby Food

137.35M

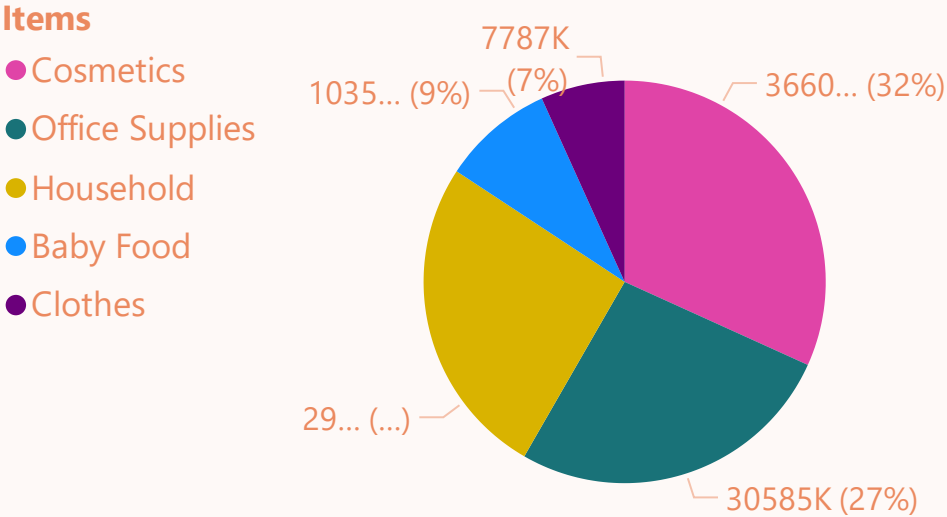
Sum of Total Sales



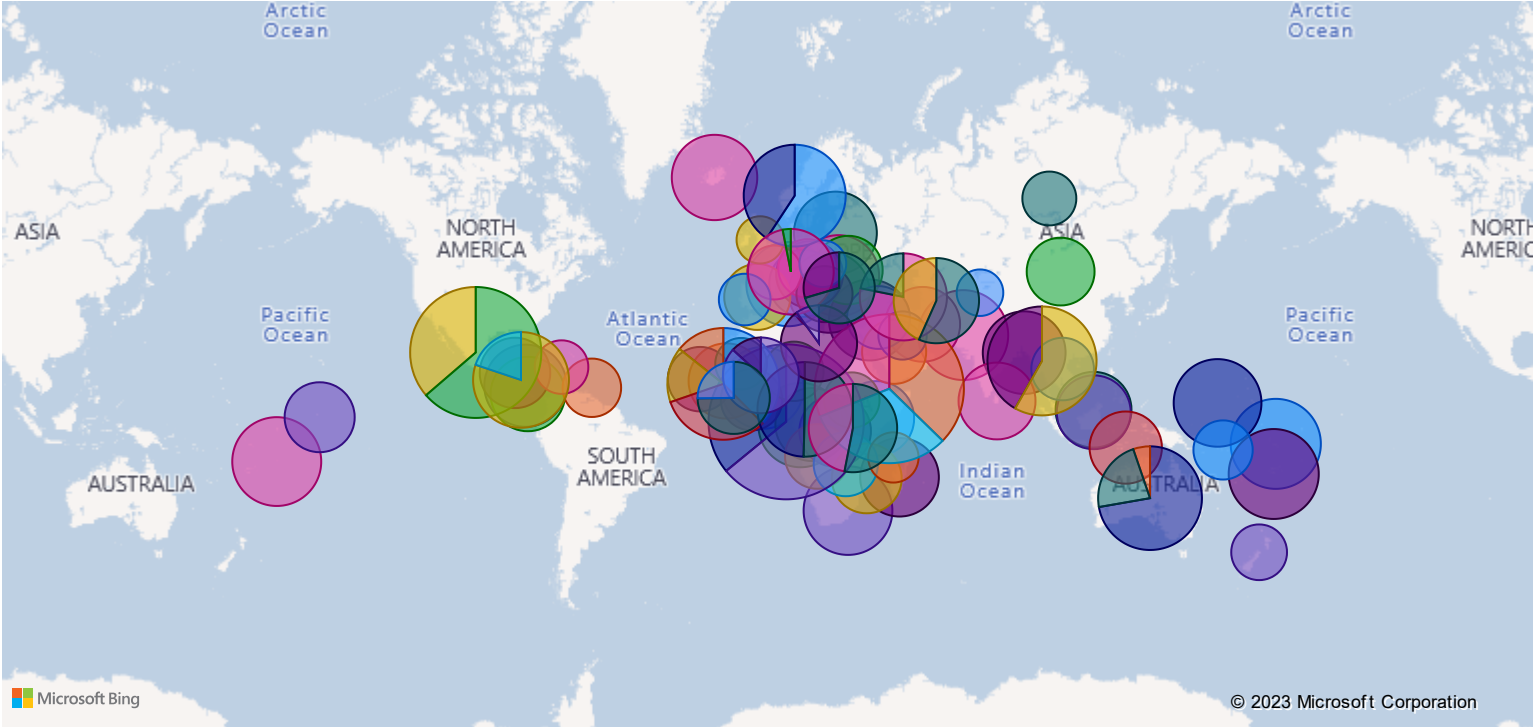
Top 5 Item by total Profit



Top 5 Item by total sales



County and Units wise Total item sold, Sales, Profit



Main

Summary

Sales Analysis

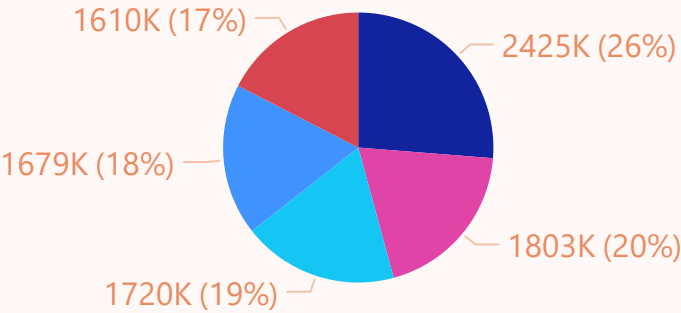
Profit Analysis

Units Sold

Items

- Djibouti
- Myanmar
- Pakistan
- Samoa
- Honduras

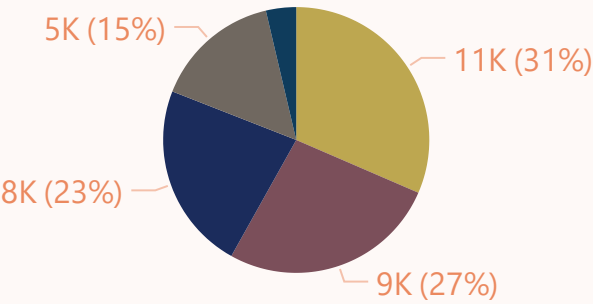
Top 5 most profitable country



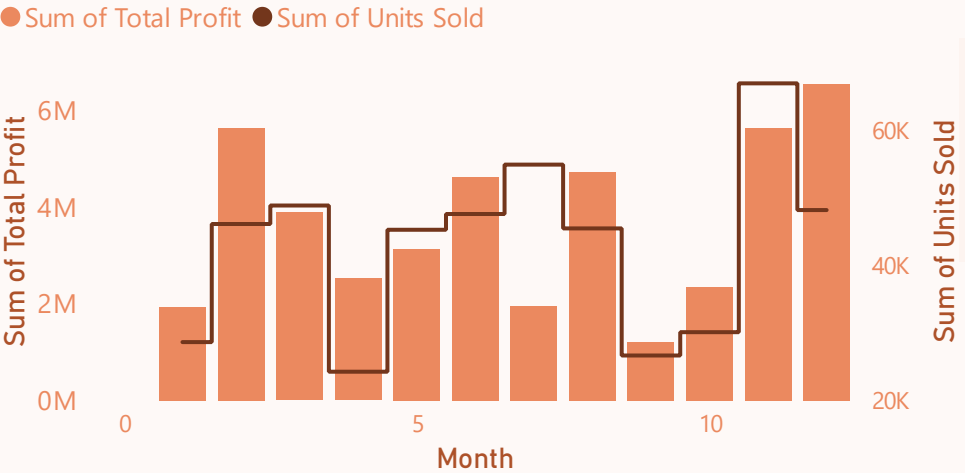
Items

- Slovakia
- Syria
- Kyrgyzstan
- New Zealand
- Kuwait

Top 5 least profitable country



Sum of Total Profit and Sum of Units Sold by Month



44.17M

Sum of Total Profit

Most profitable Item

Cosmetics

Least profitable Item

Fruits

Most Profitable Country

Djibouti

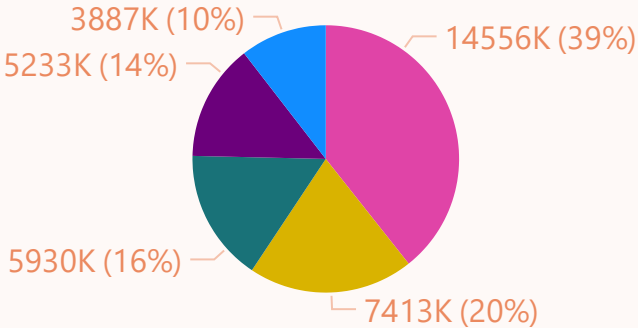
Least Profitable Country

Kuwait

Top 5 most profitable items

Items

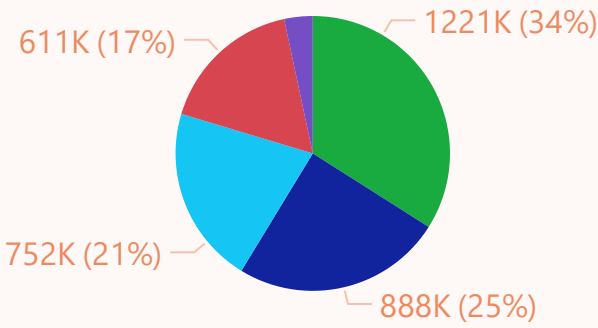
- Cosmetics
- Household
- Office Supplies
- Clothes
- Baby Food



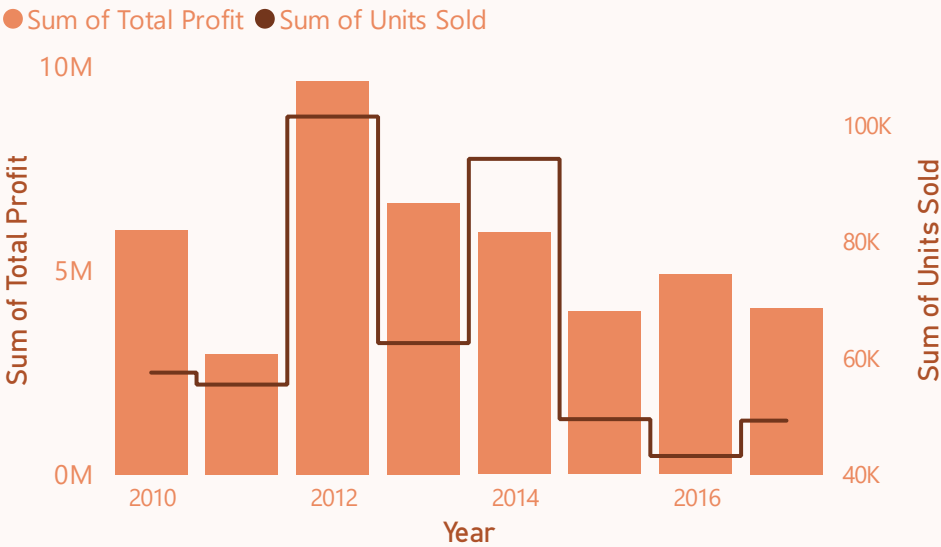
Top 5 least profitable items

Items

- Personal Care
- Beverages
- Snacks
- Meat
- Fruits



Sum of Total Profit and Sum of Units Sold by Year



Main

Summary

Sales Analysis

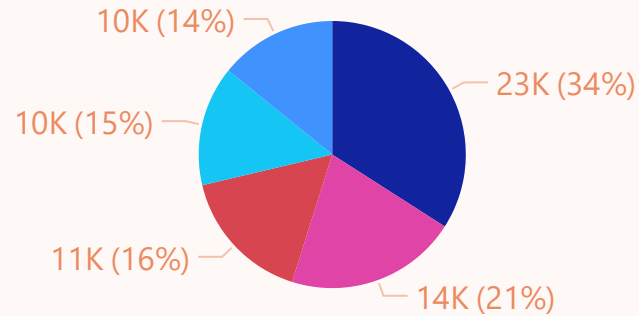
Profit Analysis

Units Sold

Top 5 most units sold country

Items

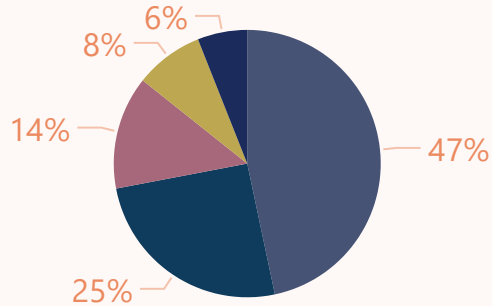
- Djibouti
- Myanmar
- Honduras
- Pakistan
- Samoa



Top 5 least units sold country

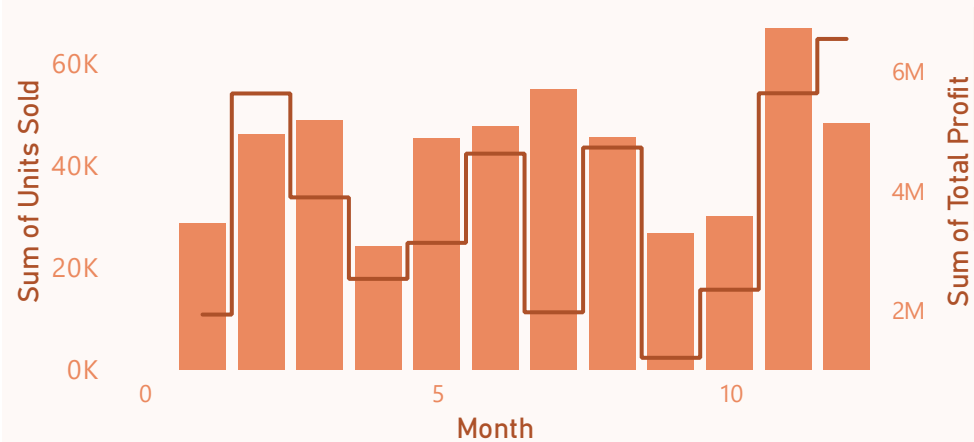
Items

- Comoros
- Kuwait
- United Kingd...
- Slovakia
- Kyrgyzstan



Sum of Units Sold and Sum of Total Profit by Month

Sum of Units Sold Sum of Total Profit



513K

Sum of Units Sold

Most sold Item

Cosmetics

Least least Item

Meat

Maximum units sold Country

Sao Tome ...

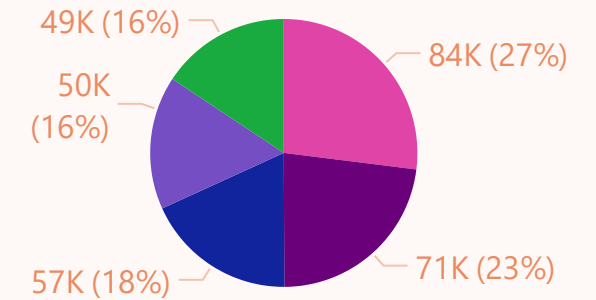
Least units sold Country

Kyrgyzstan

Top 5 most sold items

Items

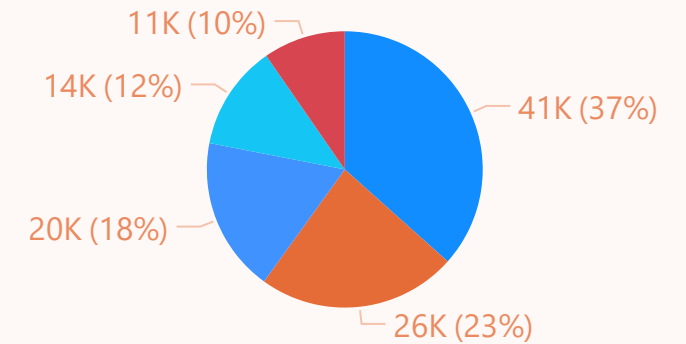
- Cosmetics
- Clothes
- Beverages
- Fruits
- Personal Care



Top 5 least Sold items

Items

- Baby Food
- Cereal
- Vegetables
- Snacks
- Meat



Sum of Units Sold and Sum of Total Profit by Year

Sum of Units Sold Sum of Total Profit

