



Overall



Vehicle Type



Revenue



Cancellation



Ratings

DATE

01-07-2025

31-07-2025

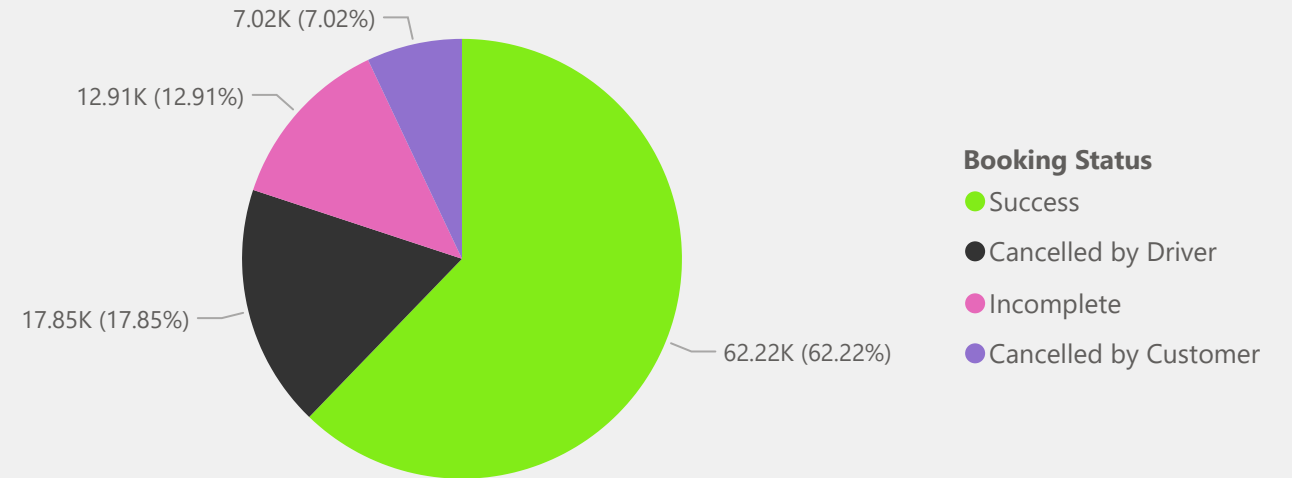
Total Bookings

100000

Total Booking Value

29.45M

Booking Status Breakdown



Ride Volume Over Time





Overall



Vehicle Type



Revenue



Cancellation



Ratings

01-07-2025



31-07-2025



Vehicle Type	Total Booking Value	Success Booking Value	Avg. Distance Travelled	Total Distance Travelled
 Prime Sedan	4.21M	4.21M	15.48	138K
 Prime SUV	4.18M	4.18M	15.39	137K
 Prime Plus	4.15M	4.15M	15.62	138K
 Mini	4.22M	4.22M	15.50	138K
 Auto	4.24M	4.24M	15.50	137K
 Bike	4.23M	4.23M	15.56	138K
 E-Bike	4.23M	4.23M	15.55	138K



Overall



Vehicle Type



Revenue

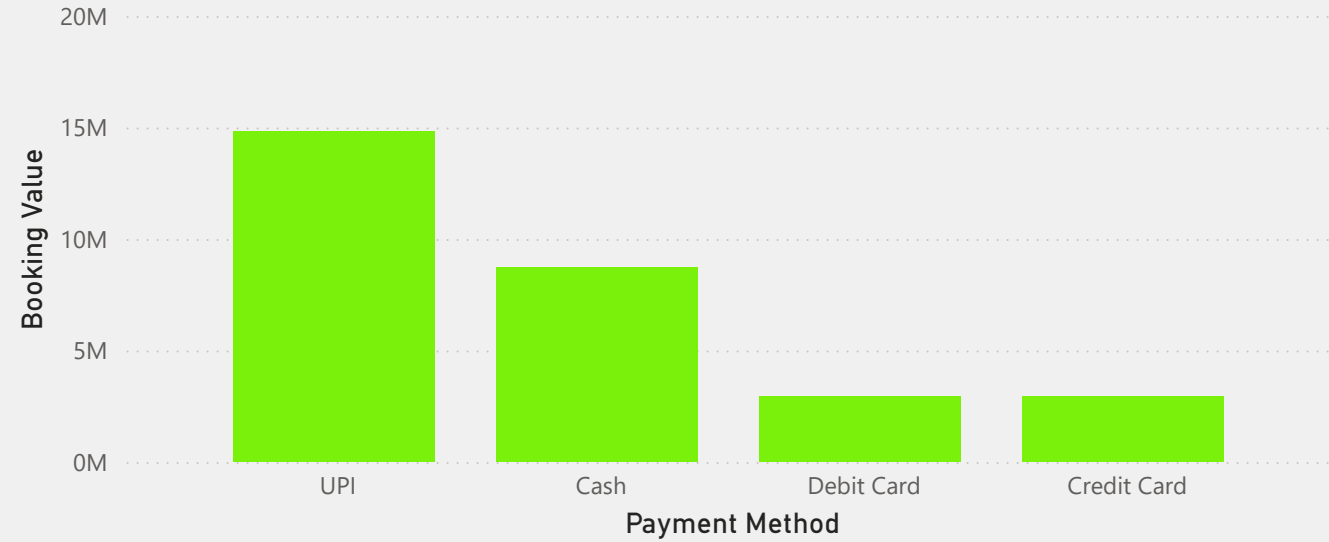


Cancellation



Ratings

Revenue by Payment Method



DATE

01-07-2025



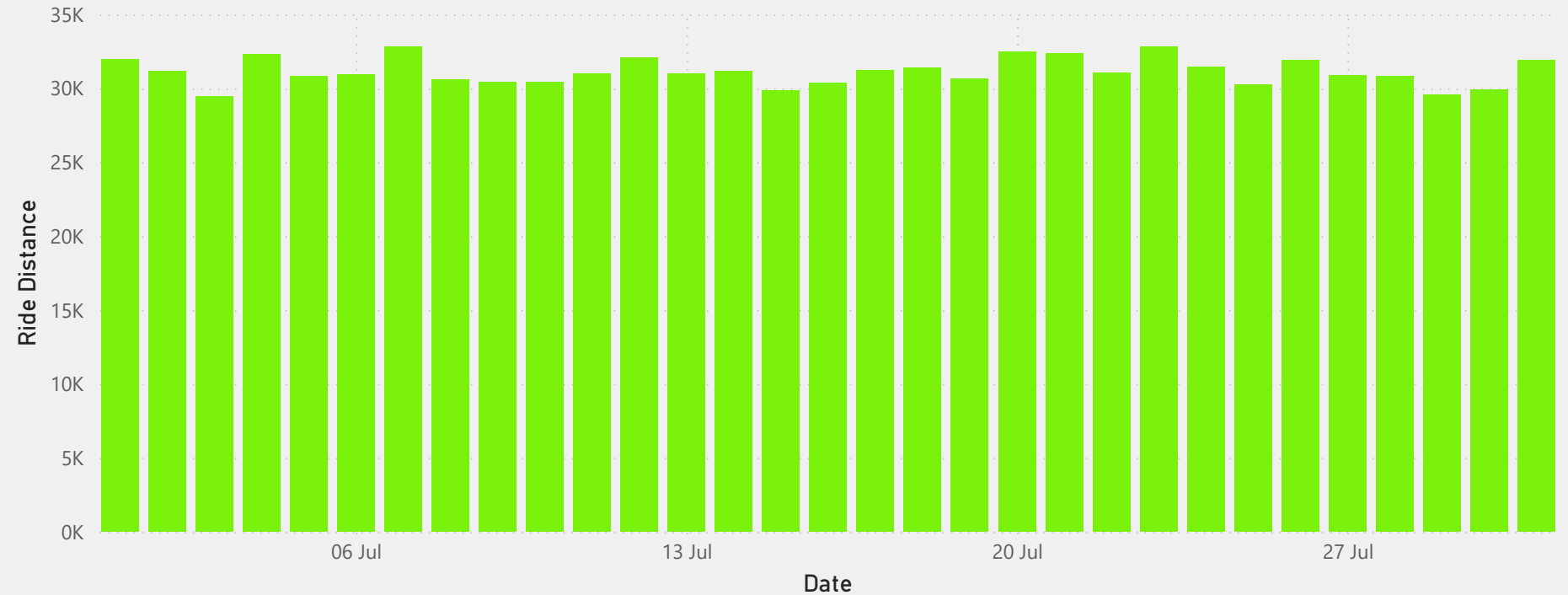
31-07-2025



Top 5 Customers

Customer ID	Sum of Booking Value
144569	3,982.30
693877	2,673.59
817221	2,867.33
818188	2,733.47
840012	2,675.69
Total	14,932.38

Revenue by Payment Method





Overall



Vehicle Type



Revenue



Cancellation



Ratings

DATE

01-07-2025



31-07-2025



Total Bookings

100000

Successful Bookings

62223

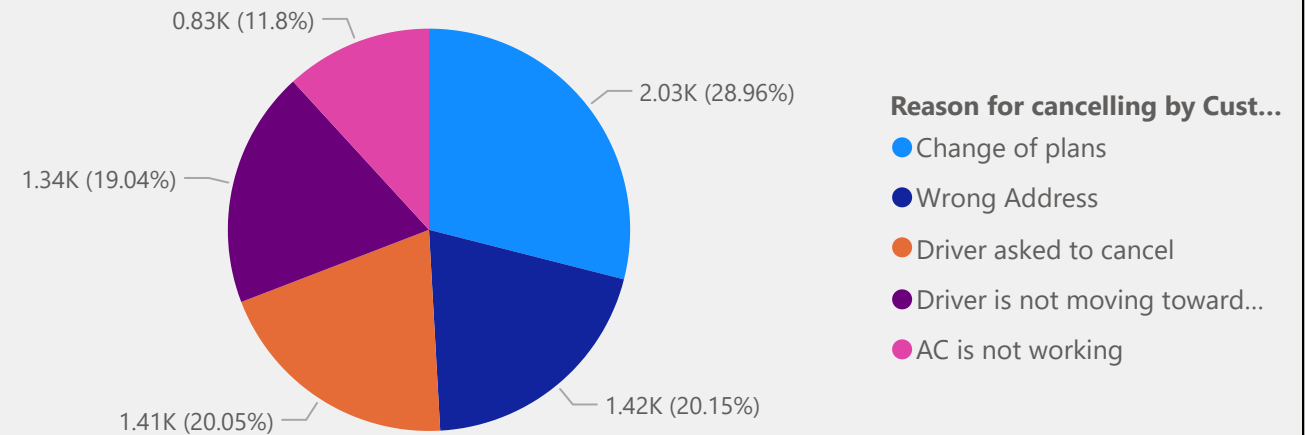
Cancelled Bookings

24870

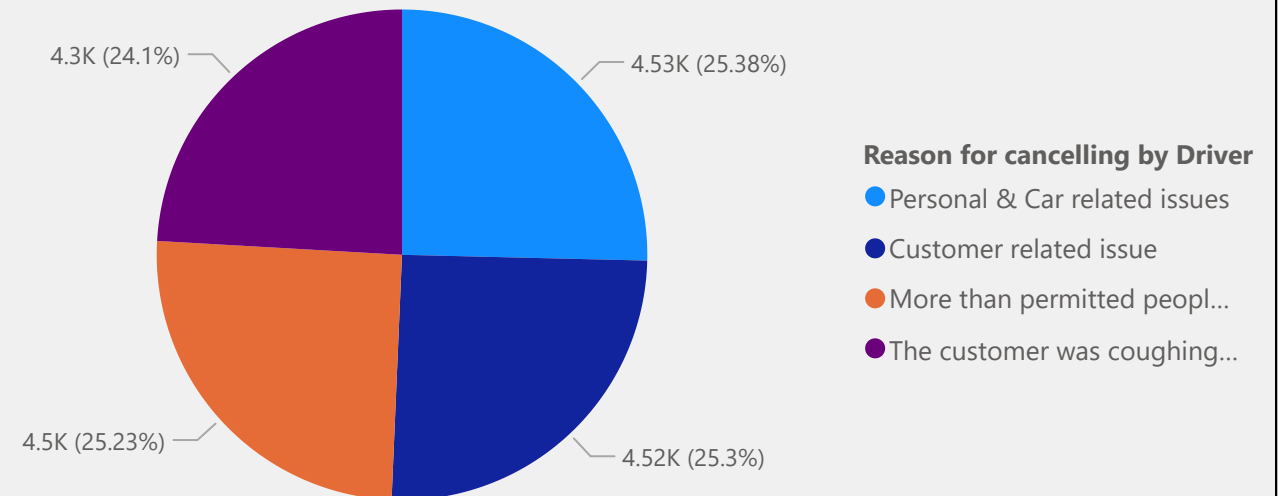
Cancelled % Rate

24.87

Cancelled Rides by Customers



Cancelled Rides by Drivers





Overall



Vehicle Type



Revenue



Cancellation



Ratings

DATE

01-07-2025



31-07-2025



Driver Ratings

Prime Sedan	Prime SUV	Prime Plus	Mini	Auto	Bike	E-Bike
4.01	3.99	3.99	4.00	3.98	4.00	4.01

Customer Ratings

Prime Sedan	Prime SUV	Prime Plus	Mini	Auto	Bike	E-Bike
4.00	4.00	4.00	4.00	4.00	4.01	4.01