

Credit card transaction report

7.84M

Sum of Interest_Earned

55.32M

Sum of Revenue

Card_Category	Sum of Revenue	Sum of total_trans_amt	Sum of interest_earned
Blue	4,61,39,397.74	36957875	64,95,887.74
Silver	55,86,332.28	4586746	8,12,081.28
Gold	24,54,072.16	2024078	3,73,784.16
Platinum	11,35,608.05	953314	1,61,629.05
Total	5,53,15,410.23	44522013	78,43,382.23

45M

Sum of total trans amt

656K

Sum of Total Trans Vol

Average of client_num by qtr

Q4	Q3	Q2	Q1
796.68M	734.04M	715.38M	710.63M

week_start_date

All

Average of client_num by gender

F	M
739.07M	738.93M

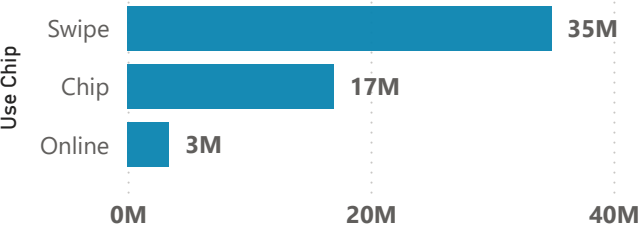
Average of client_num by Card_Category

Silver	Blue	Gold	Platinum
740.41M	738.99M	738.42M	729.88M

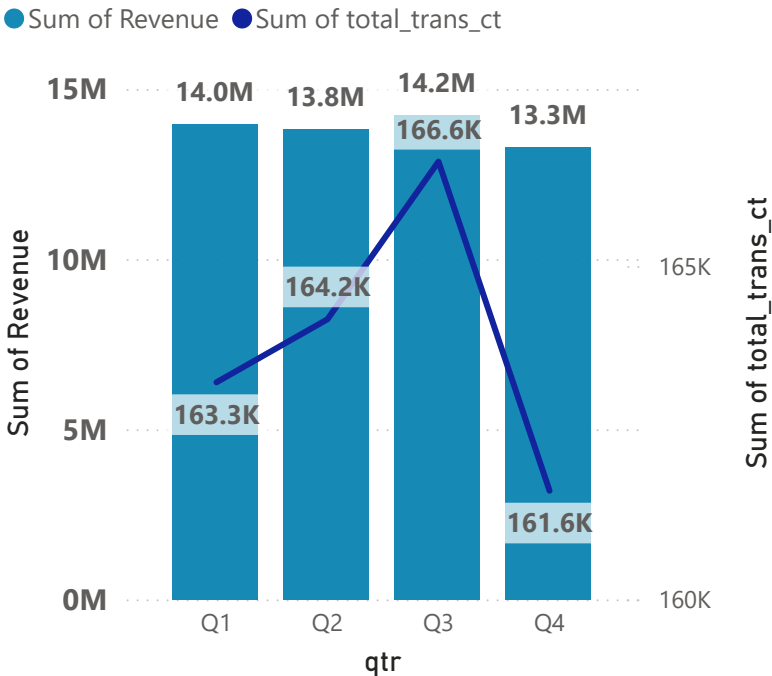
Average of client_num by IncomeGroup

Med	Low	High
739.67M	739.10M	738.20M

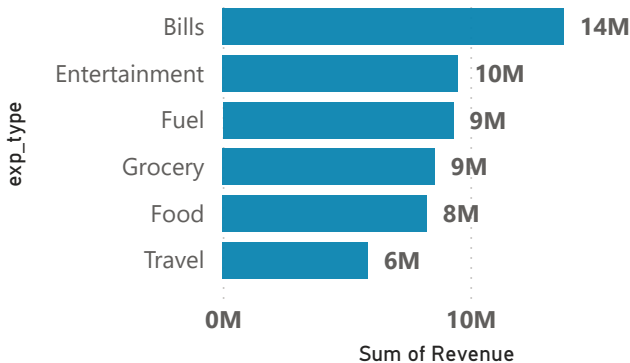
Sum of Revenue by Use Chip



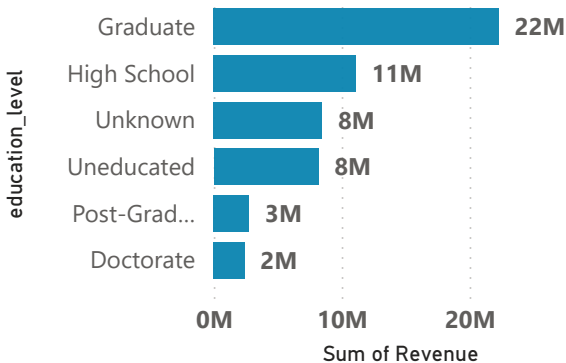
Sum of Revenue and Sum of total_trans_ct by qtr



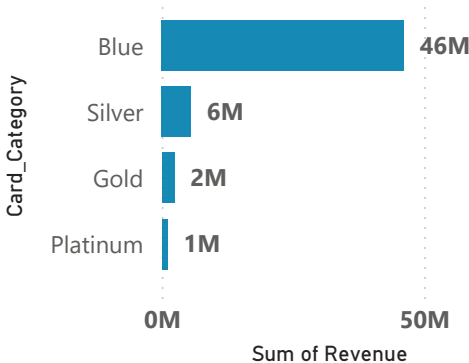
Sum of Revenue by exp_type



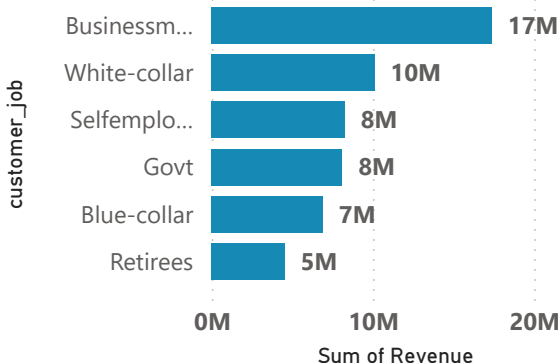
Sum of Revenue by education_level



Sum of Revenue by Card_Category



Sum of Revenue by customer_job



CREDIT CARD CUSTOMER REPORT

Average of client_num by qtr

Q4	Q3	Q2	Q1
796.68M	734.04M	715.38M	710.63M

week_start_date

All

7.84M

Sum of Interest Earned

3.19

Average of cust satisfa...

55.32M

Sum of Revenue

576M

Sum of income

Average of client_num by Card_Category

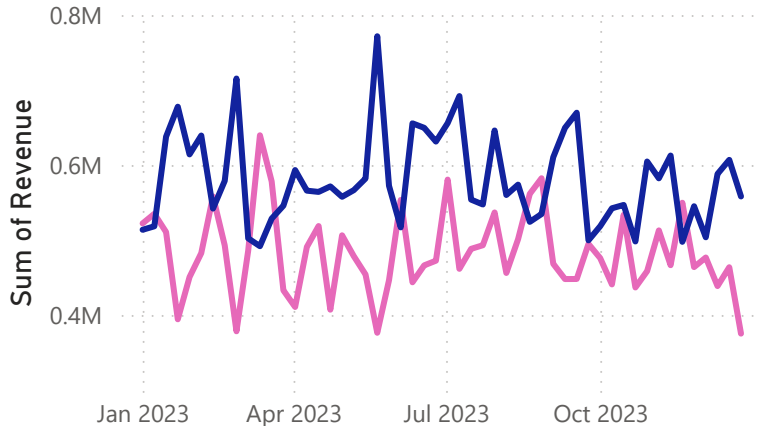
Silver	Blue	Gold	Platinum
740.41M	738.99M	738.42M	729.88M

Average of client_num by Use Chip

Swipe	Online	Chip
739.89M	737.14M	736.88M

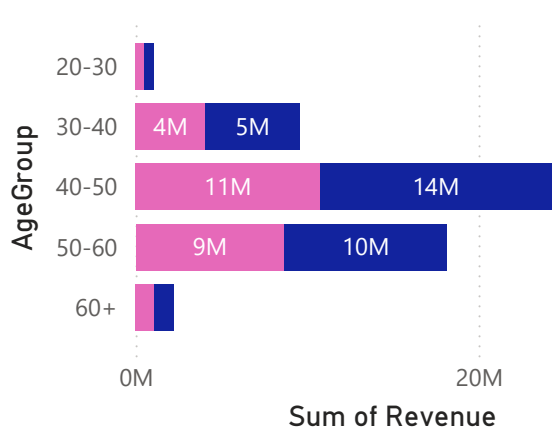
Sum of Revenue by Year, Month, Day and gender

gender F M



Sum of Revenue by AgeGroup and gender

gender F M



Sum of Revenue by gender

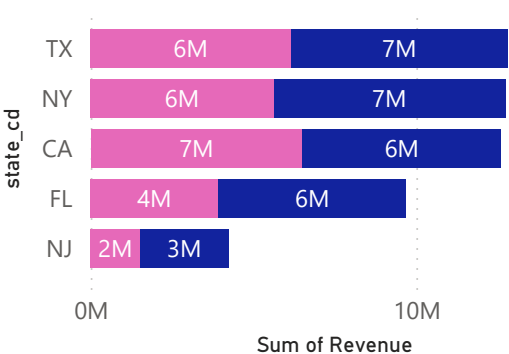


customer_job Sum of Revenue Sum of income Sum of Interest_Earned

customer_job	Sum of Revenue	Sum of income	Sum of Interest_Earned
Businessman	1,73,87,832.31	186959919	25,39,390.31
White-collar	1,01,14,655.93	103930055	14,41,073.93
Selfemployed	82,61,757.81	75313288	11,19,741.81
Govt	81,11,701.37	88773989	11,60,016.37
Blue-collar	69,04,278.57	72262158	9,52,800.57
Retirees	45,35,184.24	48675030	6,30,359.24
Total	5,53,15,410.23	575914439	78,43,382.23

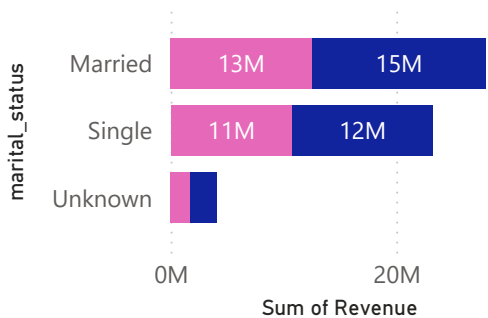
Sum of Revenue by state_cd and gender

gender F M



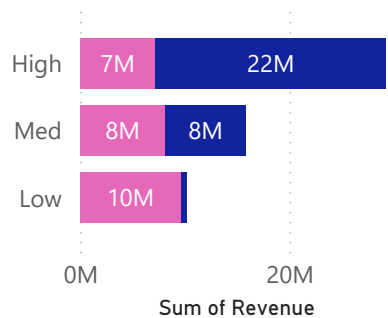
Sum of Revenue by marital_status and gender

gender F M



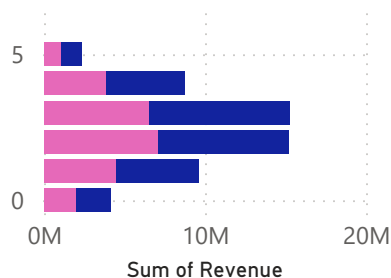
Sum of Revenue by IncomeGroup and gender

gen... F M



Sum of Revenue by dependent_count and gender

gen... F M



Sum of Revenue by education_level and gender

gender F M

