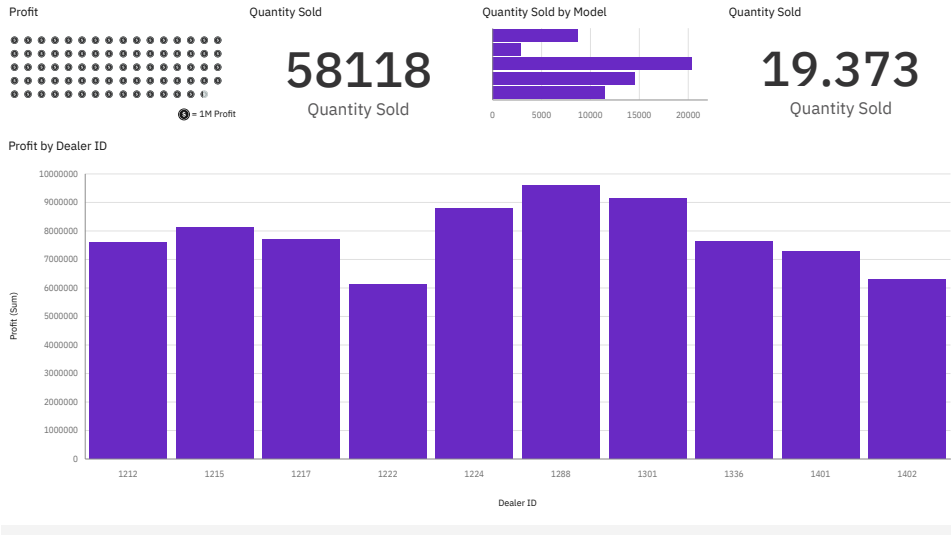
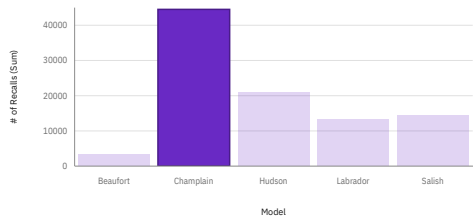


Sales

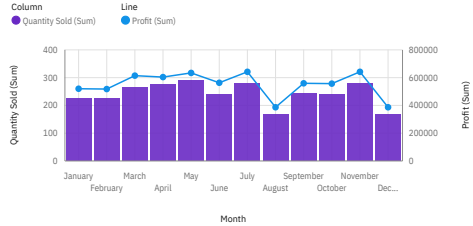


Service

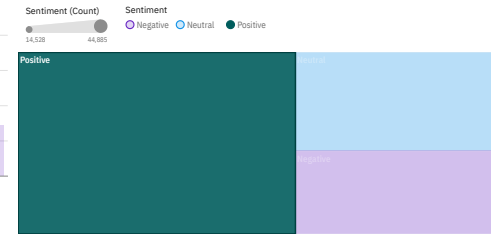
# of Recalls by Model



Profit and Quantity Sold by Month

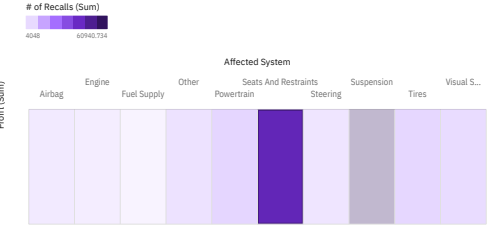


1 Sentiment for Sentiment hierarchy



2

3 Affected System, # of Recalls



4

**Filter(s) applied to the visualization(s):**

**Widget 1**

Affected System Includes: Seats And Restraints  
Model Includes: Champlain

**Widget 2**

Sentiment Includes: Neutral, Positive, Negative  
Sentiment Includes: Positive

**Widget 3**

Model Includes: Champlain

**Widget 4**

Affected System Includes: Seats And Restraints  
Model Includes: Champlain