

PDF Document

1. Azure DevOps URL : https://dev.azure.com/ST10088758/ST10088758_POE

2.

ID	Title	Assigned To	State	Area Path	Tags	Comments	Activity Date
40	start planning part 2	Unassigned	To Do	ST10088758_POE			2023/09/13 16:47:29
39	Begin Looking at the Part 2 requirements	Unassigned	To Do	ST10088758_POE			2023/09/13 16:47:25
38	Part 2	Unassigned	To Do	ST10088758_POE			2023/09/13 16:47:11
21	Submission	Unassigned	To Do	ST10088758_POE			2023/09/13 16:47:05
1	Create The database	Ross Hartigan	Doing	ST10088758_POE			2023/09/13 16:47:04
30	PDF/Word Document	Unassigned	Doing	ST10088758_POE			2023/09/13 16:47:03
37	A zip file of all source code	Unassigned	To Do	ST10088758_POE			2023/09/13 16:46:30
36	Screen recording demonstrating web app - YT	Unassigned	To Do	ST10088758_POE			2023/09/13 16:46:21
35	URL to deployed web app and login credentials	Unassigned	To Do	ST10088758_POE			2023/09/13 16:45:54
34	screenshots of azure portal configurations	Unassigned	To Do	ST10088758_POE			2023/09/13 16:45:35
33	Screenshots of webpages	Unassigned	To Do	ST10088758_POE			2023/09/13 16:45:19
32	Add Screenshots	Unassigned	To Do	ST10088758_POE			2023/09/13 16:45:03
31	Add URL	Unassigned	To Do	ST10088758_POE			2023/09/13 16:44:59
27	test website functionality	Unassigned	To Do	ST10088758_POE			2023/09/13 16:43:49
26	Submit to Git	Unassigned	To Do	ST10088758_POE			2023/09/13 16:43:38
25	submit to VC Learn	Unassigned	To Do	ST10088758_POE			2023/09/13 16:43:29

ST10088758_POE Team

Board Analytics View as Backlog

To Do

New item

21 Submission

State To Do

2/8

+ Add Task

Invite Lecturer To project

Check that all the POE requirements are done and working correctly

Check the rubric for any additional info

submit to VC Learn

Submit to Git

test website functionality

Screen recording demonstrating web app - YT

A zip file of all source code

38 Part 2

State To Do

0/2

+ Add Task

Begin Looking at the Part 2 requirements

start planning part 2

Doing 2/5

30 PDF/Word Document

State Doing

0/5

+ Add Task

Add URL

Add Screenshots

Screenshots of webpages

screenshots of azure portal configurations

URL to deployed web app and login credentials

1 Create The database

RH Ross Hartigan

State Doing

3/3

+ Add Task

Create The Database

link the database to the web core app

populate the database with some input

Done

5 Develop Website Prototype

RH Ross Hartigan

State Done

11/11

+ Add Task

Connect The database to the VS Project

Create A register page to register a user

create a login page to login

link the login and register pages so that they communicate with the database

check the users credentials when they log in

when the user has logged in take them to the home page

use css to make the prototype look just slightly better

Populate the list boxes with all donations

⌵ Collapse all

📁

30 PDF/Word Document

👤

Unassigned

State

●

Doing

To Do

✓ 31 Add URL

👤 Unassigned

State

● To Do

✓ 32 Add Screenshots

👤 Unassigned

State

● To Do

✓ 33 Screenshots of webpages

👤 Unassigned

State

● To Do

✓ 34 screenshots of azure portal configurations

👤 Unassigned

State

● To Do

✓ 35 URL to deployed web app and login credentials

👤 Unassigned

State

● To Do

+

✓ 39 Begin Looking at the Part 2 requirements

👤 Unassigned

State

● To Do

✓ 40 start planning part 2

👤 Unassigned

State

● To Do

+

📁

38 Part 2

👤

Unassigned

State

●

To Do

Backlog Analytics | + New Work Item ↻ View as Board 🔧 Column Options ...

<div><div>+</div><div>☰</div></div>	Order	ID	Title	Assigned To	State	Tags
<div>+</div>	1	30	> 📁 PDF/Word Document	...	● Doing	
	2	21	> 📁 Submission		● To Do	
	3	1	> 📁 Create The database	Ross Hartigan	● Doing	
	4	38	> 📁 Part 2		● To Do	

3.

Log In

Username :

Rossh

Password :

••••••••

Login

Register

Register

Username :

Rossh

Password :

••••••••

Name :

Surname :

E-Mail :

Register

Login

Home Page

Monetary Donations :

Goods Donations :

Disasters :

Donations Page

Add Category

Add Category:

Add Category

Monetary Donation

Donation Date:

Donation Amount:

Donar Name:

Leave blank for anonymous donation

Donate Money

Goods Donation

Donation Date:

Number Of Items:

Category:

Category:

Clothing

Donor Name:

Leave blank for anonymous donation

Donate Goods

Disaster

Start Date:

End Date :






Disaster Description:

Disaster Location:

Disaster Aid :

Add Disaster

4.

Name	Type	Last Viewed
 st10088758-database (st10088758-server/st10088758-database)	SQL database	54 minutes ago
 st10088758-server	SQL server	7 hours ago
 DisasterApp-ST10088758	App Service	a day ago
 DisasterApp-ST10088758-Plan	App Service plan	a day ago
 rg-AzureDemoUbuntu	Resource group	2 days ago

[See all](#)

Click here to access Application Insights for monitoring and profiling for your app.

Essentials

Resource group (move) : rg-AzureDemoUbuntu

Status : Running

Location (move) : South Africa North

Subscription (move) : Azure subscription 1

Subscription ID : 3324cad8-3756-47fa-989f-062b6fa0a629

Tags (edit) :

Default domain : disasterapp-st10088758.azurewebsites.net

App Service Plan : DisasterApp-ST10088758-Plan

Operating System : Windows

Health Check : Not Configured

Properties

Monitoring

Logs

Capabilities

Notifications

Recommendations

Web app

NameDisasterApp-ST10088758

Publishing modelCode

Runtime StackDotnetcore

Domains

Default domaindisasterapp-st10088758.azurewebsites.net

Custom domainAdd custom domain

Hosting

Plan TypeApp Service plan

NameDisasterApp-ST10088758-Plan

Operating SystemWindows

Instance Count0

Deployment Center

Deployment logsView logs

Last deployment

Deployment providerNone

Application Insights

NameEnable Application Insights

Networking

Virtual IP address102.133.218.32

Outbound IP addresses102.133.142.79,102.133.142.208,102.13... Show More

Additional Outbound IP addresses102.133.142.79,102.133.142.208,102.13... Show More

Virtual network integrationNot supported

5.

Website URL: disasterapp-st10088758.azurewebsites.net

Log In Credentials: Azure Portal –

Username: st10088758-admin

Password: Rossmh27!

App -

username: Admin

Password: password

YT Link - https://youtu.be/LHUgaRoS6sk