





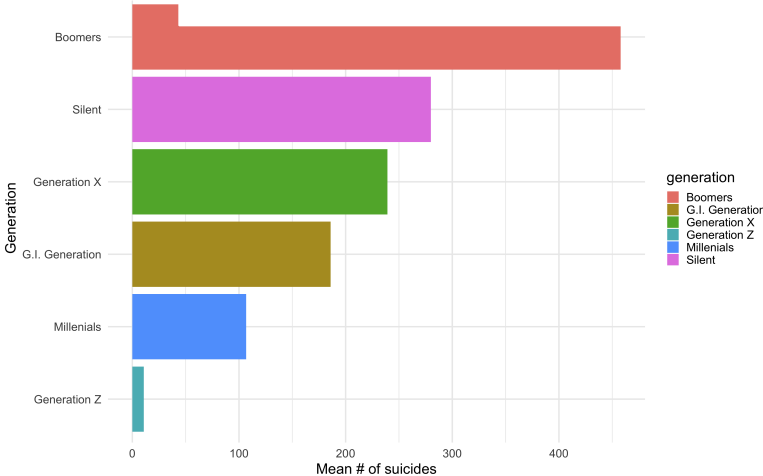
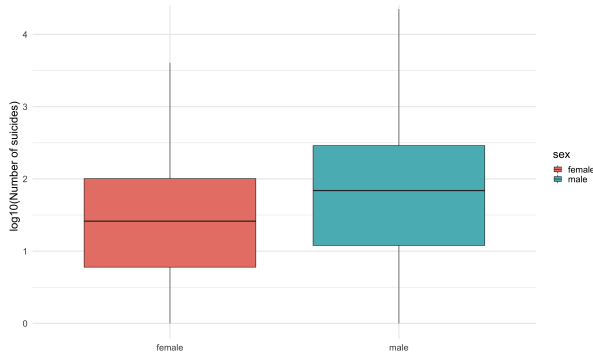
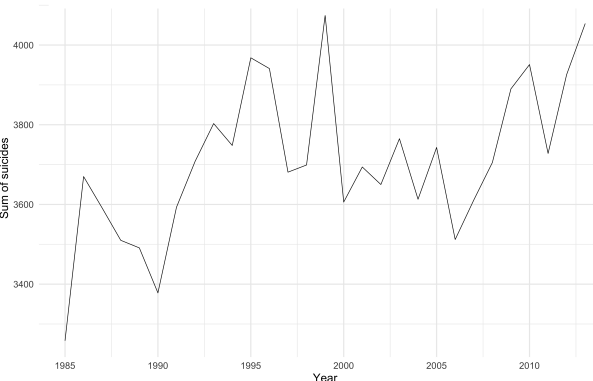


# Do socioeconomic factors play a role in worldwide suicide rates?

DESCRIPTION		USAGE																																																	
VARIABLES		EXPLORATORY DATA ANALYSIS	LINEAR REGRESSION																																																
<div><div></div><div>Drop- down menu</div></div> <div><div></div><div>Drop- down menu</div></div> <div><div></div><div>Drop- down menu</div></div> <div><div></div><div>Drop- down menu</div></div> <div><div></div><div>Drop- down menu</div></div> <div><div></div><div>Drop- down menu</div></div>		<div><table><caption>Mean # of suicides by generation</caption><tr><th>Generation</th><th>Mean # of suicides</th></tr><tr><td>Boomers</td><td>~450</td></tr><tr><td>Silent</td><td>~280</td></tr><tr><td>Generation X</td><td>~240</td></tr><tr><td>G.I. Generation</td><td>~180</td></tr><tr><td>Millennials</td><td>~110</td></tr><tr><td>Generation Z</td><td>~10</td></tr></table></div>	Generation	Mean # of suicides	Boomers	~450	Silent	~280	Generation X	~240	G.I. Generation	~180	Millennials	~110	Generation Z	~10	<div><table><caption>log10(Number of suicides) by sex</caption><tr><th>sex</th><th>Median</th><th>Q1</th><th>Q3</th><th>Min</th><th>Max</th></tr><tr><td>female</td><td>~1.5</td><td>~0.8</td><td>~2.0</td><td>~0.5</td><td>~3.5</td></tr><tr><td>male</td><td>~1.8</td><td>~1.0</td><td>~2.5</td><td>~0.5</td><td>~4.0</td></tr></table></div> <div><table><caption>Sum of suicides over time</caption><tr><th>Year</th><th>Sum of suicides</th></tr><tr><td>1985</td><td>~3200</td></tr><tr><td>1990</td><td>~3400</td></tr><tr><td>1995</td><td>~3900</td></tr><tr><td>2000</td><td>~3600</td></tr><tr><td>2005</td><td>~3700</td></tr><tr><td>2010</td><td>~3900</td></tr><tr><td>2015</td><td>~4100</td></tr></table></div>	sex	Median	Q1	Q3	Min	Max	female	~1.5	~0.8	~2.0	~0.5	~3.5	male	~1.8	~1.0	~2.5	~0.5	~4.0	Year	Sum of suicides	1985	~3200	1990	~3400	1995	~3900	2000	~3600	2005	~3700	2010	~3900	2015	~4100
Generation	Mean # of suicides																																																		
Boomers	~450																																																		
Silent	~280																																																		
Generation X	~240																																																		
G.I. Generation	~180																																																		
Millennials	~110																																																		
Generation Z	~10																																																		
sex	Median	Q1	Q3	Min	Max																																														
female	~1.5	~0.8	~2.0	~0.5	~3.5																																														
male	~1.8	~1.0	~2.5	~0.5	~4.0																																														
Year	Sum of suicides																																																		
1985	~3200																																																		
1990	~3400																																																		
1995	~3900																																																		
2000	~3600																																																		
2005	~3700																																																		
2010	~3900																																																		
2015	~4100																																																		