

## Notes

### Purpose

This guide contains an inventory of UI components, design patterns, and brand assets that BECU will utilize in any digital space. This guide works in tandem with the BECU Brand Guide.

### Table of Contents

This document uses an atomic design system. Grayed out elements are in progress and will be released soon.

#### Foundations

- 01. Grid
- 02. Layout
- 03. Color
- 04. Logo
- 05. Type

#### Atoms

- 06. Links
- 07. Buttons
- 08. Form Elements
- 09. Icons
- 10. Cards

#### Molecules

- 11. Search
- 12. Navigation
- 13. Simple Card
- 14. Text Combinations
- 15. Paragraphs
- 16. Tables
- 17. Messaging UI
- 18. Lists
- 19. Pagination

#### Organisms

- 20. Header
- 21. Footer
- 22. Complex Cards
- 23. Carousel
- 24. Card Grid
- 25. Calculators
- 26. Accordions
- 27. Content Info

#### Templates / Pages

- 28. Home Page
- 29. Product Page
- 30. Detail Page
- 31. Basic Page
- 32. Landing Page

### Questions?

Dan Baxter  
[dan.baxter@becu.org](mailto:dan.baxter@becu.org)  
206-436-1203

Karla Holman  
[karla.holman@becu.org](mailto:karla.holman@becu.org)  
206-702-9454

# 03. Color

Foundations / Color

## CTA Colors

Use CTA colors for buttons, links & other interactive elements.

## Background & Font Colors

Use background & font colors to separate content.

## UI Colors

Use UI colors for alerts, feedback and information.

## Light Theme

Use light theme background colors to ensure UI elements meet accessibility standards.

Buttons

Links

White

**White**  
#D12A2E  
rgb(210,42,46)

White

**Harbor**  
#007C89  
rgb(0,124,137)

White Storm

**Stone**  
#4D5F69  
rgb(77,95,105)

White Storm

**Obsidian**  
#192838  
rgb(25,40,56)

Obsidian Stone  
Ocean

**Snow**  
#FFFFFF  
rgb(255,255,255)

White

**Ocean**  
#006979  
rgb(0,105,121)

Backgrounds

Text

Obsidian Stone

**Storm**  
#D5D7D9  
rgb(213,215,217)

Obsidian Stone  
Ocean

**Rain**  
#EAEBEC  
rgb(234,235,236)

Obsidian Stone  
Ocean

**Cloud**  
#F4F5F5  
rgb(244,245,245)

Obsidian Stone  
Ocean

**Snow**  
#FFFFFF  
rgb(255,255,255)

White Storm

**Obsidian**  
#192838  
rgb(25,40,56)

White Storm

**Stone**  
#4D5F69  
rgb(77,95,105)

Error Red

**Error Red**  
#AB111A  
rgb(171,17,26)

Obsidian Stone  
Error Red  
Ocean

**20%**  
#F5D9DB  
rgb(245,217,219)

Warning Amber

**Warning Amber**  
#FFA300  
rgb(255,163,0)

Obsidian Stone  
Ocean

**20%**  
#FFECCC  
rgb(255,236,204)

Success Green

**Success Green**  
#33C677  
rgb(51,198,119)

Obsidian Stone  
Ocean

**20%**  
#E0F7EB  
rgb(224,247,235)

Action Blue

**Action Blue**  
#4470D6  
rgb(68,112,214)

Obsidian Stone

**20%**  
#D7E4F4  
rgb(215,228,244)

Header

Body

Links

Light Theme

**Backgrounds**  
Card Header Backgrounds: Rain  
Background Fill: Snow, Cloud  
Stroke: Storm

**UI Elements**  
Text Headers: Obsidian  
Text (Body): Stone, Obsidian  
Buttons: BECU Red, Harbor & Stone  
Links - Ocean

Header

Body

Links

Light Theme

**Backgrounds**  
Background Areas - Obsidian, Stone

**UI Elements**  
Text Headers - Snow  
Text (Body) - Storm  
Buttons - BECU Red, Snow Outline  
Links - Snow

**Contrast Color**  
All listed contrast colors pass with a minimum 4.5:1 ratio.

Contrast Color 1

Contrast Color 2

Color Name  
#HEX\_VALUE  
rgb(RGB\_VALUE)

**Color Swatch Key**  
Each color swatch includes the HEX value and RGB value for reference. Contrast colors demonstrate proper text and background combinations. If a combination is not present, it does not meet accessibility standards and cannot be used.


Primary Logo



Example: This logo is 64px high so the clearspace is 32px.

**Minimum clearspace:**  
50% of the logo height in pixels or a “B” space.

Reversed Logo



The reversed logo can be used over solid background colors (BECU Red or Obsidian), or even images if contrast is sufficient behind the entire logo to allow for legibility. Tools such as <https://www.brandwood.com/a11y/> can be used to check.

Black Horizontal Logo



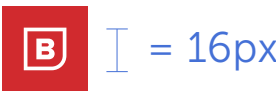
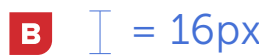
When creating digital documents (ex. PDF), the logo may be in black.

Minimum Logo Size



**Minimum size:** 16 pixel height  
Anything below this size will lose clarity and readability.

Icon



**Icon Minimum Size:** 16x16 pixels.  
Primary icon is recommended for favicon. Reverse icon is recommended for social media and apps. It is important to be consistent in all networks

Key:

MS300, 500 & 700 = Museo Sans 300, 500 &700

px = pixels

lh = line height

rem = root em

Font Definitions

Responsive Sizes

Font Hierarchy

It is important to maintain a strong hierarchy for all communications. Page structure is important for not just aesthetics, but accessibility as well. This ensures clarity and consistency.

Developer Font Stack

Museo Sans 300, Arial Regular, sans-serif  
Museo Sans 500, Arial Regular, sans-serif  
Museo Sans 700, Arial Bold, sans-serif

Text Alignment

Most text is left-aligned but center or right alignment can be used if it makes content easier to understand.

Baseline Grid

All text should align to the baseline grid of 4px when placed on the page.

Label	<div>Desktop (&gt;992px)</div>	<div>Tablet (768px-991px)</div>	<div>Mobile (&lt;767px)</div>
Headline 1 - Obsidian	32px3.2rem44lhMS700	28px2.8rem36lhMS700	24px2.4rem32lhMS700
Headline 2 - Obsidian	28px2.8rem36lhMS700	24px2.4rem32lhMS700	20px2rem28lhMS700
Headline 3 - Obsidian	20px2rem28lhMS700		
Intro Text - Stone	20px2rem28lhMS300		
Body Text - Stone	16px1.6rem20lhMS300		
Small Text - Stone	12px1.2rem16lhMS300		

Headline 1, 2 & 3 Here

Intro Text Here

Bolded Body Copy

Use the Stone color at 700 weight to highlight information in body copy or to call out a paragraph heading.

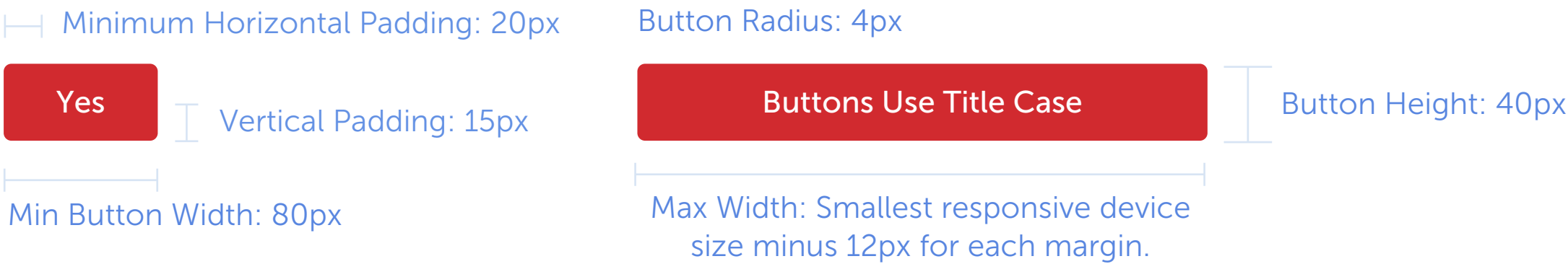
Small Text (legal or sub information) can be included here.

4pxText line height and spacing is calculated based on the grid.

# 07. Buttons

Atoms / Buttons

## Button Specs



**Font Specifications**  
Height: 16px  
Weight: MS 500  
Color: Snow or Obsidian  
Title Casing

## Key Action Button

Use sparingly for main/primary CTAs.

## Primary Button

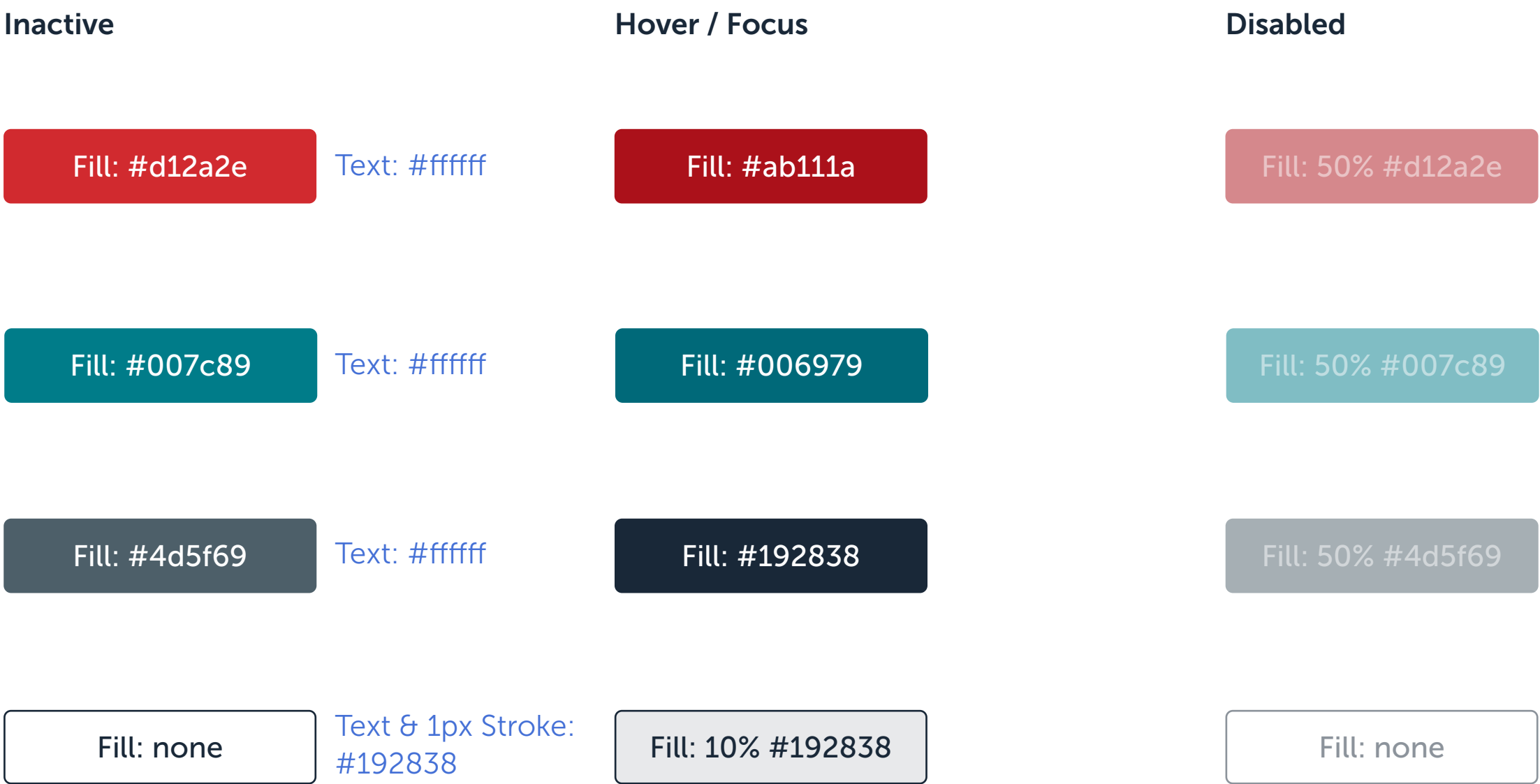
Use for majority of actions.

## Secondary Button

Use rarely for secondary actions.

## Support Button

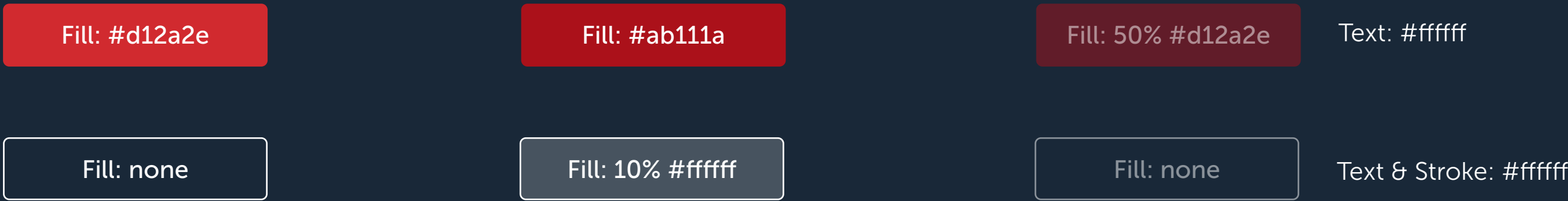
Use when an additional CTA is needed.



**Light Background Buttons**  
Key action, primary, secondary & support buttons are used on light backgrounds. Light backgrounds are Snow, Cloud, Rain, or Storm.

## Dark Key Action Button

## Dark Support Button



**Dark Background Buttons**  
Dark key action & dark support buttons are used on dark backgrounds. Dark backgrounds are Obsidian or Stone.

## Button Pairings

Hierarchy used when multiple links are present.



**Button Pairings**  
Use text hyperlink and the outline button with a key action, primary, or secondary buttons.