

SURVEY OF DATA PROFESSIONALS

630

Survey Takers

29.87

AVG. Age of Sur...

MALE / FEMALE

No ... Male Female

Male

468

Female

162

Country fo Data Professional

United States

Other

India

United Kingdom

Canada

Favorite Programming Languages

Job Roles Data Analyst Data Architect Data Engineer Data Scientist Database Developer Other Student/Looking/None

No. of Survey Takers

400

0

Python

R

SQL

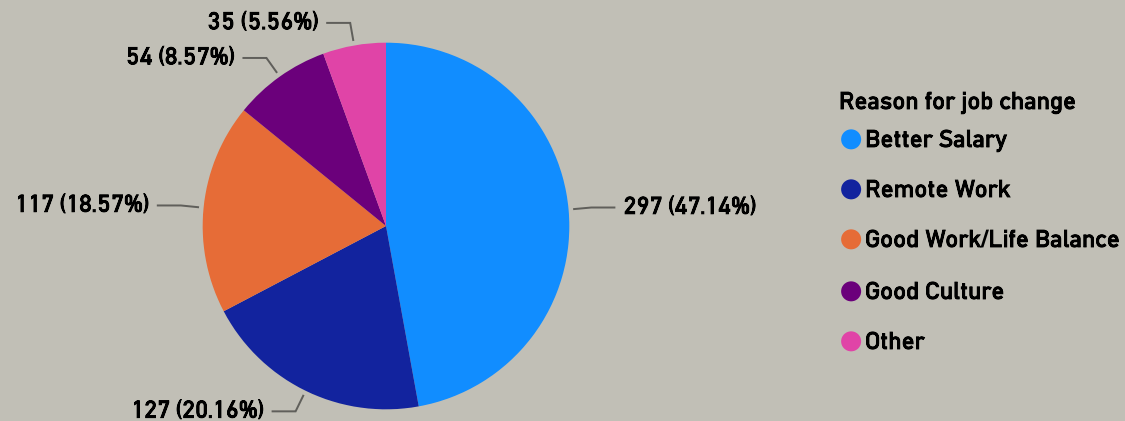
C/C++

JavaScript

Java

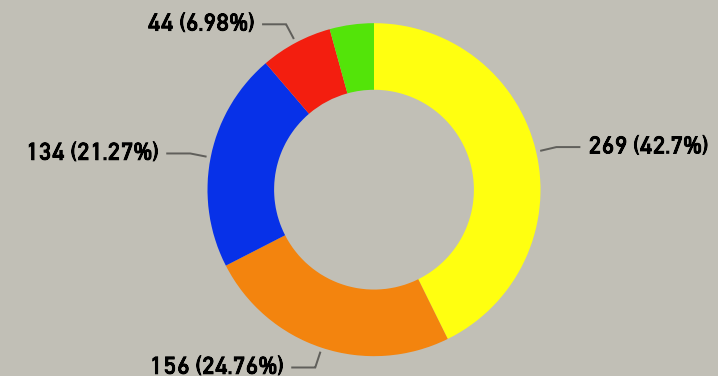
Favorite Programming Language

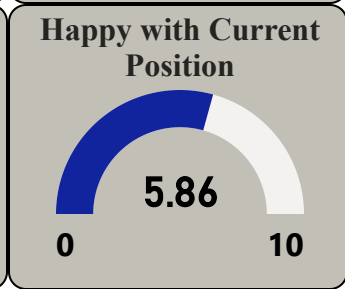
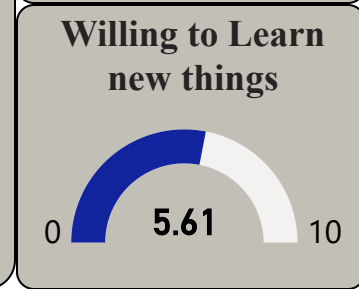
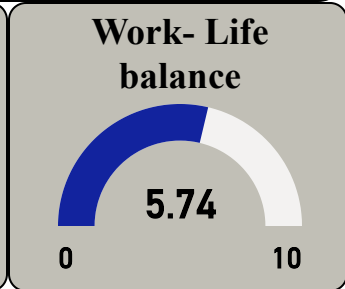
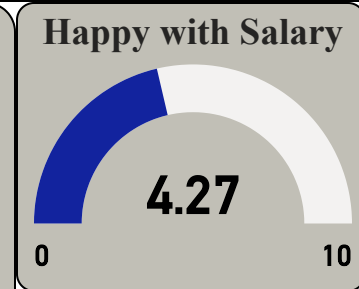
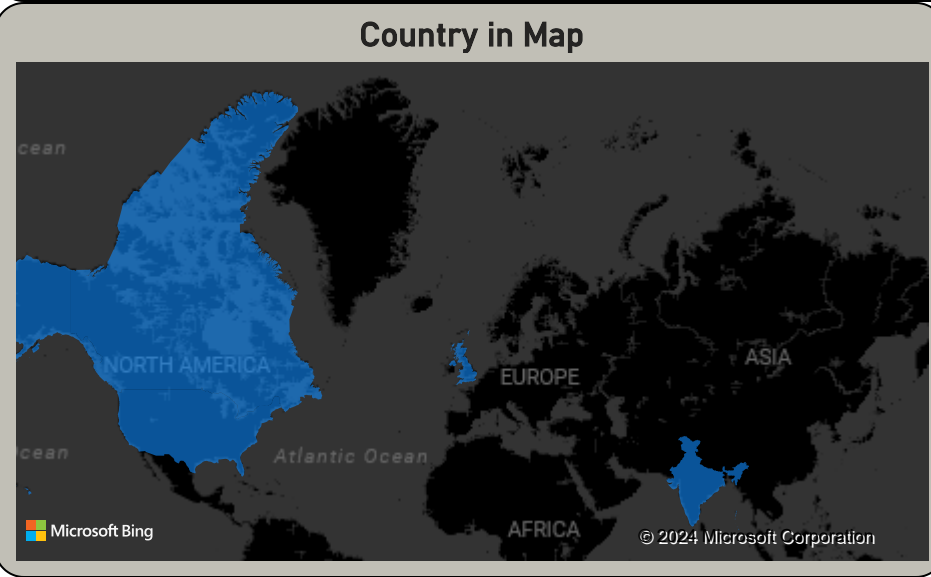
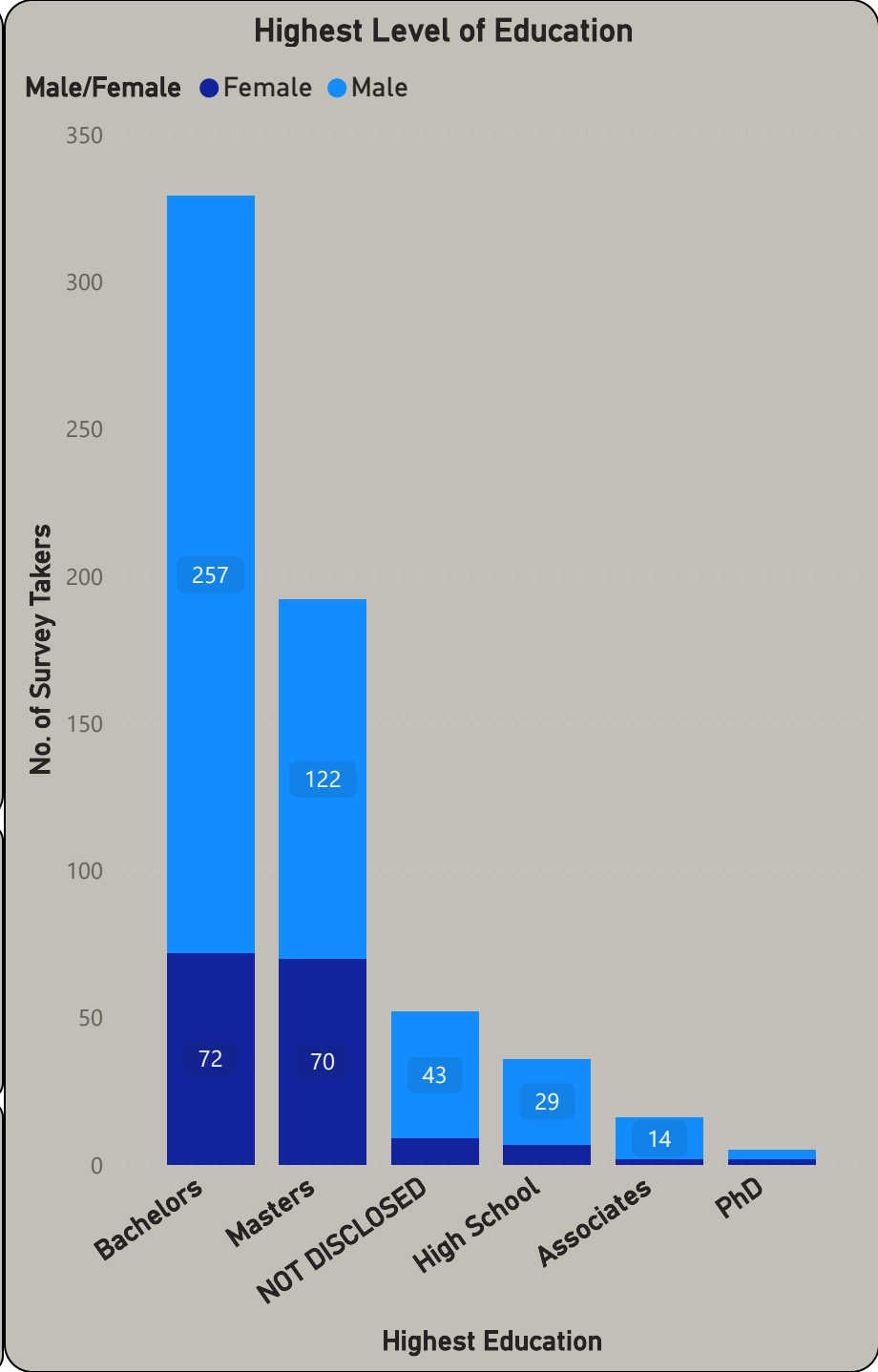
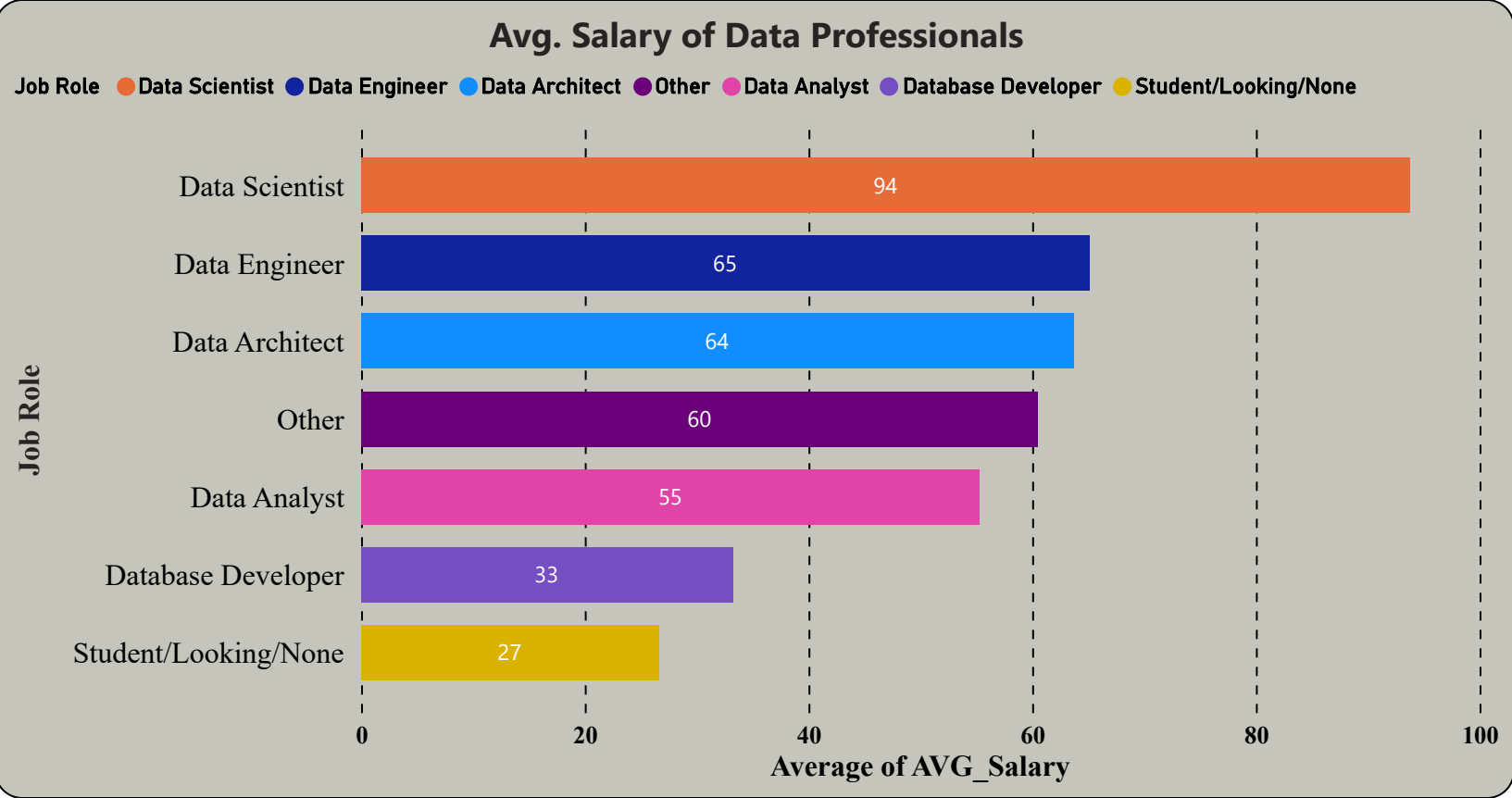
Parameter of Job switch



Difficulty to break the data

Q7 - How difficult was it for y... Neither easy nor difficult Difficult Easy Very Difficult Very Easy





NameQ2 - Did you switc...

FormatText

SummarizationDon't summarize

Sort by column

Data typeText

\$%FormatAuto

Data categoryUncategorized

Data groups

Manage relationships

New column

Unique ID	Email	Date Taken (America/New_York)	Survey Taken at (America/New_York)	Time Spent	Q2 - Did you switch careers into Data?	Q6 - How Happy are you in your Current Position w
62a341b0f8f7561645852d1d	anonymous	10 June 2022	9:05	00:01:44	Yes	
62a343a22e54c9003e532a2a	anonymous	10 June 2022	9:14	00:02:43	No	
62a343d9f3072dd892622fe4	anonymous	10 June 2022	9:15	00:03:15	Yes	
62a34425f8d5efcc22f7d525	anonymous	10 June 2022	9:16	00:01:28	Yes	
62a3447a575fa3a5ae88b6c0	anonymous	10 June 2022	9:17	00:04:14	No	
62a345e25d257a28a30d8b43	anonymous	10 June 2022	9:23	00:03:09	Yes	
62a346a95d257a28a30d8cb9	anonymous	10 June 2022	9:27	00:00:58	No	
62a34726f8d5efcc22f7dec7	anonymous	10 June 2022	9:29	00:01:14	No	
62a3476c5d257a28a30d8e6d	anonymous	10 June 2022	9:30	00:03:00	No	
62a3483018134ddc75cea4e6	anonymous	10 June 2022	9:33	00:01:41	Yes	
62a348f2f8d5efcc22f7e2ba	anonymous	10 June 2022	9:36	00:01:10	Yes	
62a3496e575fa3a5ae88c4e6	anonymous	10 June 2022	9:38	00:03:18	Yes	
62a349c7cec54911e9ca67c7	anonymous	10 June 2022	9:40	00:01:05	Yes	
62a349d5d8c00e9f5419ead2	anonymous	10 June 2022	9:40	00:01:32	No	
62a34a03cec54911e9ca6869	anonymous	10 June 2022	9:41	00:01:08	Yes	
62a34c66b4da29969c6305af	anonymous	10 June 2022	9:51	00:01:36	Yes	
62a34f2af8f7561645854c1c	anonymous	10 June 2022	10:03	00:01:06	No	
62a34fa418134ddc75ceb509	anonymous	10 June 2022	10:05	00:03:29	Yes	
62a3505bd8c00e9f5419f8df	anonymous	10 June 2022	10:08	00:01:22	Yes	
62a35130f3072dd892624d9f	anonymous	10 June 2022	10:12	00:02:04	Yes	
62a3519b24a262602738514a	anonymous	10 June 2022	10:13	00:01:39	Yes	
62a352f00a77c1a77f65eae7	anonymous	10 June 2022	10:19	00:02:45	Yes	

FileHomeTransformAdd ColumnViewToolsHelp

Close & ApplyClose

New SourceNew Query

Recent Sources

Enter Data

Data source settingsData Sources

Manage ParametersParameters

Refresh Preview

Properties

Advanced Editor

Manage

Query

Choose ColumnsManage Columns

Remove Columns

Keep Rows

Remove Rows

Reduce Rows

Sort

Split Column

Group By

Data Type: Text

Use First Row as Headers

Replace Values

Transform

Merge Queries

Append Queries

Combine Files

Combine

Text Analytics

Vision

Azure Machine Learning

AI Insights

Queries [1]

Data Professional Survey

✕

✓

fx

= Table.RemoveColumns(#"Changed Type8",{ "Q8 - If you were to look for a new job today, what would be the most

	Q6 - How Happy are you in your Current Position with the foll...	A ^B _C Q7 - How difficult was it for you to break into Data?	A ^B _C Q8 - If you were to look for a new job
1		7 Very Difficult	Remote Work
2		3 Very Difficult	Remote Work
3		7 Easy	Good Work/Life Balance
4		10 Very Easy	Remote Work
5		1 Difficult	Better Salary
6		2 Difficult	Good Work/Life Balance
7		5 Difficult	Better Salary
8		9 Neither easy nor difficult	Remote Work
9		5 Neither easy nor difficult	Better Salary
10		4 Very Difficult	Better Salary
11		10 Neither easy nor difficult	Remote Work
12		8 Neither easy nor difficult	Better Salary
13		10 Neither easy nor difficult	Better Salary
14		8 Easy	Good Work/Life Balance
15		5 Neither easy nor difficult	Good Culture
16		5 Difficult	Good Culture
17		2 Neither easy nor difficult	Better Salary
18		1 Difficult	Better Salary
19		3 Very Difficult	Better Salary
20		0 Very Difficult	Better Salary
21		5 Easy	Remote Work
22		10 Neither easy nor difficult	Remote Work
23		1 Neither easy nor difficult	Remote Work

Query Settings

PROPERTIES

Name

Data Professional Survey

All Properties

APPLIED STEPS

Changed Types

Removed Columns1

Split Column by Delimiter1

Changed Type4

Removed Columns2

Split Column by Delimiter2

Changed Type5

Replaced Value3

Removed Columns3

Split Column by Delimiter3

Changed Type6

Removed Columns4

Replaced Value4

Split Column by Delimiter4

Changed Type7

Removed Columns5

Split Column by Delimiter5

Changed Type8

Removed Columns6

FileHomeTransformAdd ColumnViewToolsHelp

Close & ApplyClose

New SourceNew Query

Recent Sources

Enter Data

Data source settingsData Sources

Manage ParametersParameters

Refresh Preview

Properties

Advanced Editor

Manage

Query

Choose ColumnsManage Columns

Remove Columns

Keep Rows

Remove Rows

Reduce Rows

Sort

Split Column

Group By

Data Type: Text

Use First Row as Headers

Replace Values

Transform

Merge Queries

Append Queries

Combine Files

Combine

Text Analytics

Vision

Azure Machine Learning

AI Insights

Queries [1]

Data Professional Survey

	A ^B _C Q8 - If you were to look for a new job today, what would be t...	A ^B _C Q9 - Male/Female?	1 ² ₃ Q10 - Current Age	A ^B _C Q11 - Which Country do you live in
1	Remote Work	Male	26	United States
2	Remote Work	Male	36	Canada
3	Good Work/Life Balance	Male	23	Other
4	Remote Work	Female	35	Canada
5	Better Salary	Male	44	United States
6	Good Work/Life Balance	Male	33	Other
7	Better Salary	Male	24	Other
8	Remote Work	Male	35	United States
9	Better Salary	Male	35	United States
10	Better Salary	Male	28	United States
11	Remote Work	Male	37	Canada
12	Better Salary	Male	32	Other
13	Better Salary	Male	34	Other
14	Good Work/Life Balance	Male	30	United Kingdom
15	Good Culture	Male	31	United States
16	Good Culture	Male	29	United States
17	Better Salary	Male	22	Other
18	Better Salary	Male	23	United States
19	Better Salary	Female	26	Canada
20	Better Salary	Male	28	Other
21	Remote Work	Male	29	Other
22	Remote Work	Female	31	United States
23	Remote Work	Male	28	Other

Query Settings

PROPERTIES

Name

Data Professional Survey

All Properties

APPLIED STEPS

Changed Type8

Removed Columns1

Split Column by Delimiter1

Changed Type4

Removed Columns2

Split Column by Delimiter2

Changed Type5

Replaced Value3

Removed Columns3

Split Column by Delimiter3

Changed Type6

Removed Columns4

Replaced Value4

Split Column by Delimiter4

Changed Type7

Removed Columns5

Split Column by Delimiter5

Changed Type8

Removed Columns6