

# Credit Card Transaction Report

week\_start\_date  
All

Revenue

57M

Total Interest

8M

Trans Count

667K

Trans Amount

46M

M

31M

F

26M

Platinum

Gold

Silver

Blue

Q3

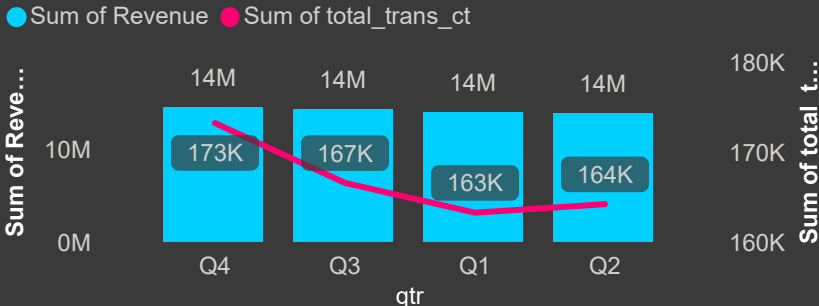
Q1

Q2

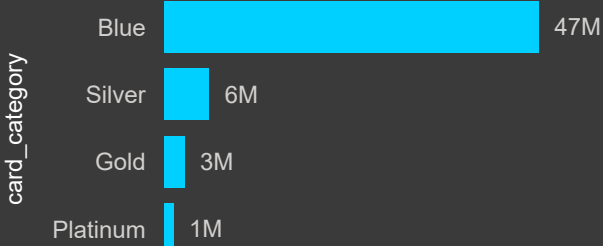
Q4

card_category	Sum of Revenue	Sum of total_trans_amt	Sum of interest_earned
Blue	47188612	37840749	6,614,172.62
Silver	5659109	4647596	821,922.98
Gold	2533682	2091362	384,755.16
Platinum	1135608	953314	161,629.05
Total	56517011	45533021	7,982,479.81

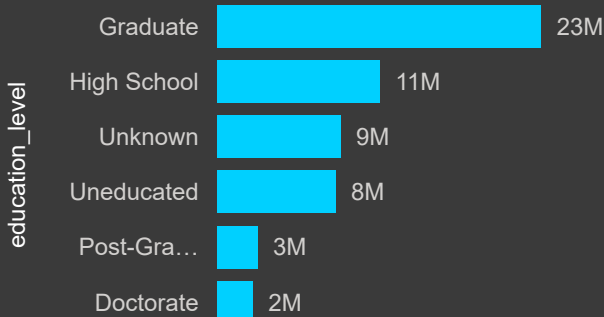
## Revenue vs Expenditure Types



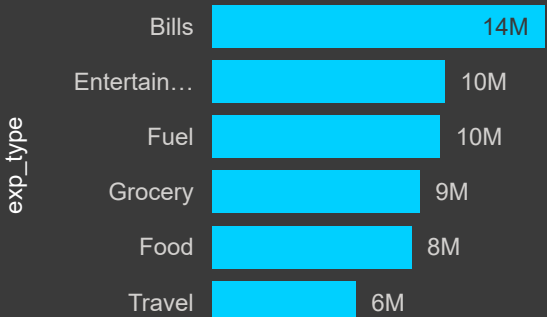
## Revenue by Customer Card Type



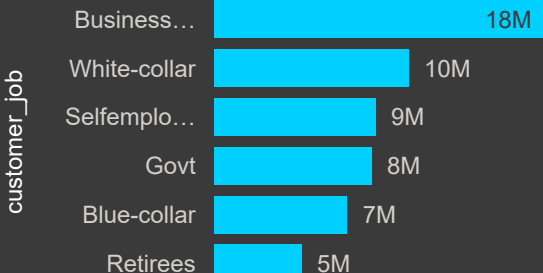
## Revenue by Education Level



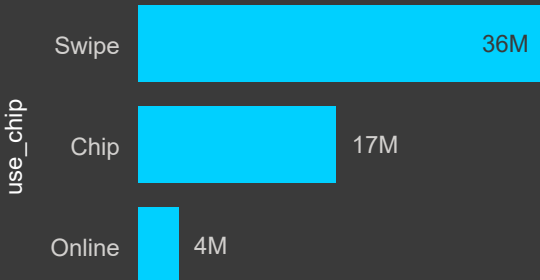
## Revenue vs Expenditure Types



## Revenue by Customer Occupation



## Revenue by Used Chip



# Credit Card Customer Report

week\_start\_date

All

Revenue

57M

Total Interest

8M

Income

588M

Average CCS

3

M

31M

F

26M

Chip

Online

Swipe

Platinum

Gold

Silver

Blue

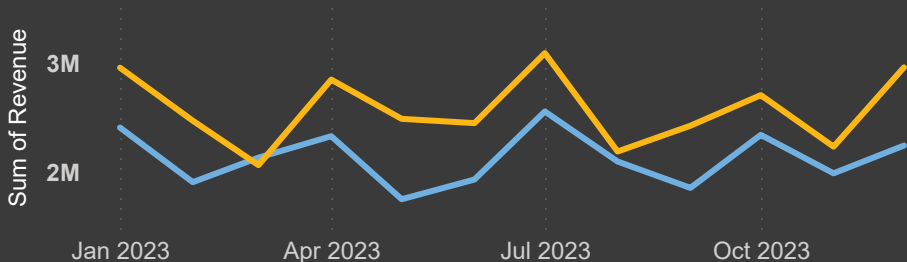
Q3

Q1

Q2

Q4

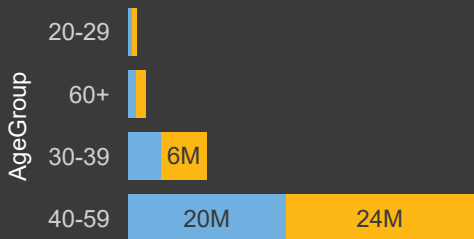
## Revenue by Month, Day and gender



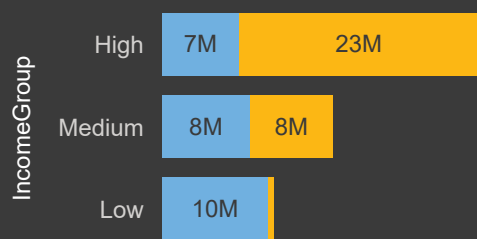
customer\_job Sum of income Sum of Revenue Sum of interest\_earned

customer_job	Sum of income	Sum of Revenue	Sum of interest_earned
Businessman	190350431	17697472	2,584,604.01
White-collar	105618475	10283124	1,464,690.92
Govt	90834727	8335534	1,182,230.84
Selfemployed	77659931	8542826	1,141,510.40
Blue-collar	73516911	7040606	967,751.42
Retirees	49619308	4617448	641,692.22
Total	587599783	56517011	7,982,479.81

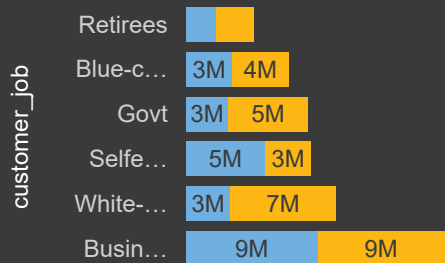
## AgeGroup by Income



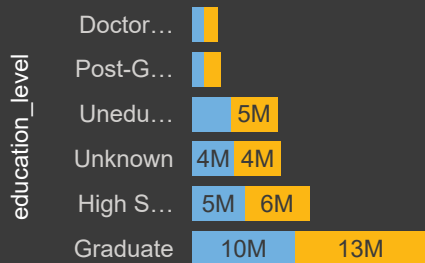
## Group by Income



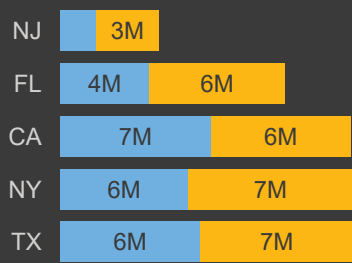
## Customer Jobs by Income



## Education\_Level by Income



## Top 5 States Income



## Income by Marital Status

