

Credit Card Transaction Report

Revenue

55M

Amount

45M

Interest
Earned

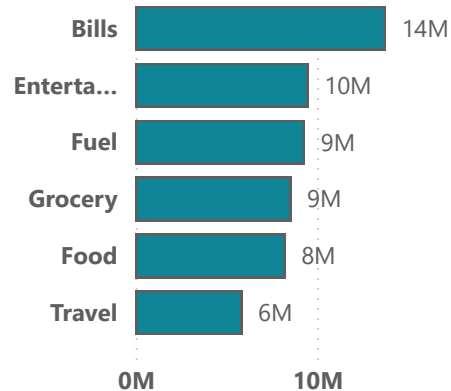
7.8M

Count

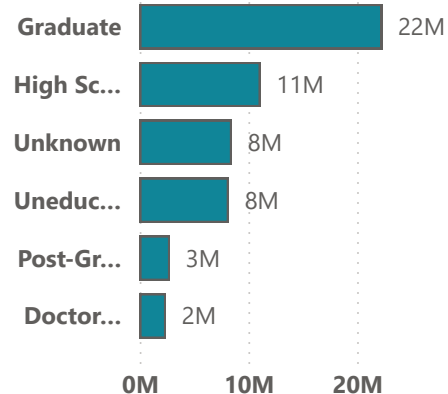
656K

Card_Category	Revenue	Amount	Interest_Earned
Blue	4,61,39,397.74	36957875	64,95,887.74
Gold	24,54,072.16	2024078	3,73,784.16
Platinum	11,35,608.05	953314	1,61,629.05
Silver	55,86,332.28	4586746	8,12,081.28
Total	5,53,15,410.23	44522013	78,43,382.23

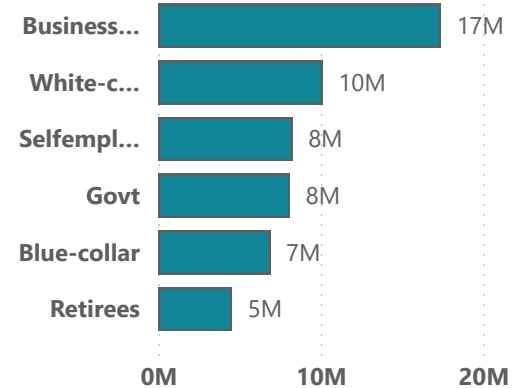
Revenue by Expenditure Type



Revenue by Education



Revenue by Customer Job



Week_Start_Date

All

MED

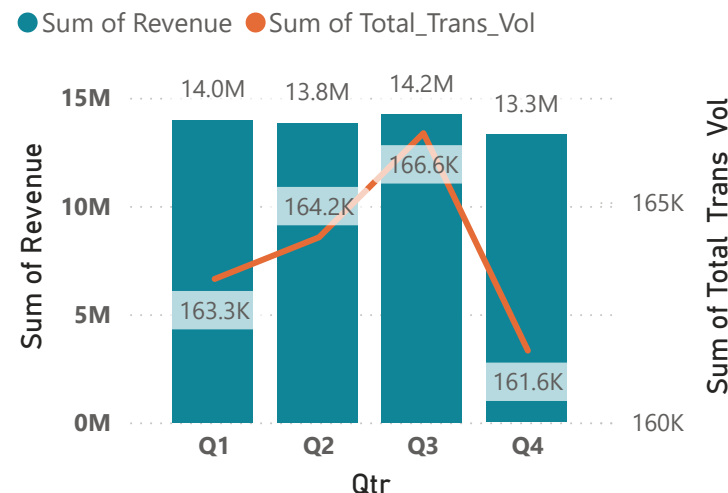
LOW

HIGH

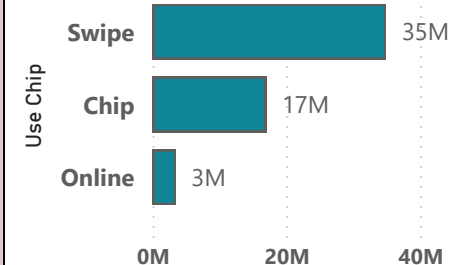
F

M

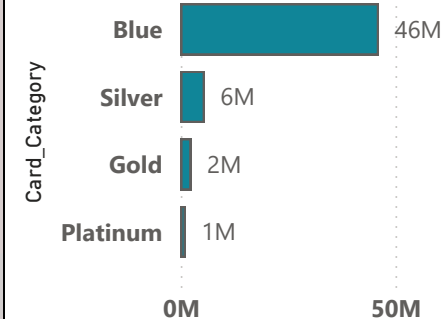
OTR Revenue and Total trans count



Revenue by Use Chip



Revenue by Card category



Credit Card Customer Report

Revenue

55M

Amount

45M

Income

576M

CSS

3.19

Q4

Q3

Q2

Q1

Week_Start_Date

All

Silver

Blue

Gold

Platinum

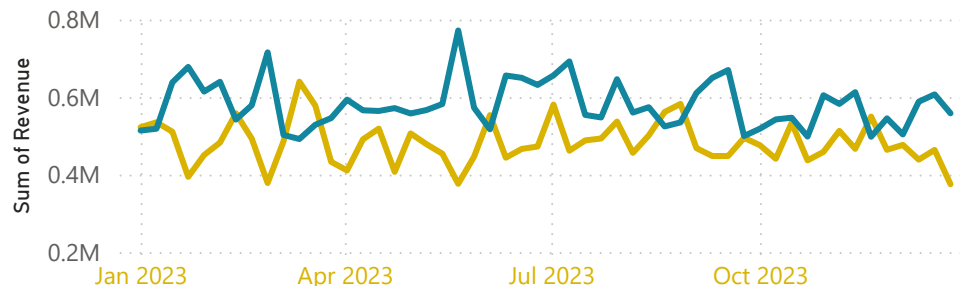
Swipe

Online

Chip

Revenue by week

Gender ● F ● M



Category Revenue

Amount

Interest_Earned

Blue	4,61,39,397.74	36957875	64,95,887.74
Gold	24,54,072.16	2024078	3,73,784.16
Platinum	11,35,608.05	953314	1,61,629.05
Silver	55,86,332.28	4586746	8,12,081.28
Total	5,53,15,410.23	44522013	78,43,382.23

MED

LOW

HIGH

M

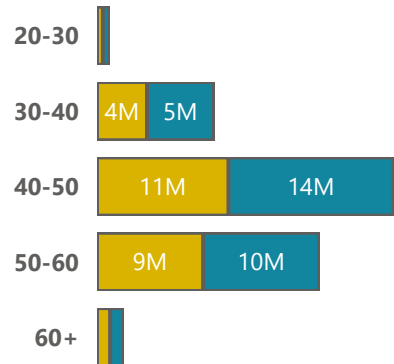
F

30.22M

25.09M

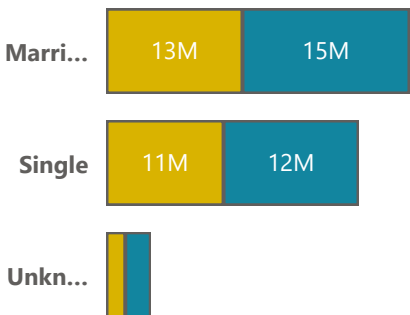
Revenue by Age Group

Gender ● F ● M



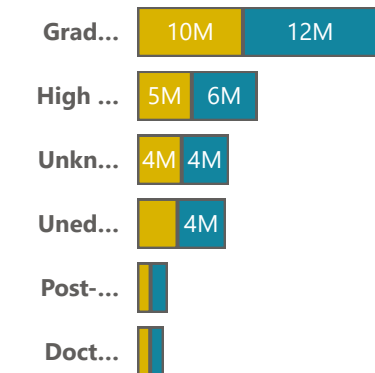
Revenue by Marital Status

Gender ● F ● M



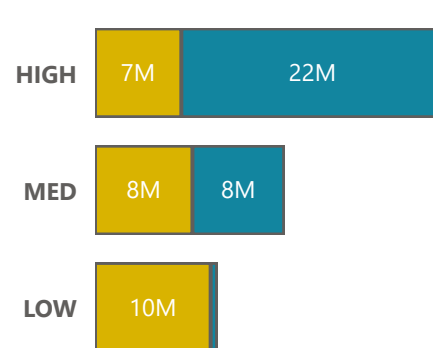
Revenue by Education

Gender ● F ● M



Revenue by Income Group

Gender ● F ● M



Top 5 States

Gender ● F ● M

