

Credit Card Transaction Report

Q4

Q3

Q2

Q1

week_start_date

All

F

M

Revenue

57M

Amount

45.5M

Total Interest

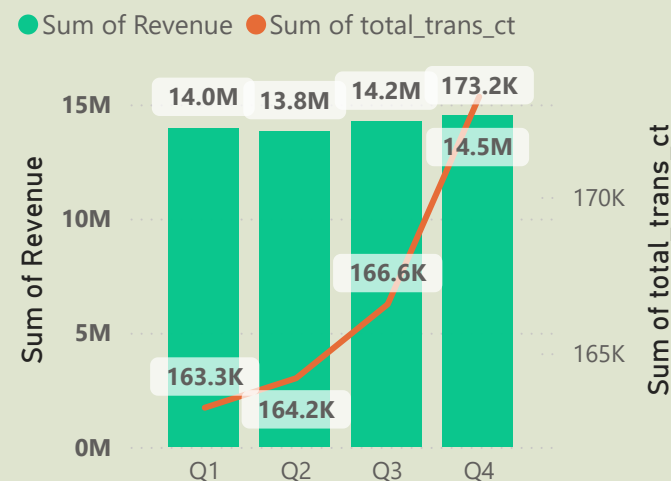
8.0M

Count

667.2K

card_category	Sum of Revenue	Sum of total_trans_amt	Sum of interest_earned
Blue	47188612	37840749	66,14,172.62
Gold	2533682	2091362	3,84,755.16
Platinum	1135608	953314	1,61,629.05
Silver	5659109	4647596	8,21,922.98
Total	56517011	45533021	79,82,479.81

QTR Revenue and total trans count



Low

Med

High

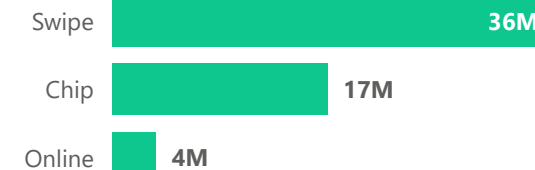
Gold

Silver

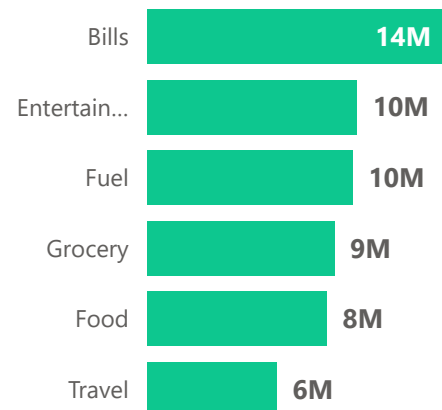
Blue

Platinum

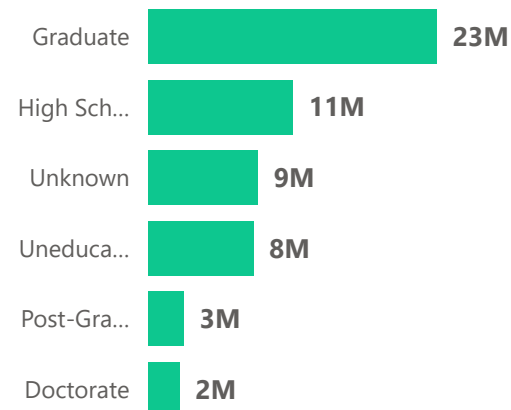
Revenue by Education Level



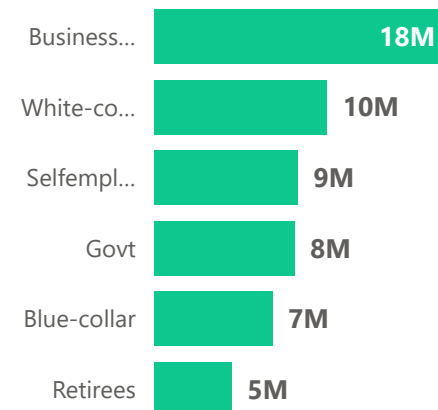
Revenue by Expenditure type



Revenue by Education Level



Revenue by Customer Job



Revenue by Card Category

