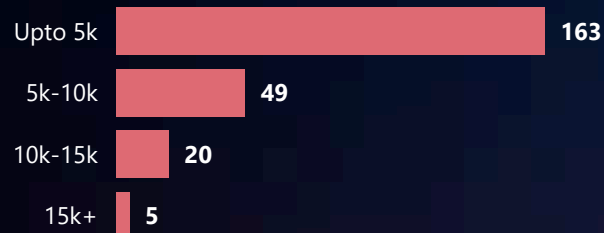
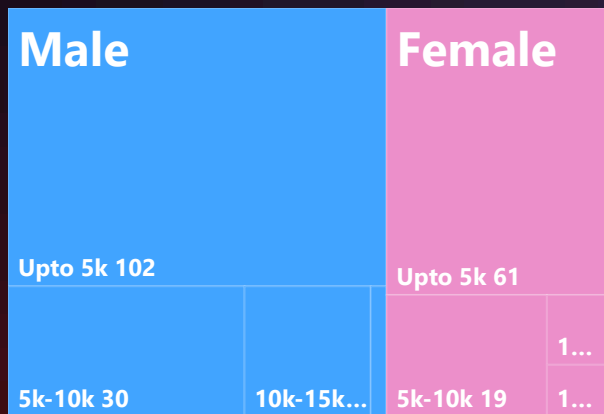


HR ANALYTICS DASHBOARD

ATTRITION BY SALARY



ATTRITION BY GENDER BASED ON SALARY SLAB



ATTRITION BY JOBROLE



COUNT OF EMPLOYEE

1470

ATTRITION RATE

16.12%

ATTRITION

237

ATTRITION BY YEAR OF COMPANY



DEPARTMENT

- Department
- ☐ Human Resources
 - ☐ Research & Development
 - ☐ Sales


AVERAGE JOB INVOLVEMENT

2.73

AVERAGE JOB SATISFACTION RATING

2.7

RELATIONSHIP OF JOBROLE AND JOBSATISFACTION



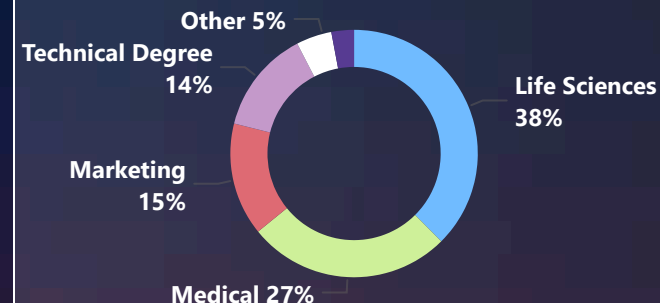
AVERAGE AGE

37

AVERAGE SALARY

6.5K

ATTRITION BY EDUCATION



JOB SATISFACTION BASED ON JOB ROLE

JobRole	1	2	3	4	Total
Healthcare Representative	2	2	1	4	9
Human Resources	5	2	3	2	12
Laboratory Technician	20	8	21	13	62
Manager	1	2	1	1	5
Manufacturing Director	2	2	4	2	10
Research Director	0	1	1	0	2
Research Scientist	13	10	15	9	47
Sales Executive	16	9	18	14	57
Sales Representative	7	10	9	7	33
Total	66	46	73	52	237

ATTRITION BY AGE

