

3/21/21

Sean Mayers

## Week 2 | Create Groceries App

Ionic info: after many hours of troubleshooting the ionic installed without errors.

```
C:\Users\seanm>ionic info

Ionic:

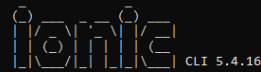
  Ionic CLI           : 5.4.16
  Ionic Framework     : @ionic/angular 5.6.3
  @angular-devkit/build-angular : 0.1102.6
  @angular-devkit/schematics    : 11.2.6
  @angular/cli         : 11.2.6
  @ionic/angular-toolkit  : 3.1.1

Utility:

  cordova-res : 0.15.3
  native-run  : 1.3.0

System:

  NodeJS : v14.16.0 (C:\Program Files\nodejs\node.exe)
  npm    : 6.14.11
  OS     : Windows 10
```



#### Usage:

```
$ ionic <command> [<args>] [--help] [--verbose] [--quiet] [--no-interactive] [--no-color] [--confirm] [options]
```

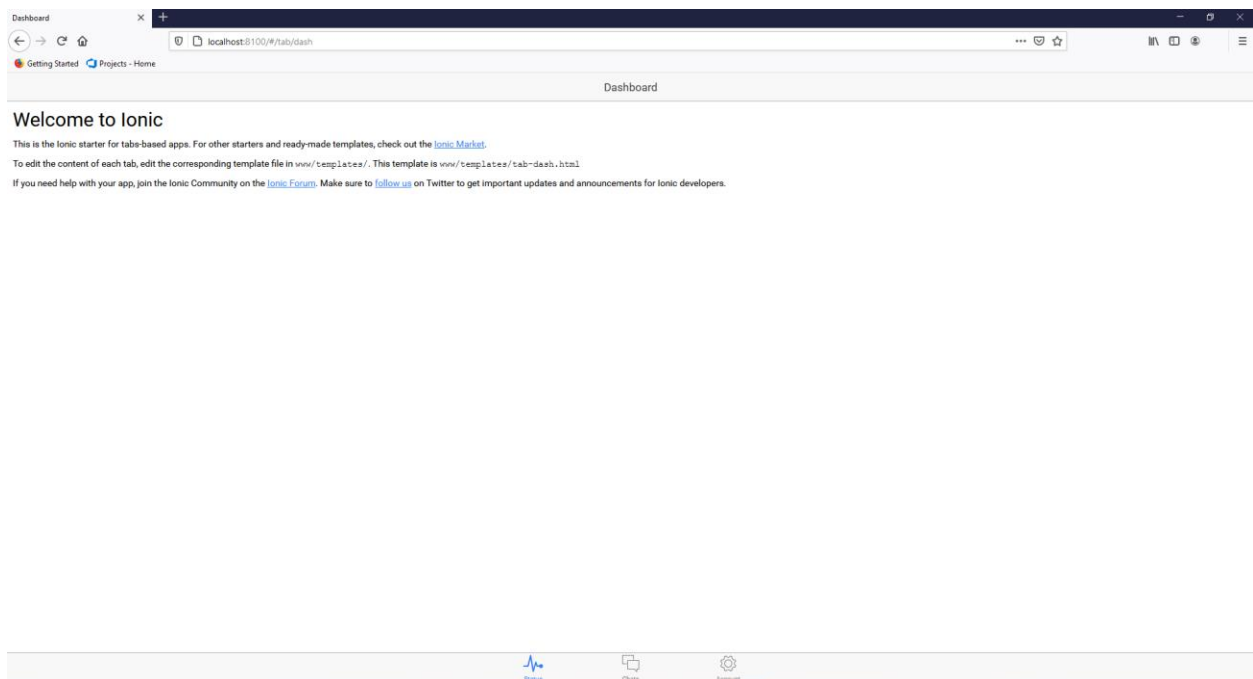
#### Global Commands:

```
completion ..... (experimental) Enables tab-completion for Ionic CLI commands.
config <subcommand> ..... Manage CLI and project config values (subcommands: get, set, unset)
docs ..... Open the Ionic documentation website
info ..... Print project, system, and environment information
init ..... (beta) Initialize existing projects with Ionic
login ..... Log in to Ionic
logout ..... Log out of Ionic
signup ..... Create an Ionic account
ssh <subcommand> ..... Commands for configuring SSH keys (subcommands: add, delete, generate, list,
                        setup, use)
start ..... Create a new project
```

#### Project Commands:

```
build ..... Build web assets and prepare your app for any platform targets
capacitor <subcommand> ..... Capacitor functionality (subcommands: add, copy, open, run, sync, update) (alias:
cap)
cordova <subcommand> ..... Cordova functionality (subcommands: build, compile, emulate, platform, plugin,
prepare, requirements, resources, run)
deploy <subcommand> ..... (paid) Appflow Deploy functionality (subcommands: add, build)
doctor <subcommand> ..... Commands for checking the health of your Ionic project (subcommands: check, list,
treat)
enterprise <subcommand> ..... (paid) Manage Ionic Enterprise features (subcommands: register)
generate ..... Automatically create framework features (alias: g)
git <subcommand> ..... Commands relating to git (subcommands: remote)
integrations <subcommand> ..... Manage various integrations in your app (subcommands: disable, enable, list)
(alias: i)
link ..... Connect local apps to Ionic
package <subcommand> ..... (paid) Appflow package functionality (subcommands: build)
repair ..... Remove and recreate dependencies and generated files
serve ..... Start a local dev server for app dev/testing (alias: s)
ssl <subcommand> ..... (experimental) Commands for managing SSL keys & certificates (subcommands:
generate)
```

Also, these are the tabs included as opposed to Home, About and Contact. I will update the chats tab with my full name and Student ID.



See update to chats tab below with my full name and Student ID.

Sean Meyers - 0961892

←

→

↺

🏠

localhost:8100/#/tab/chats

⋮

🔒

☆

📑

📖


👤

🛍️

☰

Getting Started Projects - Home


Sean Meyers - 0961892



Ben Sparrow

You on your way?


>



Max Lynx

Hey, it's me


>



Adam Bradleyson

I should buy a boat


>



Perry Governor

Look at my mukluks!


>




Mike Harrington

This is wicked good ice cream.


>



Status



Sean Meyers



Account

Grocery items added to list under home tab.

