

Compliance Report



Map Height & Width:	11.00 X 8.50 in
Time Zone:	Pacific Time (US and Canada)
Exclusion Radius:	0 m
Report Mode:	Standard
Boundary	IF000000000000000037623 DistrictPlat-3347-A7

- ☐ LISA Investigation Complete
- ☐ GAP Investigation Complete
- ☐ CGI Investigation Complete



Report Creation Date 11/10/2015 09:06:38 AM PST

Approver Name

Approver Signature

Date

Show Coverage

Percent Coverage Assets  Percent Coverage Report Area  Percent Coverage Forecast 

Coverage Values

Total Linear Asset Coverage 86% Percent Coverage Report Area 84%

Coverage Forecast Table

Coverage Forecast

Percent Service Coverage with LISAs 82% Percent Service Coverage Without LISAs 79%










Additional Surveys	Probability to Obtain 70% Coverage
0	100%
1	100%
2	100%

Layers









Asset	Boundary
Copper 	PE Plastic  District Plat 
Protected Steel 	Cast Iron  District 
Un-protected Steel 	Other Plastic 

View Table

Selected Views

View Name	Show LISAs	Show FOV	Show Breadcrumb	Show Indications	Show Isotopic Analyses	Show Field Notes	Show Gaps	Show Assets	Show Boundaries	Base Map
View 1										Map

Selected Driving Surveys

Start Date/Time	End Date/Time	Duration (min)	User Name	Surveyor	Analyzer	Tag	FOV	Indication	LISA	Analysis	Stability Class
02/04/2015 09:01:28 PM PST	02/04/2015 11:54:39 PM PST	173	achowdhury@pge.com	Gray Chevy	FEDS2028-1	menlo park2/4night					F
02/11/2015 07:07:08 PM PST	02/11/2015 11:05:07 PM PST	238	achowdhury@pge.com	Gray Chevy	FEDS2028-1	Menlo Orange Red Night					F

Isotopic Analysis Table

No Isotopic records are present

Indication Table

	LISA #	Surveyor	Date/Time	Amplitude (ppm)	Concentration (ppm)	Field Notes
<input type="checkbox"/>	1	Gray Chevy	02/04/2015 10:51:22 PM PST	0.77	3.06	
<input type="checkbox"/>	2	Gray Chevy	02/11/2015 07:56:26 PM PST	0.61	2.83	
<input type="checkbox"/>	3	Gray Chevy	02/11/2015 07:48:27 PM PST	0.59	2.66	
<input type="checkbox"/>	4	Gray Chevy	02/11/2015 08:01:57 PM PST	0.57	2.77	
<input type="checkbox"/>	5	Gray Chevy	02/04/2015 10:52:25 PM PST	0.54	2.8	
<input type="checkbox"/>	6	Gray Chevy	02/04/2015 10:53:20 PM PST	0.39	2.6	
<input type="checkbox"/>	7	Gray Chevy	02/04/2015 11:02:51 PM PST	0.38	2.62	
<input type="checkbox"/>	8	Gray Chevy	02/04/2015 09:46:12 PM PST	0.37	2.54	
<input type="checkbox"/>	9	Gray Chevy	02/11/2015 07:52:12 PM PST	0.33	2.46	
<input type="checkbox"/>	10	Gray Chevy	02/04/2015 09:46:45 PM PST	0.32	2.45	
<input type="checkbox"/>	11	Gray Chevy	02/04/2015 10:49:45 PM PST	0.29	2.46	
<input type="checkbox"/>	12	Gray Chevy	02/11/2015 08:10:13 PM PST	0.23	2.43	
<input type="checkbox"/>	13	Gray Chevy	02/04/2015 10:40:21 PM PST	0.23	2.51	
<input type="checkbox"/>	14	Gray Chevy	02/11/2015 07:39:52 PM PST	0.22	2.34	
<input type="checkbox"/>	15	Gray Chevy	02/11/2015 07:59:09 PM PST	0.22	2.39	
<input type="checkbox"/>	16	Gray Chevy	02/04/2015 09:49:43 PM PST	0.21	2.39	
<input type="checkbox"/>	17	Gray Chevy	02/11/2015 07:39:08 PM PST	0.2	2.29	
<input type="checkbox"/>	18	Gray Chevy	02/04/2015 10:49:56 PM PST	0.2	2.41	
<input type="checkbox"/>	19	Gray Chevy	02/04/2015 09:46:44 PM PST	0.19	2.53	
<input type="checkbox"/>	20	Gray Chevy	02/11/2015 07:49:06 PM PST	0.19	2.34	
<input type="checkbox"/>	21	Gray Chevy	02/04/2015 10:41:50 PM PST	0.19	2.41	
<input type="checkbox"/>	22	Gray Chevy	02/11/2015 08:00:25 PM PST	0.18	2.3	
<input type="checkbox"/>	23	Gray Chevy	02/11/2015 07:56:04 PM PST	0.18	2.27	
<input type="checkbox"/>	24	Gray Chevy	02/04/2015 10:52:14 PM PST	0.17	2.38	
<input type="checkbox"/>	25	Gray Chevy	02/04/2015 10:17:50 PM PST	0.16	2.46	

	LISA #	Surveyor	Date/Time	Amplitude (ppm)	Concentration (ppm)	Field Notes
<input type="checkbox"/>	26	Gray Chevy	02/11/2015 07:59:37 PM PST	0.16	2.32	
<input type="checkbox"/>	27	Gray Chevy	02/11/2015 07:59:47 PM PST	0.16	2.35	
<input type="checkbox"/>	28	Gray Chevy	02/11/2015 07:47:58 PM PST	0.15	2.2	
<input type="checkbox"/>	29	Gray Chevy	02/11/2015 07:58:27 PM PST	0.15	2.29	
<input type="checkbox"/>	30	Gray Chevy	02/11/2015 08:01:19 PM PST	0.13	2.3	
<input type="checkbox"/>	31	Gray Chevy	02/11/2015 07:45:26 PM PST	0.13	2.25	
<input type="checkbox"/>	32	Gray Chevy	02/04/2015 09:50:19 PM PST	0.12	2.32	
<input type="checkbox"/>	33	Gray Chevy	02/11/2015 08:02:47 PM PST	0.12	2.29	
<input type="checkbox"/>	34	Gray Chevy	02/11/2015 07:56:05 PM PST	0.12	2.34	
<input type="checkbox"/>	35	Gray Chevy	02/04/2015 10:42:02 PM PST	0.12	2.32	
<input type="checkbox"/>	36	Gray Chevy	02/11/2015 08:24:56 PM PST	0.1	2.26	
<input type="checkbox"/>	37	Gray Chevy	02/04/2015 10:18:46 PM PST	0.09	2.4	
<input type="checkbox"/>	38	Gray Chevy	02/04/2015 10:15:32 PM PST	0.09	2.34	
<input type="checkbox"/>	39	Gray Chevy	02/04/2015 10:45:28 PM PST	0.08	2.32	
<input type="checkbox"/>	40	Gray Chevy	02/04/2015 09:54:16 PM PST	0.08	2.3	
<input type="checkbox"/>	41	Gray Chevy	02/04/2015 10:08:20 PM PST	0.07	2.3	
<input type="checkbox"/>	42	Gray Chevy	02/04/2015 11:02:38 PM PST	0.07	2.39	
<input type="checkbox"/>	43	Gray Chevy	02/04/2015 10:36:14 PM PST	0.07	2.28	
<input type="checkbox"/>	44	Gray Chevy	02/04/2015 09:49:05 PM PST	0.06	2.26	
<input type="checkbox"/>	45	Gray Chevy	02/04/2015 09:49:05 PM PST	0.06	2.27	
<input type="checkbox"/>	46	Gray Chevy	02/04/2015 10:19:01 PM PST	0.06	2.37	
<input type="checkbox"/>	47	Gray Chevy	02/04/2015 10:19:13 PM PST	0.05	2.35	
<input type="checkbox"/>	48	Gray Chevy	02/04/2015 10:39:10 PM PST	0.05	2.3	
<input type="checkbox"/>	49	Gray Chevy	02/04/2015 10:47:20 PM PST	0.05	2.29	
<input type="checkbox"/>	50	Gray Chevy	02/04/2015 10:41:02 PM PST	0.04	2.26	
<input type="checkbox"/>	51	Gray Chevy	02/04/2015 10:22:42 PM PST	0.04	2.22	