



2.3.1

[Get updates, docs & report issues here](#)Created & maintained by [Francois Bertrand](#)
Graphic design by [Jean-Francois Hains](#)

DataFrame

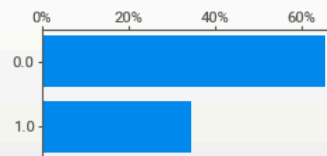
32421
0
7.5 MB
29
10
19
0
ROWS
DUPLICATES
RAM
FEATURES
CATEGORICAL
NUMERICAL
TEXT

NO COMPARISON TARGET

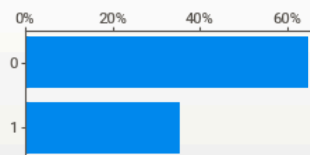
ASSOCIATIONS

DataFrame

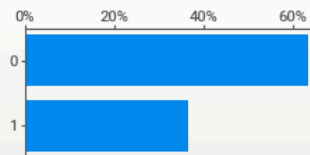
1 v1

VALUES: 30,747 (95%)
MISSING: 1,674 (5%)
DISTINCT: 2 (<1%)

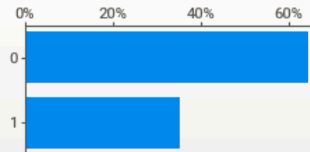
2 v2

VALUES: 32,421 (100%)
MISSING: ---
DISTINCT: 2 (<1%)

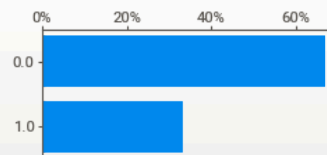
3 v3

VALUES: 32,421 (100%)
MISSING: ---
DISTINCT: 2 (<1%)

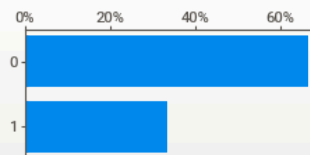
4 v4

VALUES: 32,421 (100%)
MISSING: ---
DISTINCT: 2 (<1%)

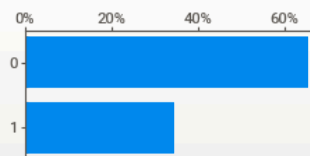
5 v5

VALUES: 30,744 (95%)
MISSING: 1,677 (5%)
DISTINCT: 2 (<1%)

6 v6

VALUES: 32,421 (100%)
MISSING: ---
DISTINCT: 2 (<1%)

7 v7

VALUES: 32,421 (100%)
MISSING: ---
DISTINCT: 2 (<1%)

8 v8

VALUES: 30,779 (95%)
MISSING: 1,642 (5%)

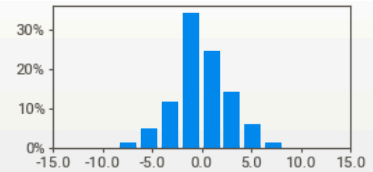


18  V19

VALUES: 32,421 (100%)
MISSING: ---
DISTINCT: 32,421 (100%)
ZEROS: ---

MAX 10.4
95% 4.9
Q3 1.8
AVG -0.0
MEDIAN -0.3
Q1 -1.6
5% -4.9
MIN -10.6

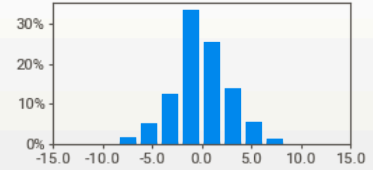
RANGE 21.0
IQR 3.33
STD 2.84
VAR 8.04
KURT. 0.285
SKEW 0.032
SUM -208

19  V20

VALUES: 32,420 (>99%)
MISSING: 1 (<1%)
DISTINCT: 32,419 (>99%)
ZEROS: ---

MAX 10.6
95% 4.9
Q3 1.8
AVG 0.0
MEDIAN -0.3
Q1 -1.6
5% -4.8
MIN -10.5

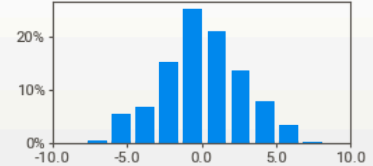
RANGE 21.1
IQR 3.32
STD 2.84
VAR 8.05
KURT. 0.303
SKEW 0.048
SUM 121

20  V21

VALUES: 32,420 (>99%)
MISSING: 1 (<1%)
DISTINCT: 32,420 (>99%)
ZEROS: ---

MAX 8.3
95% 4.8
Q3 1.9
AVG 0.0
MEDIAN -0.3
Q1 -1.6
5% -4.8
MIN -7.8

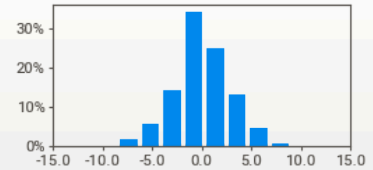
RANGE 16.1
IQR 3.48
STD 2.75
VAR 7.56
KURT. -0.288
SKEW 0.052
SUM 240

21  V22

VALUES: 32,420 (>99%)
MISSING: 1 (<1%)
DISTINCT: 32,420 (>99%)
ZEROS: ---

MAX 11.3
95% 4.9
Q3 1.8
AVG 0.0
MEDIAN -0.3
Q1 -1.6
5% -4.8
MIN -10.6

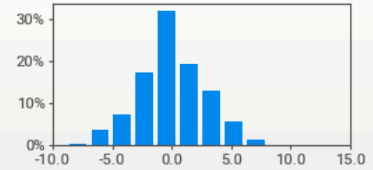
RANGE 21.9
IQR 3.38
STD 2.83
VAR 8.00
KURT. 0.212
SKEW 0.058
SUM 103

22  V23

VALUES: 30,814 (95%)
MISSING: 1,607 (5%)
DISTINCT: 30,814 (95%)
ZEROS: ---

MAX 9.9
95% 4.8
Q3 1.8
AVG -0.0
MEDIAN -0.3
Q1 -1.6
5% -4.9
MIN -8.8

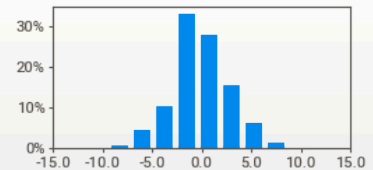
RANGE 18.7
IQR 3.40
STD 2.79
VAR 7.77
KURT. -0.019
SKEW 0.038
SUM -60.1

23  V24

VALUES: 32,420 (>99%)
MISSING: 1 (<1%)
DISTINCT: 32,420 (>99%)
ZEROS: ---

MAX 10.9
95% 4.9
Q3 1.7
AVG -0.0
MEDIAN -0.3
Q1 -1.6
5% -4.9
MIN -11.6

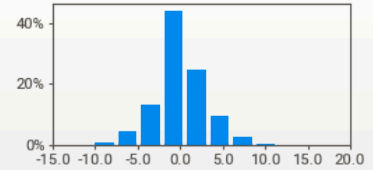
RANGE 22.5
IQR 3.33
STD 2.85
VAR 8.14
KURT. 0.343
SKEW 0.027
SUM -157

24  V25

VALUES: 32,420 (>99%)
MISSING: 1 (<1%)
DISTINCT: 32,420 (>99%)
ZEROS: ---

MAX 14.1
95% 5.1
Q3 1.7
AVG -0.0
MEDIAN -0.3
Q1 -1.5
5% -5.0
MIN -13.0

RANGE 27.1
IQR 3.23
STD 2.95
VAR 8.67
KURT. 0.837
SKEW 0.053
SUM -81.8

25  V26

VALUES: 32,420 (>99%)
MISSING: 1 (<1%)
DISTINCT: 32,419 (>99%)
ZEROS: ---

MAX 1,426
95% 118
Q3 5
AVG 1
MEDIAN -0
Q1 -4
5% -114
MIN -1,437

RANGE 2,863
IQR 9.26
STD 97.3
VAR 9,472
KURT. 27.0
SKEW 0.181
SUM 39,134

