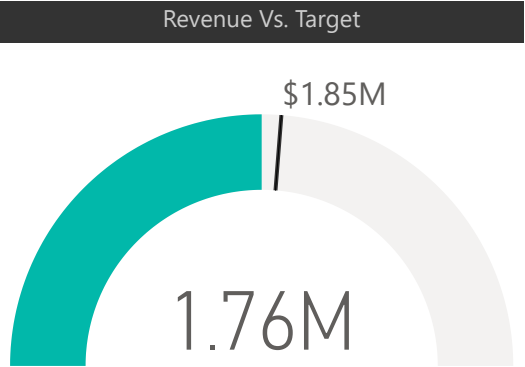
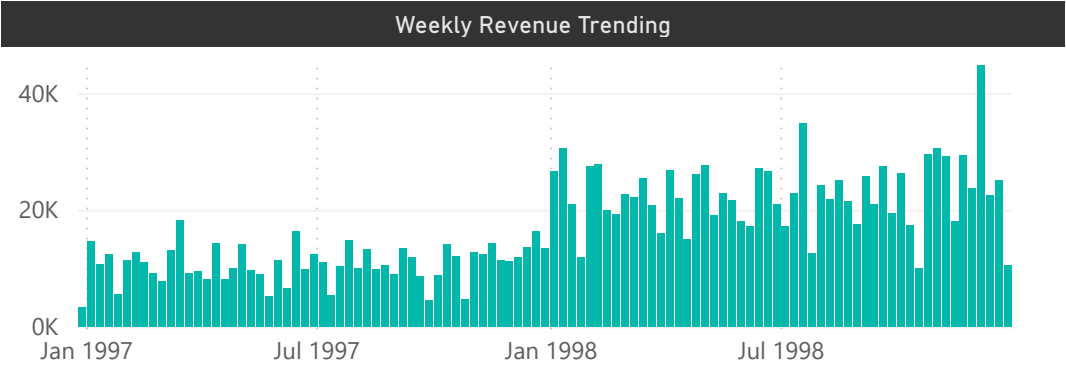
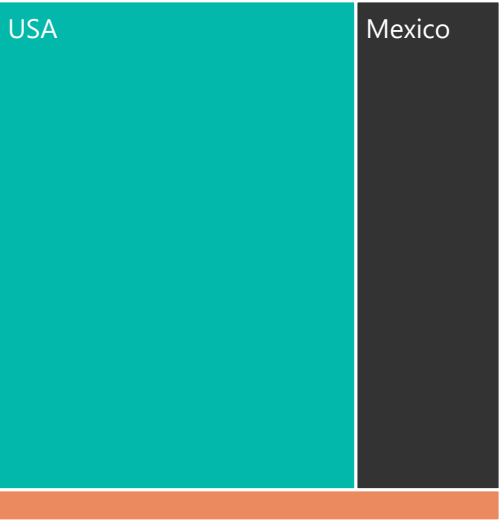
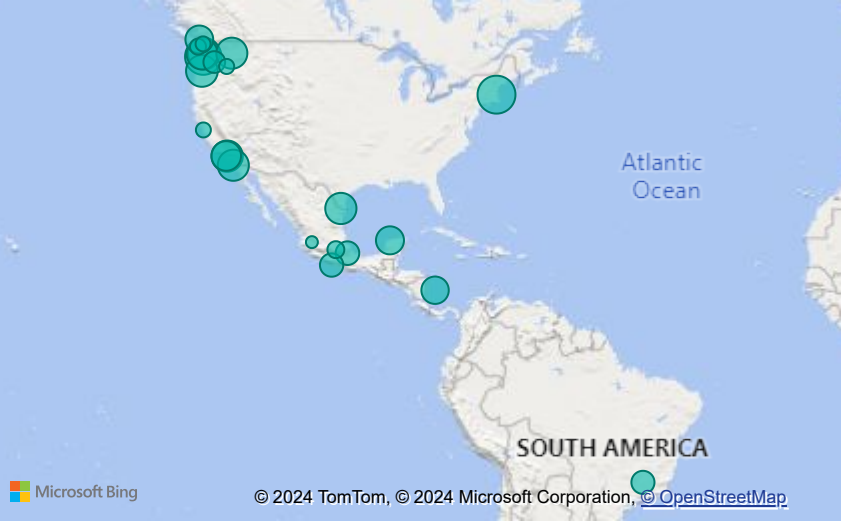


product_brand	Total Transactions	Total Profit	ProfitMargin	Return Rate
Hermanos	8,071	\$33,167	58.54%	1.11%
Tell Tale	7,694	\$29,926	58.04%	1.00%
Ebony	7,685	\$29,749	59.82%	0.95%
Tri-State	7,438	\$29,065	58.90%	1.02%
High Top	7,153	\$28,503	60.39%	1.01%
Nationeel	6,499	\$27,446	60.47%	1.11%
Fast	6,188	\$24,747	61.05%	1.09%
Fort West	6,175	\$23,951	59.79%	0.92%
Horatio	6,121	\$25,589	58.44%	1.25%
Best Choice	6,000	\$25,901	60.60%	0.84%
Sunset	5,856	\$20,803	60.49%	1.04%
Red Wing	5,806	\$23,624	59.37%	1.09%
Big Time	5,797	\$23,710	60.26%	0.97%
Carrington	5,622	\$21,468	59.52%	0.89%
Cormorant	5,382	\$22,502	61.52%	0.90%
High Quality	5,323	\$24,008	60.00%	1.03%
BBB Best	5,254	\$19,375	62.10%	0.90%
Imagine	5,225	\$21,742	61.51%	0.98%
Denny	5,223	\$23,050	58.07%	0.91%
Golden	5,218	\$19,403	58.71%	0.91%
PigTail	5,180	\$17,338	60.68%	0.96%
Super	5,120	\$19,600	60.66%	0.94%
Landslide	4,951	\$15,987	58.63%	0.97%
Plato	4,912	\$18,503	63.55%	1.04%
Total	167,616	\$661,159	59.93%	0.99%

- Select all
- Canada
- Mexico
- USA



Build visuals with your data

Select or drag fields from the **Data** pane onto the report canvas.

