

# General

Number of Loans	Average Interest Rate(%)	Loan Charge off Rate
302.01K	12.54	0.16

Issued Year

6/1/2007

12/1/2016

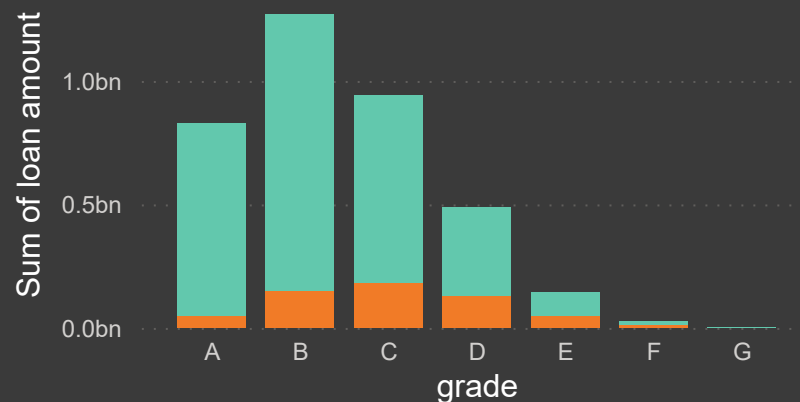
term

36 months

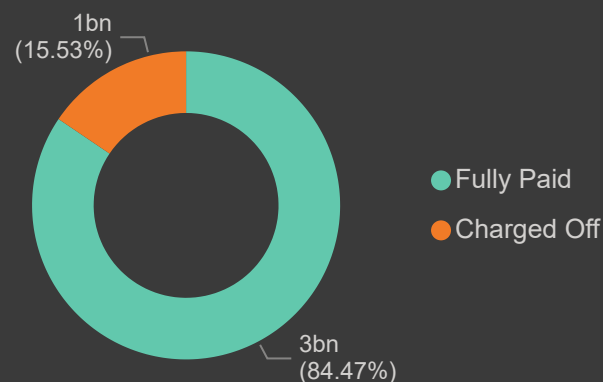
60 months

## Loan Amount Distribution by Grade

Charged Off Fully Paid



## Total Loan Amount by Status



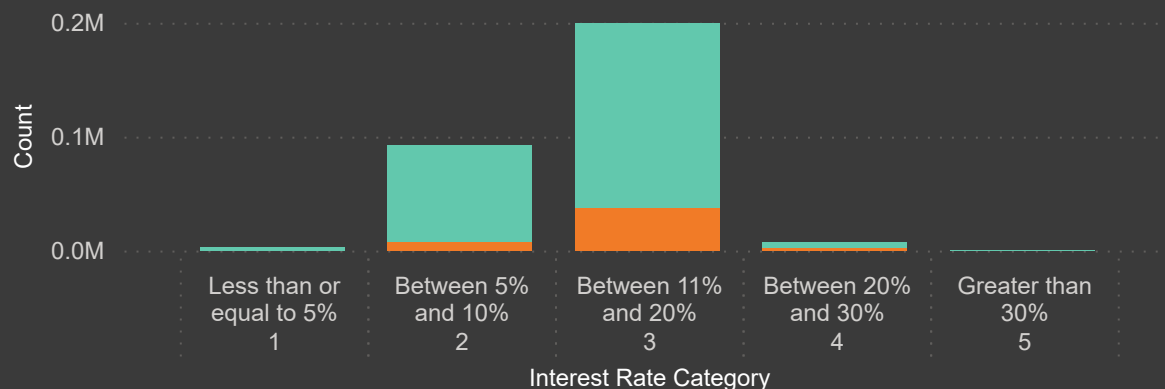
## Loan Amount by state

Charged Off Fully Paid



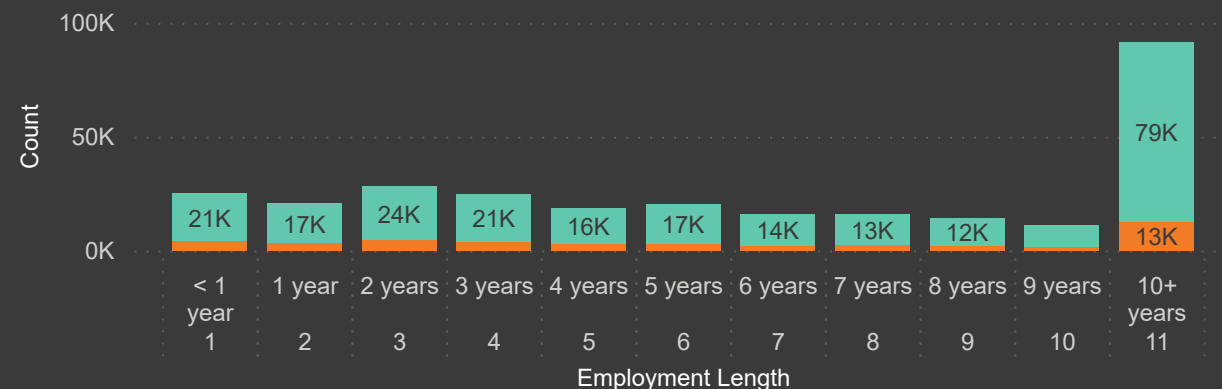
## Loan Numbers per Interest Rate Category

Charged Off Fully Paid



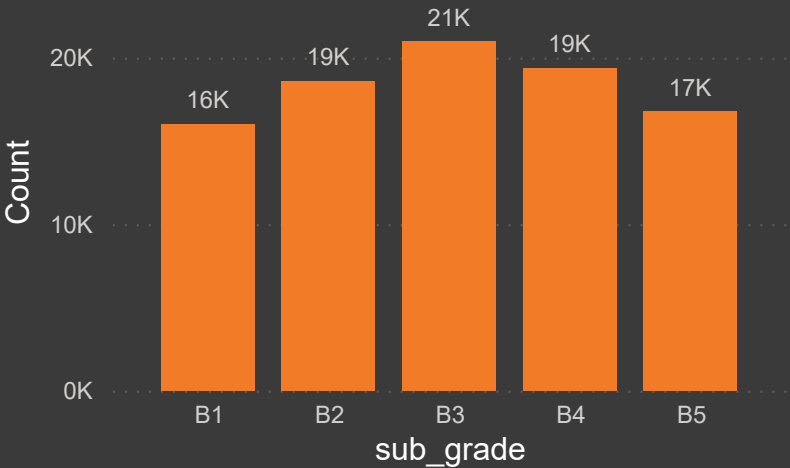
## Number of Loans by Employment Length status

loan\_status Charged Off Fully Paid



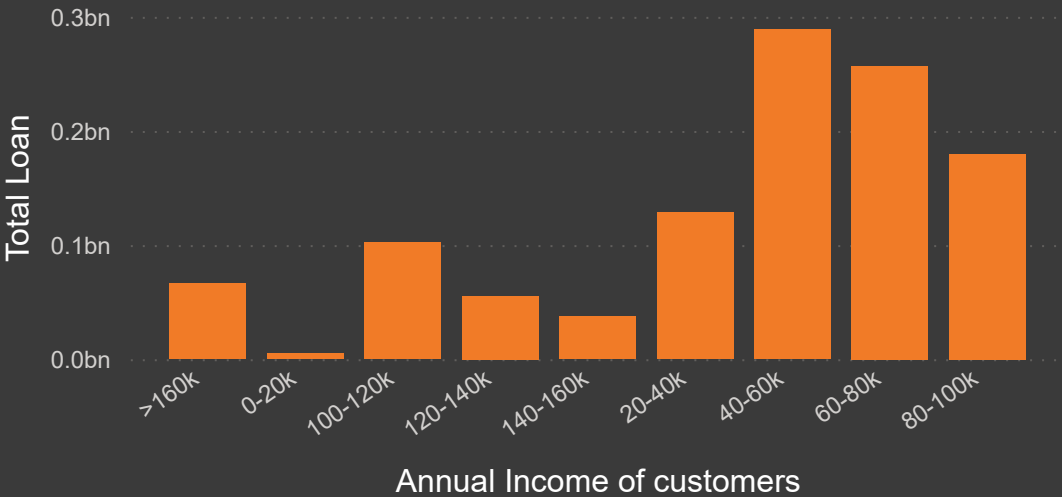


Number of Loans per SubGrade



sub_grade	B1		B2		B3	
emp_length	Sum of loan_amnt	Average of int_rate	Sum of loan_amnt	Average of int_rate	Sum of loan_amnt	Average of int_rate
	7485675	9.26	8203575	10.32	9054400	11
< 1 year	14365725	9.44	17438600	10.31	20249275	11
1 year	12044075	9.43	14743375	10.32	15573425	11
10+ years	65767450	9.34	81012525	10.32	83851425	11
2 years	17689375	9.42	20443400	10.32	23078975	11
3 years	15315475	9.39	17839025	10.31	20259100	11
4 years	11227225	9.41	14465550	10.38	15277375	11
5 years	12710575	9.52	15726625	10.40	16517550	11
6 years	11325725	9.54	12081750	10.44	13726325	11
7 years	10173925	9.55	12608700	10.49	13903650	11
Total	195953125	9.40	235305900	10.34	254768450	11

Total Loan by Annual Income



home ownership Status of Browers

