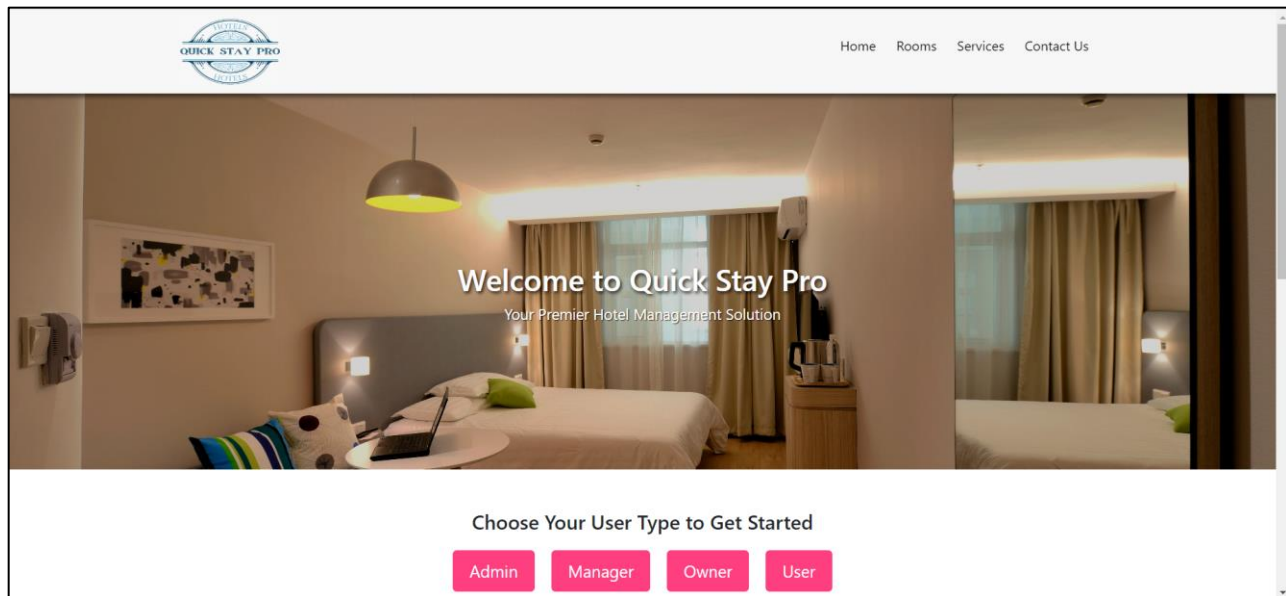
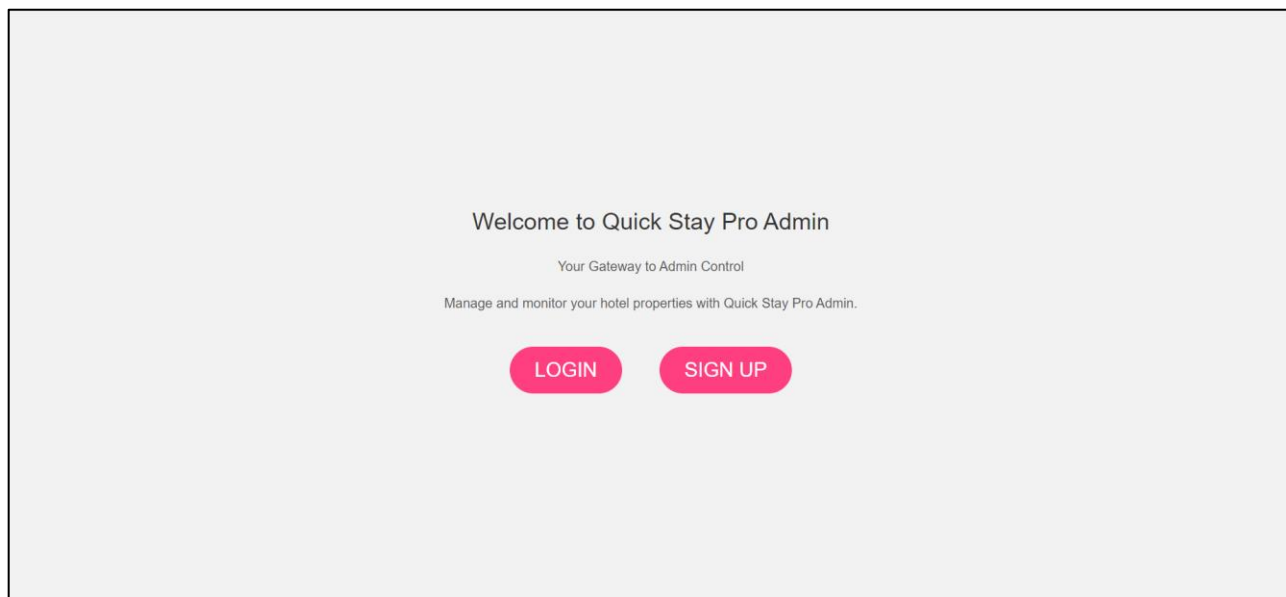


Quick Stay Pro Main Page





Admin Start Page





Admin Sign Up Page


Sign up


 Sabaat

 sabaat@mail.com

 sabaat




 ...

 1234567890


☒ I agree all statements in [Terms of service](#)

Registrar




[I am already member](#)


Admin Login Page




[Create an account](#)

Login




 1

 sabaat



☒ Remember me

Log in

Or login with   

Admin Dashboard

Admin Dashboard

View All ManagerReject ManagerAuthorize Manager

Admin Authorised Manager

Authorize Manager

Enter Manager ID:

Enter Admin ID:

Authorize

Admin Reject Manager

Reject Manager

Enter Manager ID:

Enter Admin ID:

Reject

Admin View All Manager

Manager List

ID	Name	Email	Phone Number	Status	Actions
1	Vishu	vishu@mail.com	1234567890	Authorized	Authorised Reject
2	Akash	akash@mail.com	1234567890	Rejected	Authorised Reject

Manager Start Page

Welcome to QSP

Please select an option to continue:

[LOGIN](#) [SIGN UP](#)

Manager Sign Up Page

Sign up

vishu

vishu@mail.com

vishu

.....


...

1234567890

☒

I agree all statements in [Terms of service](#)

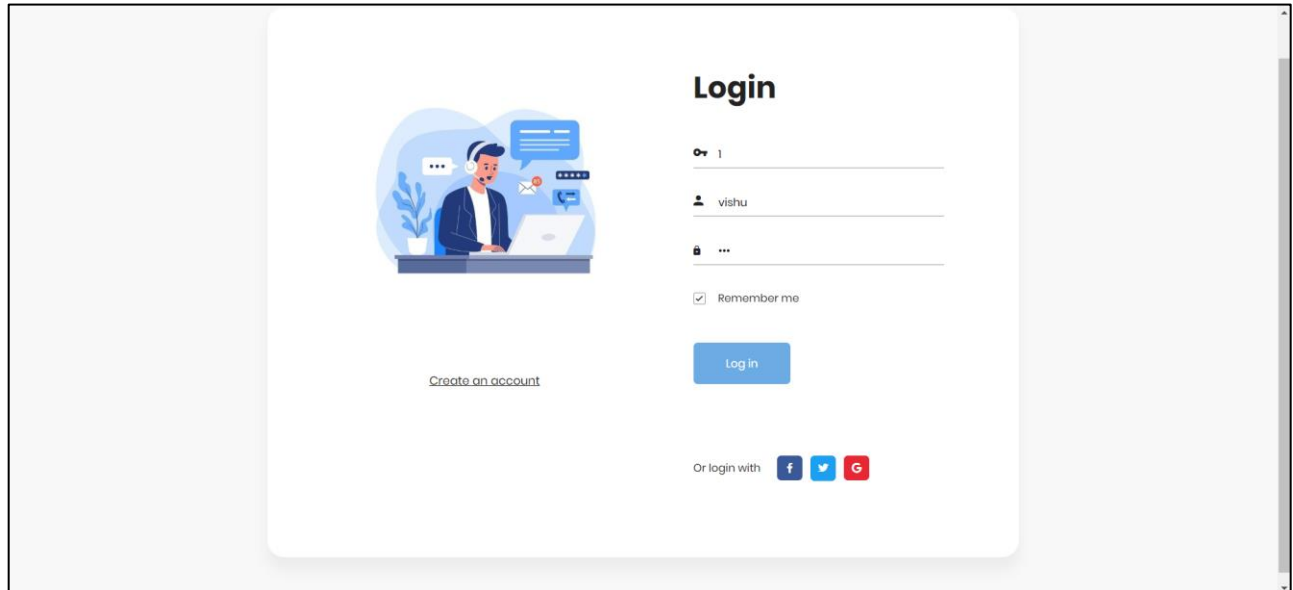
Register



[I am already member](#)

5

Manager Login Page



The login page features a central white card on a light gray background. On the left side of the card is an illustration of a person wearing a headset and working on a laptop, with speech bubbles and a mail icon nearby. To the right of the illustration, the word "Login" is displayed in a bold, black font. Below this, there are three input fields: the first is labeled "Key" with a key icon and contains the number "1"; the second is labeled with a person icon and contains the text "vishu"; the third is labeled with a lock icon and contains three dots. Below these fields is a checkbox labeled "Remember me" which is checked. A blue "Log In" button is positioned below the checkbox. At the bottom left of the card, there is a link that says "Create an account". At the bottom right, the text "Or login with" is followed by three social media icons: Facebook, Twitter, and Google+.

Login

Key 1




vishu

...

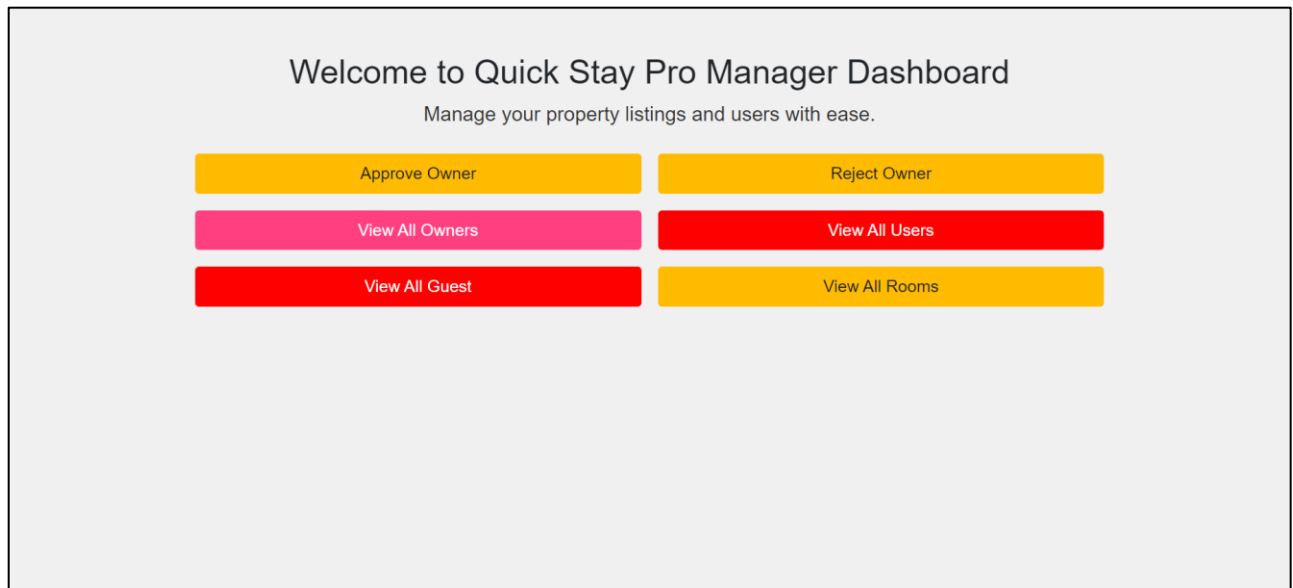
☒ Remember me

Log In

[Create an account](#)

Or login with   

Manager Dash Board



The dashboard has a light gray background. At the top, the text "Welcome to Quick Stay Pro Manager Dashboard" is centered in a bold font, with the subtitle "Manage your property listings and users with ease." below it. In the center, there are six colored buttons arranged in a 3x2 grid. The first row contains "Approve Owner" (yellow) and "Reject Owner" (yellow). The second row contains "View All Owners" (pink) and "View All Users" (red). The third row contains "View All Guest" (red) and "View All Rooms" (yellow).

Welcome to Quick Stay Pro Manager Dashboard

Manage your property listings and users with ease.

Approve Owner Reject Owner

View All Owners View All Users

View All Guest View All Rooms

Manager Approve Owner

Approve Owner

Enter Owner ID:

Enter Manager ID:

Approve

Manager Reject Owner

Reject Owner

Enter Owner ID:

Enter Manager ID:

Reject

Manager View All Owner

Owner List

ID	Name	Email	Phone Number	Status	Actions
1	Nishita	nishi@mail.com	1234567890	Authorized	<button>Approve</button> <button>Reject</button>
2	yusuf	yusuf@mail.com	1234567899	In Request	<button>Approve</button> <button>Reject</button>
3	manish	manish@mail.com	1234567799	Unapproved	<button>Approve</button> <button>Reject</button>

Manager View All User

User List

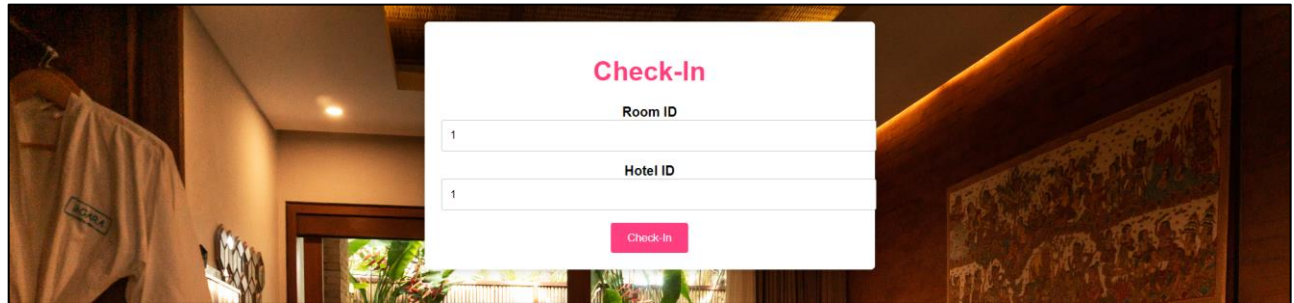
ID	Name	Phone Number	
1	Aniket	1234657890	
2	Priya	1234658790	

Manager View All Guest

Guest List

ID	Guest Name	Phone Number	Number of Guest	Email	Actions
1	Priya	1234567654	2	pri@mail.com	<button>Check-In</button> <button>Check-Out</button>

Check In

A white modal form titled "Check-In" in pink text is centered over a background image of a hotel room. The room features a white bathrobe hanging on the left, a bed with a large tapestry headboard on the right, and a window with lush greenery outside. The form contains two input fields: "Room ID" with the value "1" and "Hotel ID" with the value "1". A pink "Check-In" button is at the bottom.

Check-In

Room ID

1

Hotel ID

1

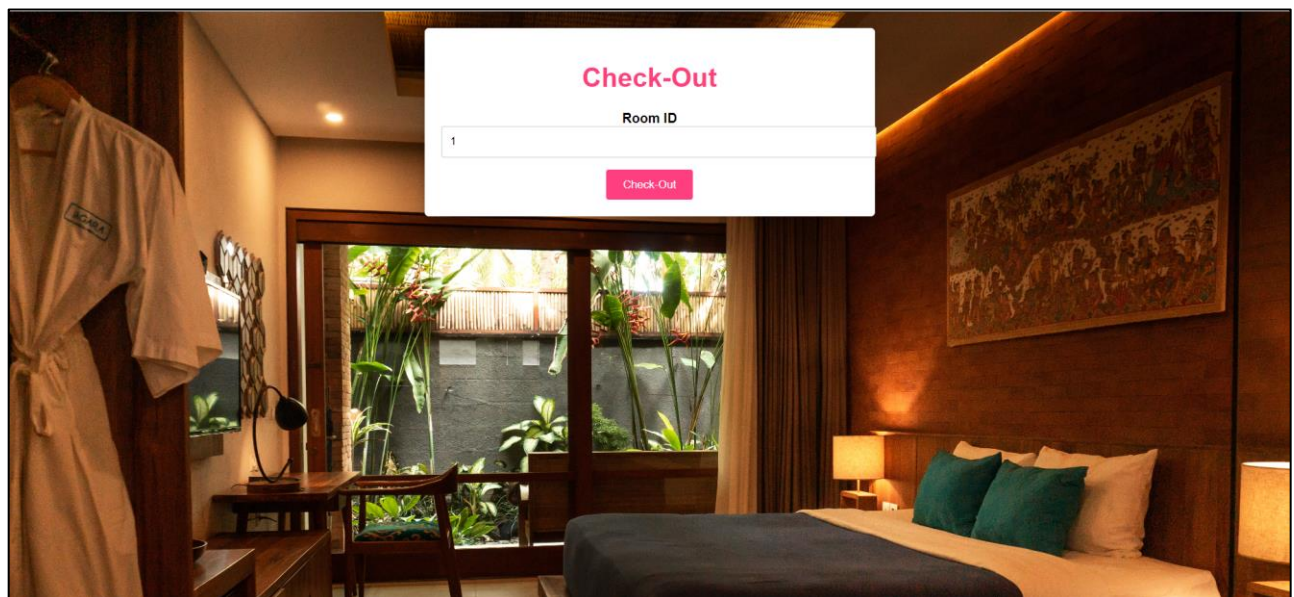
Check-In

Check In Success

Check-In Successful

The guest has been successfully checked in.

Check Out

A white modal form titled "Check-Out" in pink text is centered over the same hotel room background as the Check-In form. The form contains one input field: "Room ID" with the value "1". A pink "Check-Out" button is at the bottom.

Check-Out

Room ID

1

Check-Out

Manager will generate Bill

Quick Stay Pro Bill

Guest Name

priya

Check-In Date

11-10-2023

Check-Out Date

14-10-2023

Room Rate

50000

Generate Bill

After Clicking on Generate it will print this message

Bill Generated Successfully

Your bill has been generated successfully.

Thank you for choosing our services.

Generate Another Bill

Owner Start Page

Welcome to QSP

Please select an option to continue:

[LOGIN](#)[SIGN UP](#)

Owner Sign Up Page

Sign up

viat

viat@mail.com

viat

...


...

1234567890

☒

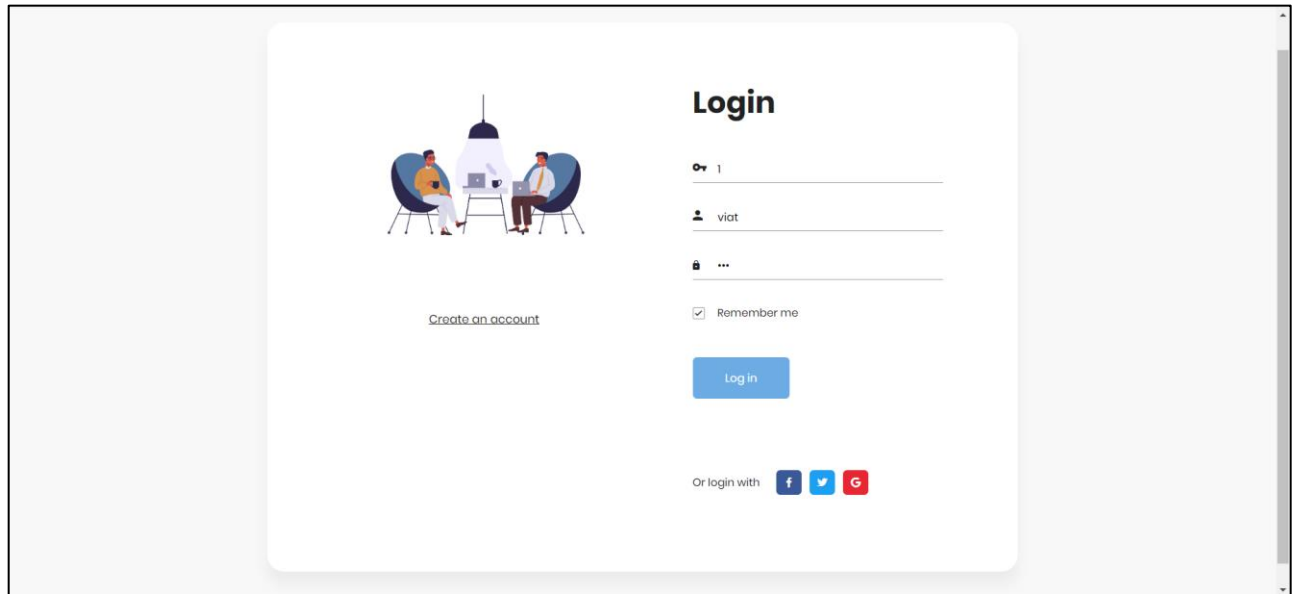
I agree all statements in [Terms of service](#)

Register



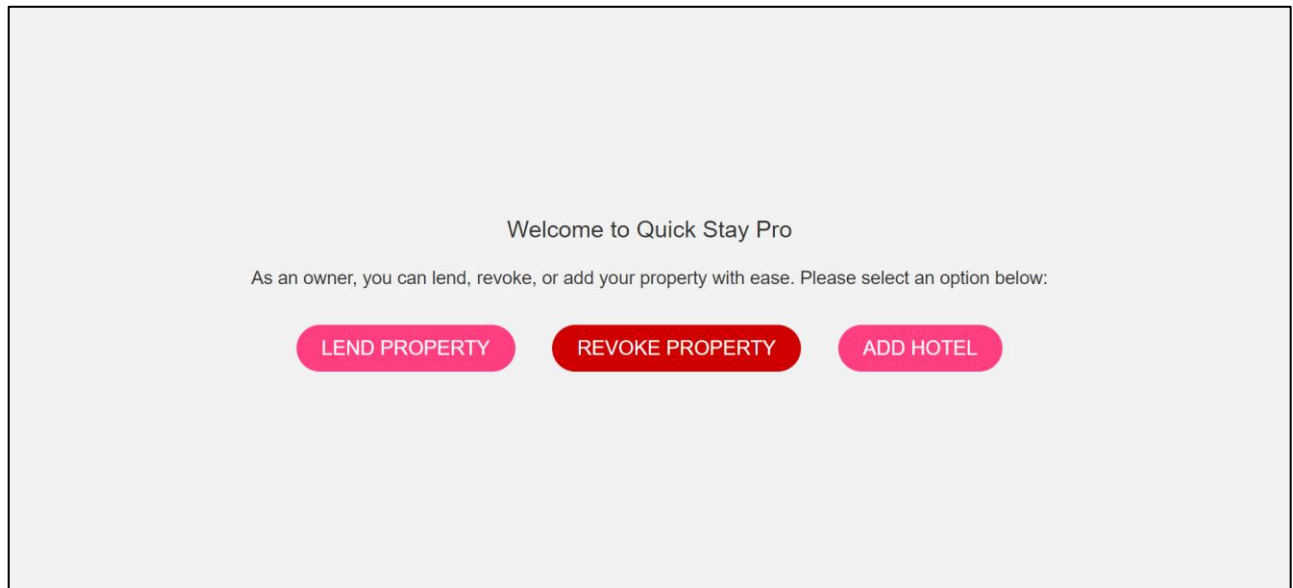
[I am already member](#)

Owner Login Page



A mockup of an owner login page. It features a central white card on a light gray background. On the left side of the card is an illustration of two people sitting in blue chairs, facing each other with a small table between them. To the right of the illustration is the heading "Login". Below the heading are three input fields: the first is labeled "1", the second is labeled "viat", and the third is labeled "...". Below these fields is a checkbox labeled "Remember me". A blue "Log In" button is positioned below the checkbox. At the bottom of the card, there is a link "Create an account" and a section titled "Or login with" followed by three social media icons: Facebook, Twitter, and Google+.

Owner Dash Board



A mockup of an owner dashboard. It has a light gray background. In the center, the text "Welcome to Quick Stay Pro" is displayed. Below this, a message reads: "As an owner, you can lend, revoke, or add your property with ease. Please select an option below:". At the bottom, there are three rounded rectangular buttons: a pink one labeled "LEND PROPERTY", a red one labeled "REVOKE PROPERTY", and a pink one labeled "ADD HOTEL".

Owner Lend Property

Enter Owner and Manager IDs

Owner ID:

Manager ID:

Submit

Owner Revoke Property

Revoke Property

Owner ID:

Manager ID:

Reason for Revoke:

Revoke Property

Approved Owner Add Hotel

Add Hotel

Hotel Name:

Hotel Address:

Email:

Contact Number:

Number of Rooms Available:

Ratings:

Owner Add Room

Welcome to Room Management - Quick Stay Pro

You can add a new room to your hotel by clicking the button below:

Room Details Update

Room Types:

Premium Room ▼

Room Price

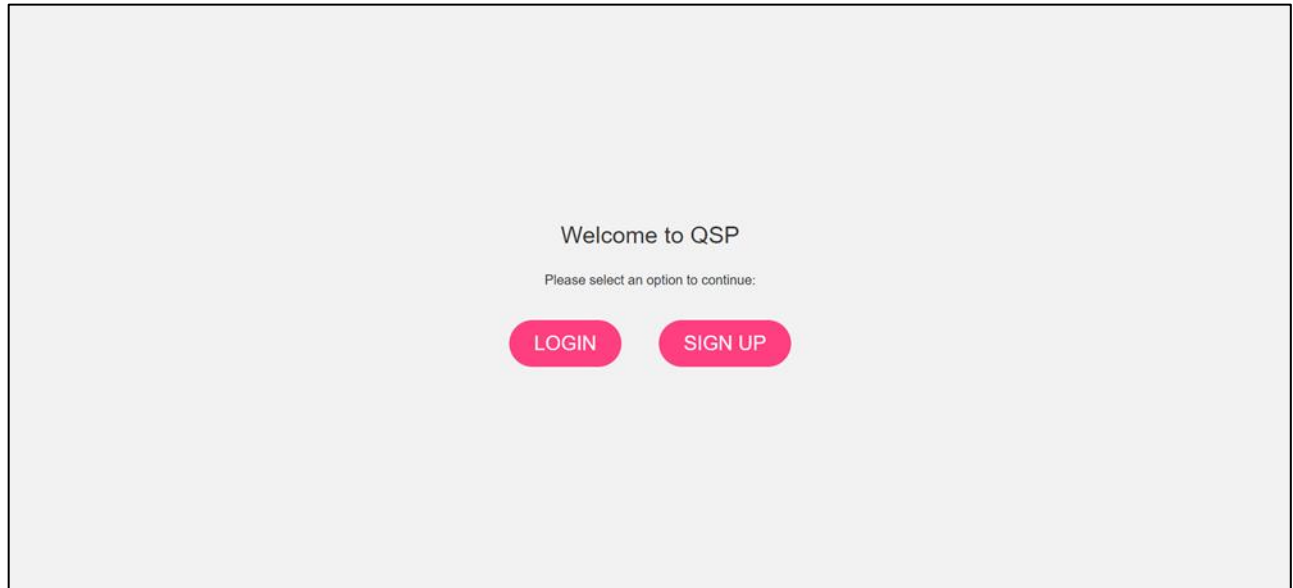
40000

Status:

Available

Submit

User Start Page



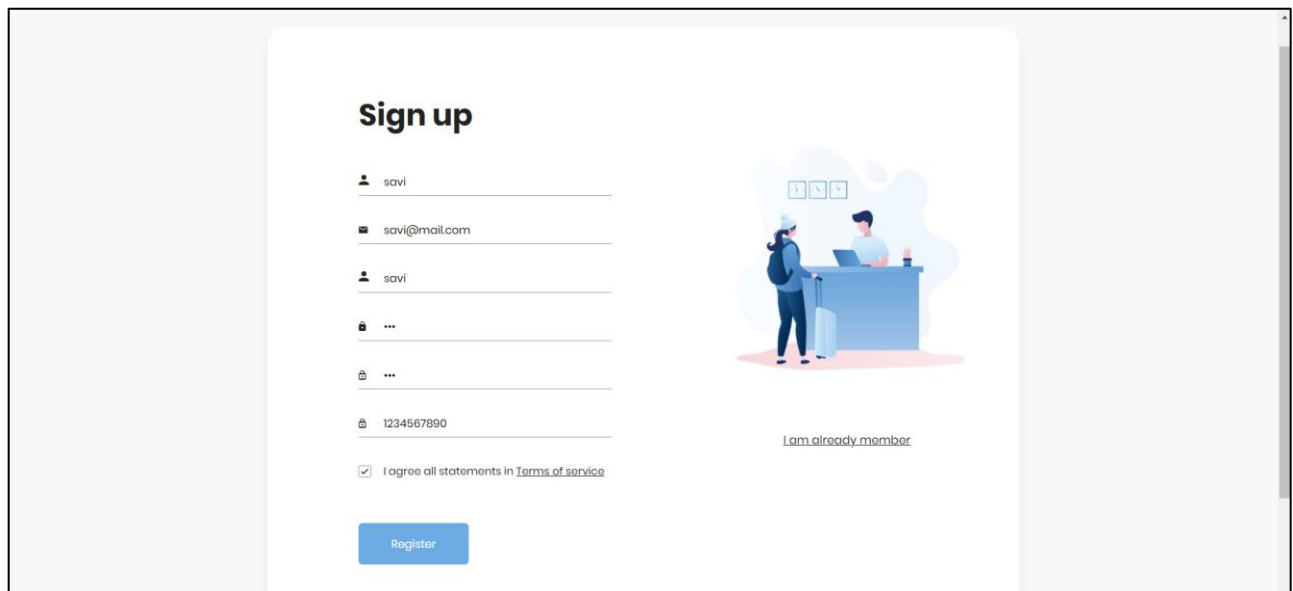
A minimalist user start page with a light gray background. The text is centered and reads: "Welcome to QSP" followed by "Please select an option to continue:". Below this text are two rounded rectangular buttons, one labeled "LOGIN" and one labeled "SIGN UP", both in a vibrant pink color.

Welcome to QSP

Please select an option to continue:

LOGIN SIGN UP

User Sign Up Page



A user sign-up page with a white central card on a light gray background. The card has the heading "Sign up" in bold. It contains several input fields with icons: a person icon for the username "savi", an envelope icon for the email "savi@mail.com", another person icon for the name "savi", a lock icon for a password field with three dots, another lock icon for a second password field with three dots, and a key icon for the phone number "1234567890". Below these fields is a checked checkbox and the text "I agree all statements in [Terms of service](#)". A blue "Register" button is at the bottom left of the card. To the right of the form fields is an illustration of a person with a backpack and a suitcase talking to a staff member at a desk. Below the illustration is a link that says "I am already member".

Sign up

savi

savi@mail.com

savi

...

...

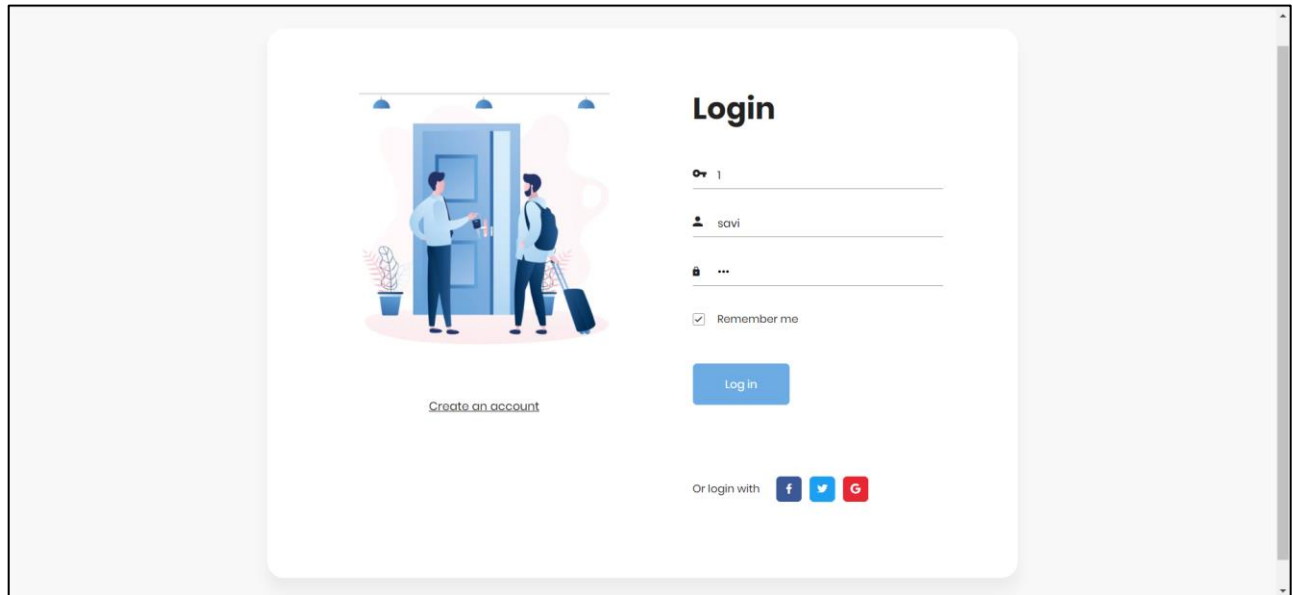
1234567890

☒ I agree all statements in [Terms of service](#)

Register

I am already member

User Login Page



A mockup of a user login page. It features a central white card on a light gray background. On the left side of the card is an illustration of two men standing in front of a blue door; one man is holding a key. Below this illustration is a link that says "Create an account". To the right of the illustration, the word "Login" is displayed in a bold, black font. Below the title are three input fields: the first is labeled with an eye icon and the number "1"; the second is preceded by a person icon and contains the text "savi"; the third is preceded by a lock icon and contains three dots "...". Below these fields is a checkbox labeled "Remember me". A blue "Log in" button is positioned below the checkbox. At the bottom of the card, the text "Or login with" is followed by three social media icons: Facebook, Twitter, and Google+.

Login

1

savi

...

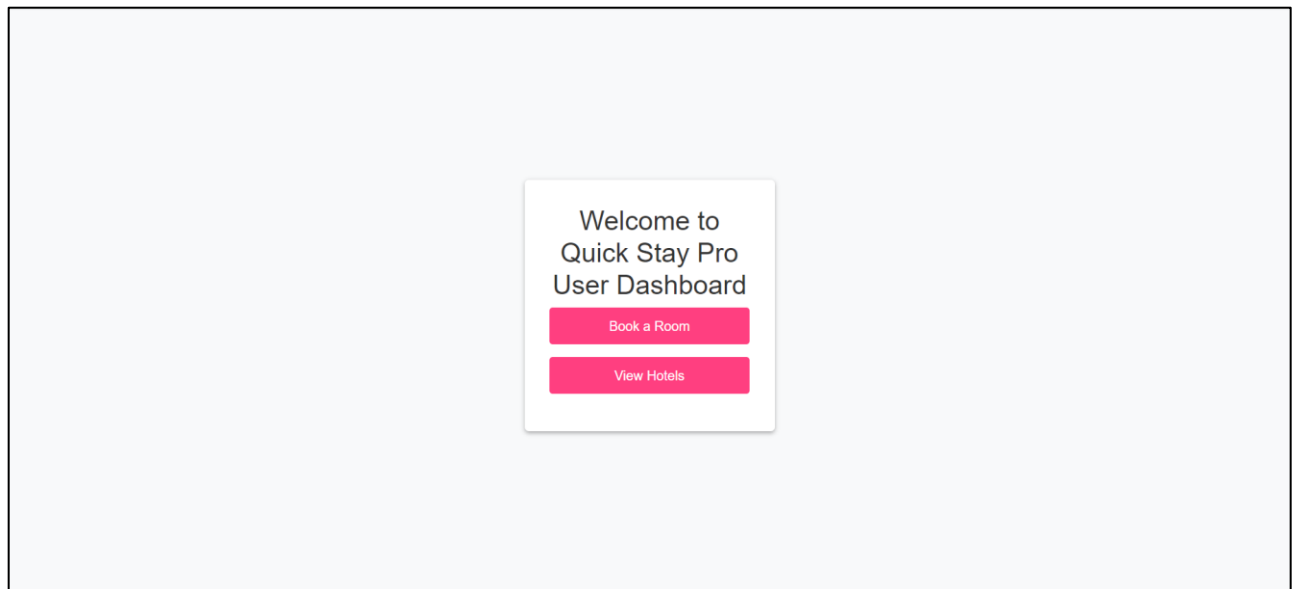
☒ Remember me

Log in

Or login with

f t G

User Dash Boaed



A mockup of a user dashboard. It consists of a large, light gray rectangular area. In the center of this area is a white card. The card contains the text "Welcome to Quick Stay Pro User Dashboard" in a black font. Below this text are two pink buttons: the top one is labeled "Book a Room" and the bottom one is labeled "View Hotels".

Welcome to
Quick Stay Pro
User Dashboard

Book a Room

View Hotels

User Book Room

Guest Information

Guest Name

Number of Guests

Phone Number

Email

Welcome to our Hotel Booking Website

Find the perfect room for your stay!



Room No.: 1

Price: 40000

Room Type: Single Room

Status: Available

Room Booking Details

User ID:
1

Manager ID:
1

Hotel ID:
1

Room ID:
1


Are you sure you want to book the room?

[Click here to book](#)

User Can Also Cancel The Booking

Welcome to our Hotel Booking Website

Find the perfect room for your stay!



Room No.: 1
Price: 40000
Room Type: Single Room
Status: Booked

[Booked](#) [Cancel](#)

Room Booking Details

User ID:

Hotel ID:

Room ID:

Are you sure you want to book the room?

[Click here to cancel](#)

User View All Hotel

Hotel List

ID	Name	Address	Email	Contact No	Rating	Status	Action
1	Taj	Mumbai	taj@mail.com	1234560987	5	Authorized	Book Room

User Click On Book Room

Guest Information

Guest Name

Priya

Number of Guests

2

Phone Number

1234554321

Email

priya@mail.com

Submit

Welcome to our Hotel Booking Website

Find the perfect room for your stay!



Room No.: 1

Price: 40000

Room Type: Single Room

Status: Available

[Book Here](#)

Room Booking Details

User ID:

Hotel ID:

Room ID:

Are you sure you want to book the room?

[Click here to cancel](#)