



Walmart Sales Dashboard

Quantity

Category

☐ Accessories

Quantity

12K

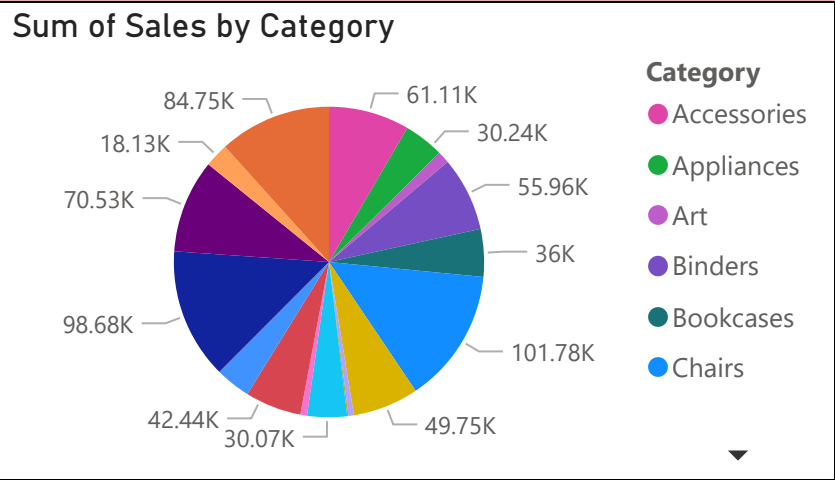
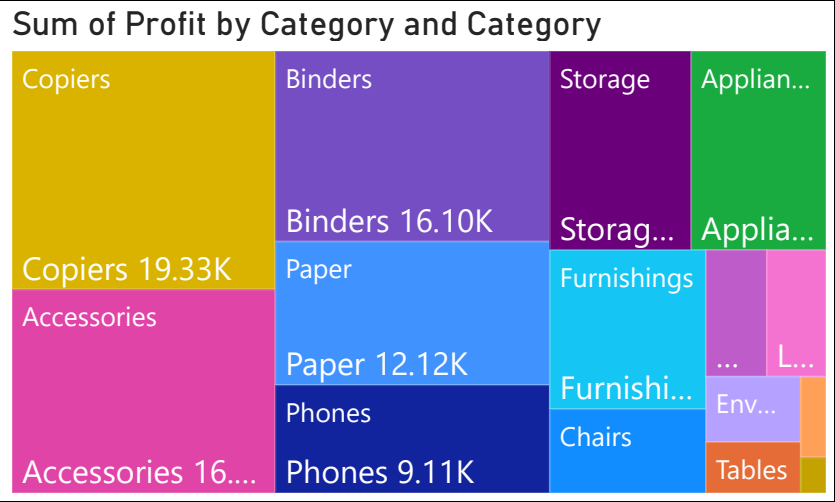
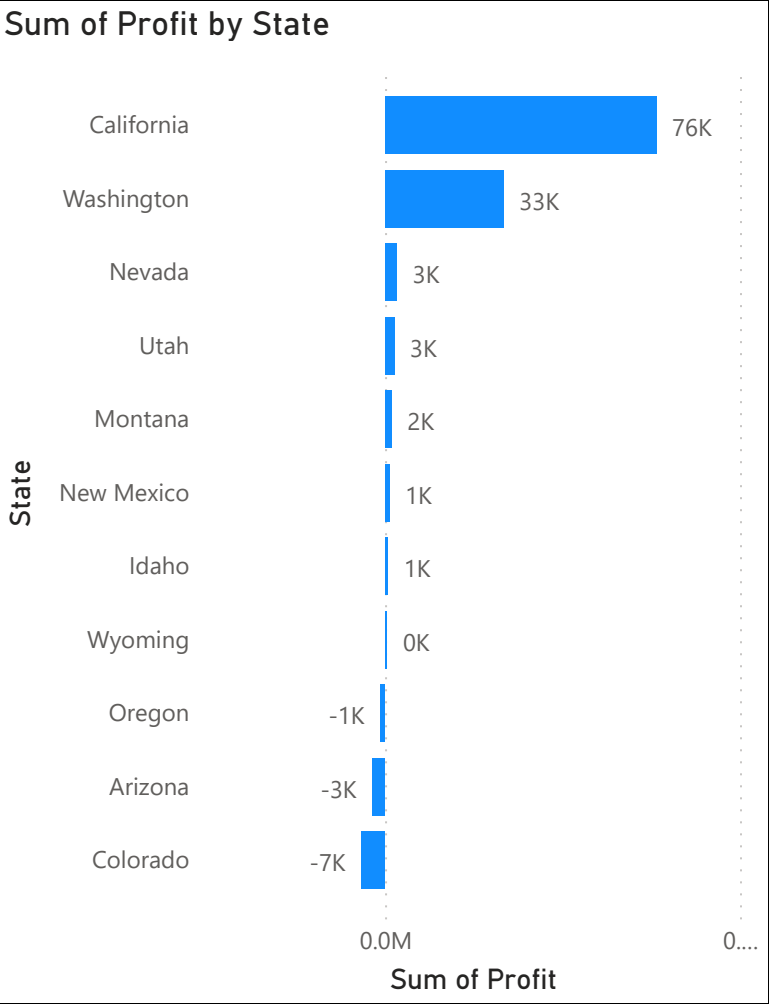
Total Profit

108K

Total Sales

725K

Sum of Profit by State				
California	76381.3871	Washington	33402.6517	Nevada 3316.7659
		Utah 2546.5335		Montana



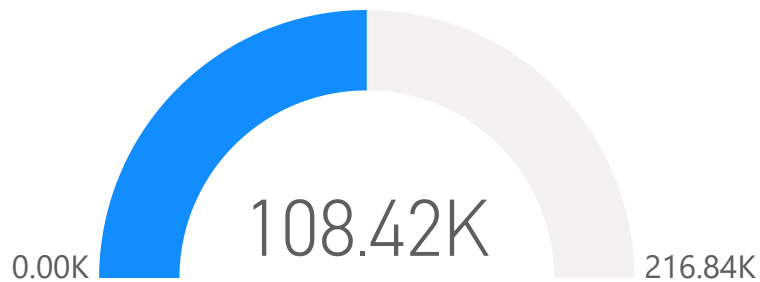
Product Name	Sum of Sales
Zipper Ring Binder Pockets	27.46
Zebra Zazzle Fluorescent Highlighters	18.24
Zebra GX420t Direct Thermal/Thermal Transfer Printer	5,521.88
Zebra GK420t Direct Thermal/Thermal Transfer Printer	703.71
XtraLife ClearVue Slant-D Ring Binders by Cardinal	12.54
XtraLife ClearVue Slant-D Ring Binder, White, 3"	82.21
X-Rack File for Hanging Folders	33.87
Xerox Color Copier Paper, 11" x 17", Ream	365.44
Xerox Blank Computer Paper	99.90
Xerox 4200 Series MultiUse Premium Copy Paper (20Lb. and 84 Bright)	41.18
Total	7,25,457.82

At 76,381.39, California had the highest Sum of Profit and was 1,270.08% higher than Colorado, which had the lowest Sum of Profit at -6,527.86.

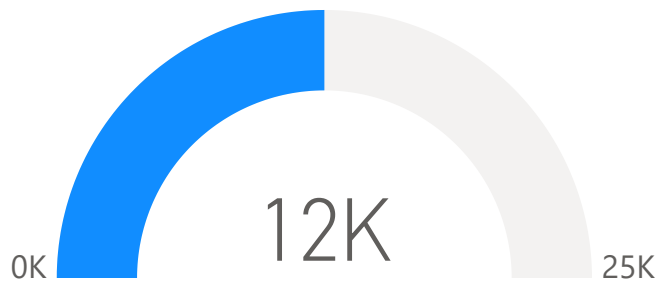
California accounted for 58.44% of Sum of Profit.

Across all 11 State, Sum of Profit ranged from -6,527.86 to 76,381.39

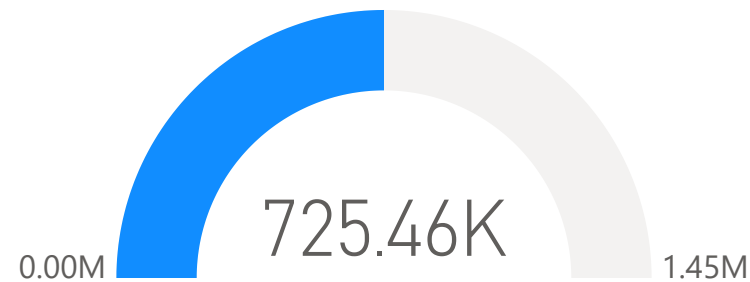
Sum of Profit



Sum of Quantity



Sum of Sales



Sum of Profit and First City by State and Category

● Accessor... ● Applian... ● Art - Su... ● Binders ... ● Bookca... ● Chairs -... ● Copiers ... ● Envelop... ● Fastene... ● Furnishi... ● Accessor... ● Applian... ● Art - Fir... ● Binders ...

Washington

4,263.27

+1231.57 %

+620.32 %

State

Accessories - Sum of Profit

