



Overall



Vehicle Type



Revenue



Cancellation



Ratings

Date

01-07-2024



31-07-2024



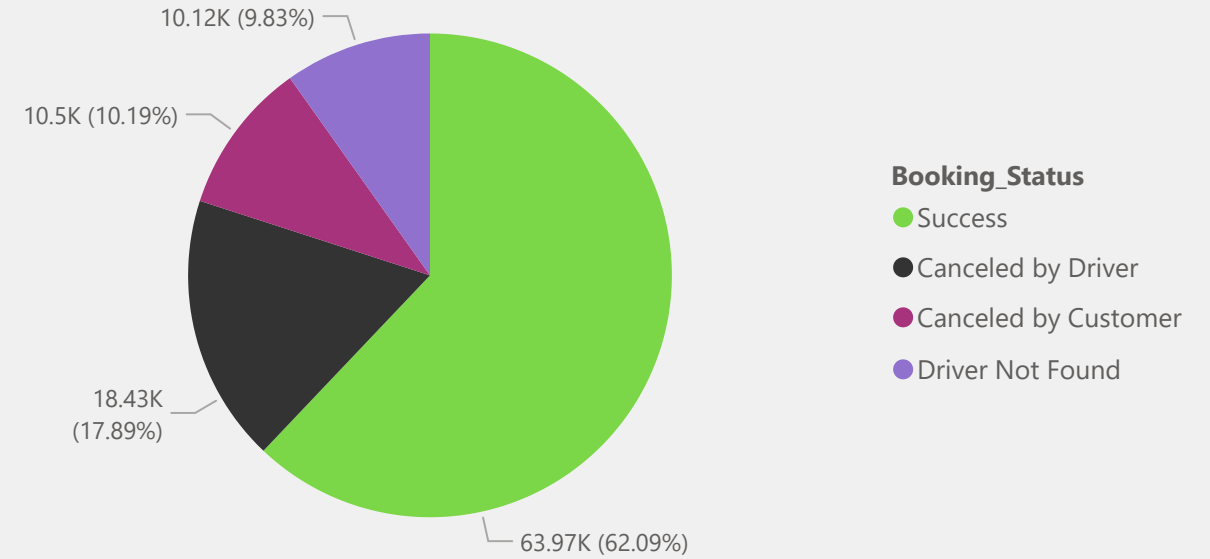
Total Bookings

103024

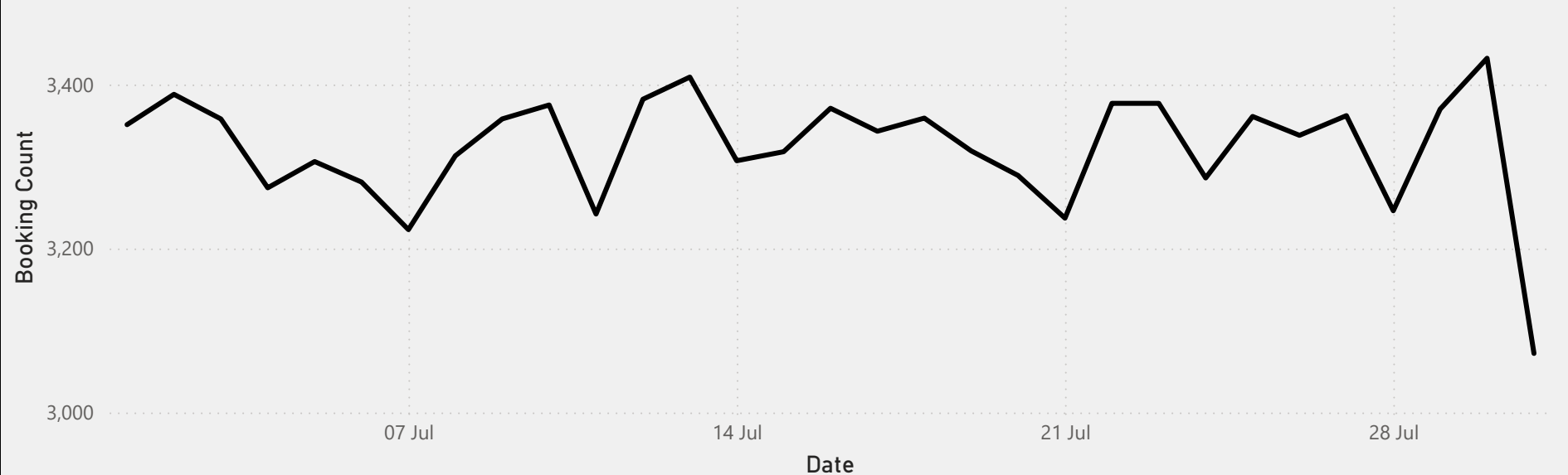
Total Bookings Value

35M

Booking Status Breakdown



Ride Volume Over Time





Overall



Vehicle Type



Revenue



Cancellation





Ratings

01-07-2024



31-07-2024



Vehicle Type	Total Booking Value	Success Booking Value	Avg. Distance Travelled	Total Distance Travelled
 Prime Sedan	8.30M	5.22M	25.01	235K
 Prime SUV	7.93M	4.88M	24.88	224K
 Prime Plus	8.05M	5.02M	25.03	227K
 Mini	7.99M	4.89M	24.98	226K
 Auto	8.09M	5.05M	10.04	92K
 Bike	7.99M	4.97M	24.93	228K
 E-Bike	8.18M	5.05M	25.15	231K



Overall



Vehicle Type



Revenue

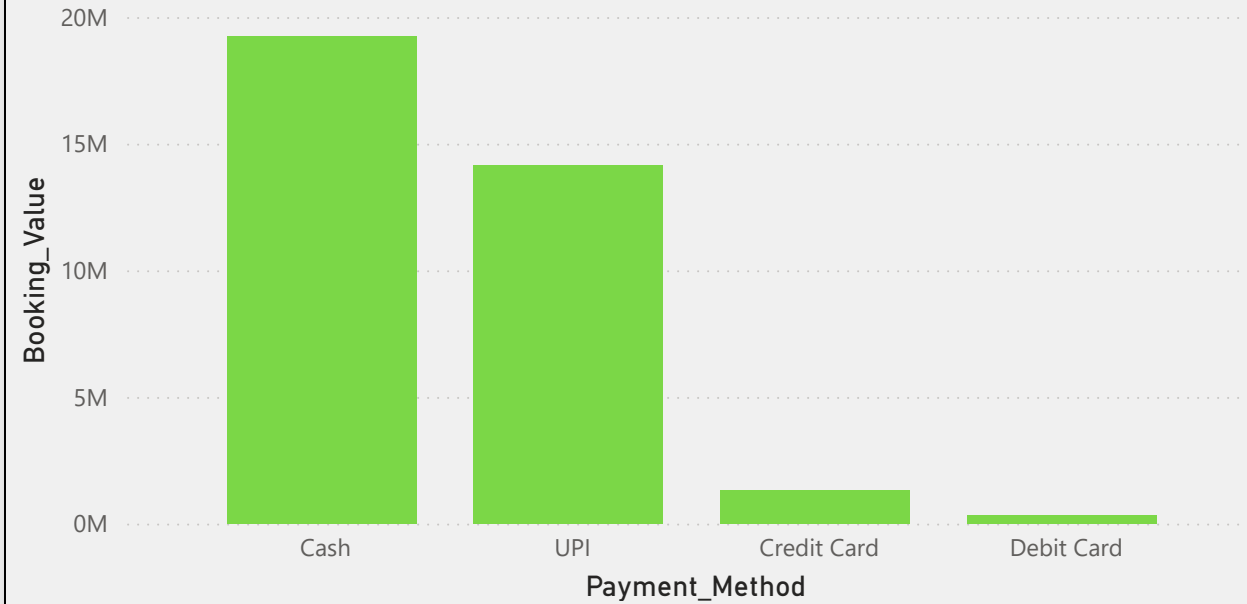


Cancellation



Ratings

Revenue By Payment Method



Date

01-07-2024



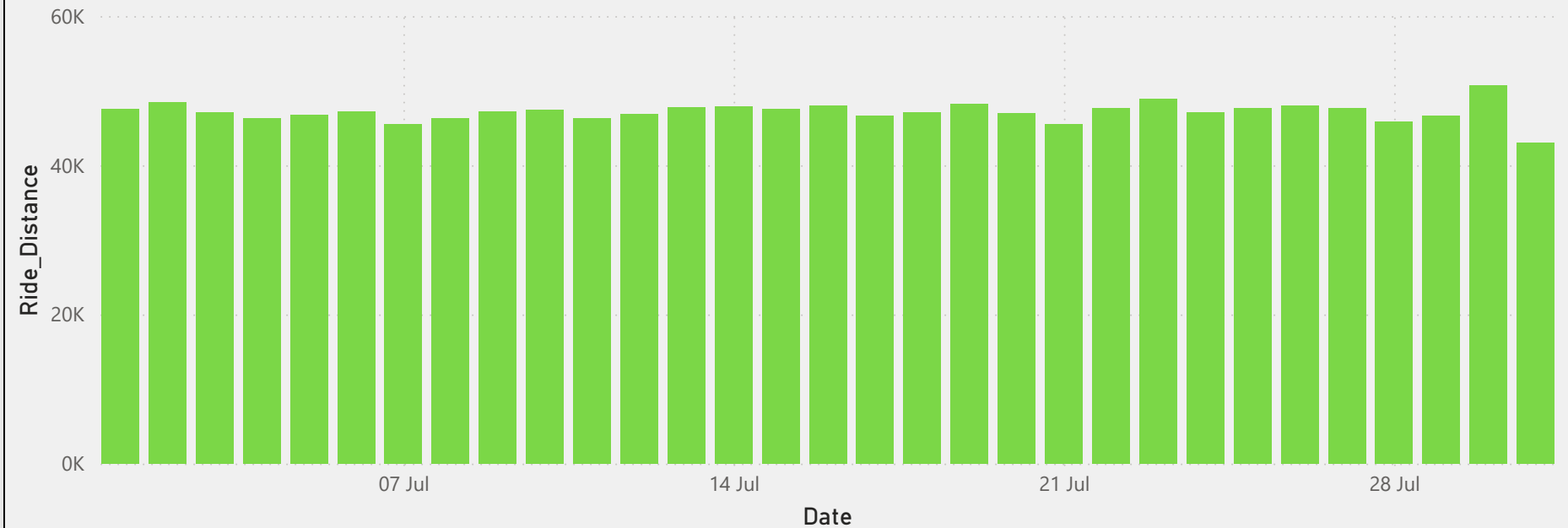
31-07-2024



Top 5 Customer

Customer_ID	Sum of Booking_Value
CID785112	8025
CID308763	6281
CID734557	6177
CID353074	6110
CID836942	6019
Total	32612

Revenue By Payment Method





Overall



Vehicle Type



Revenue



Cancellation



Ratings

Date

01-07-2024



31-07-2024



Total Bookings

103024

Successful Bookings

63967

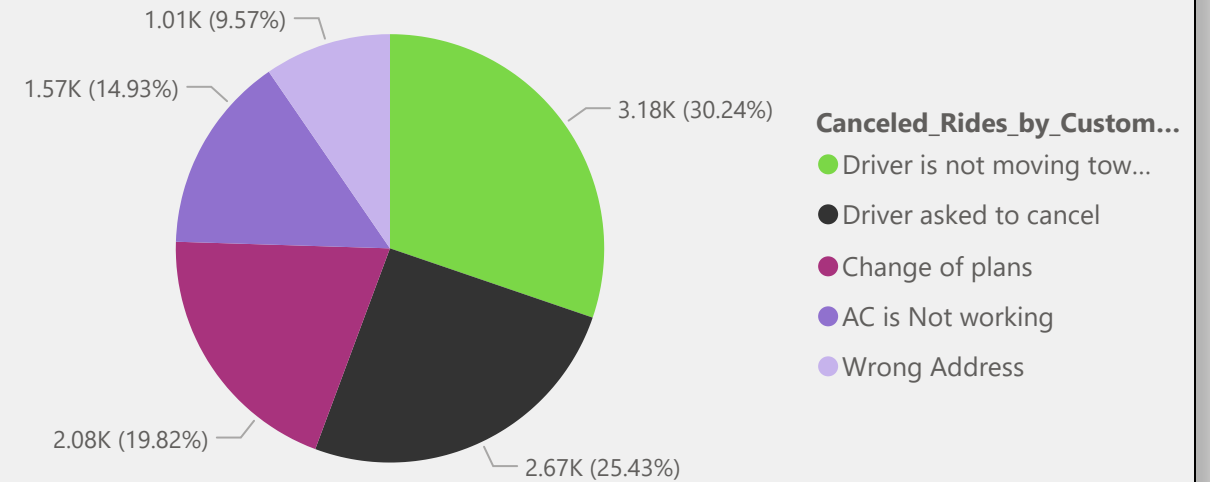
Canceled Bookings

28933

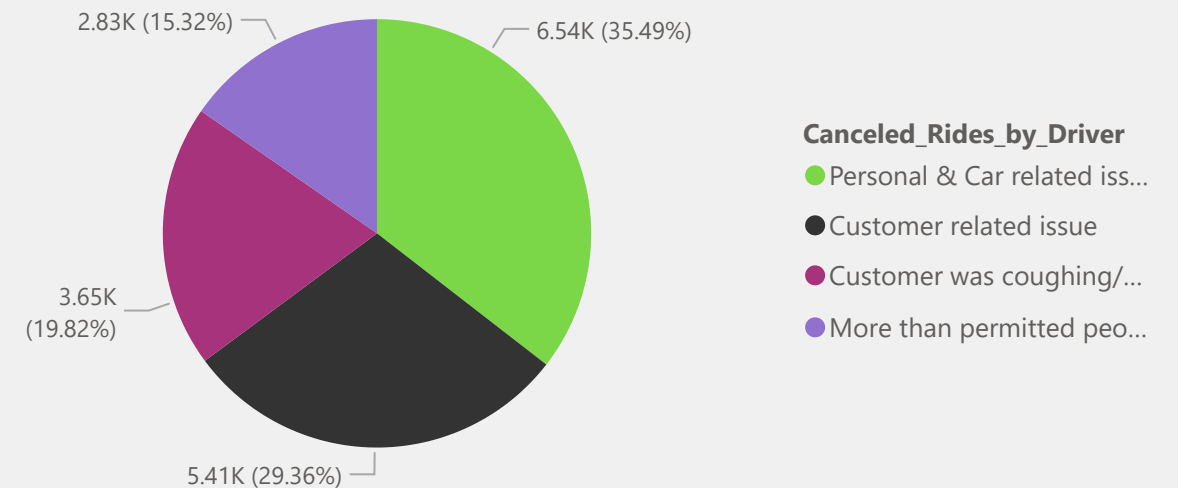
Canceled Bookings

28.08%

Cancelled Rides By Customers



Cancelled Ride By Drivers





Overall



Vehicle Type



Revenue







Cancellation










Ratings

Driver Rating

						
Prime Sedan	Prime SUV	Prime Plus	Mini	Auto	Bike	E-Bike
3.99	4.01	4.00	3.99	4.00	3.98	4.01

Customer Rating

						
Prime Sedan	Prime SUV	Prime Plus	Mini	Auto	Bike	E-Bike
4.00	4.00	4.01	4.00	4.00	3.99	3.99