

SuperStore Sales Dashboard

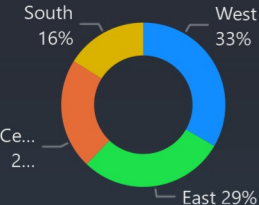
Central

East

South

West

Sum of Sales by Region



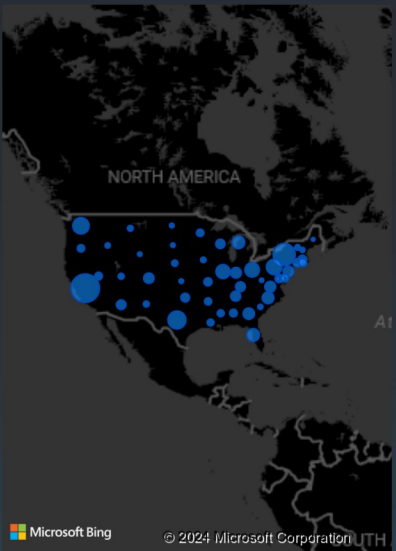
Sales
1.57M

Profit
175K

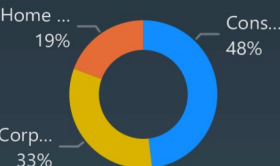
Quantity
22K

Average Days
4

Sum of Profit and Sum of Sales by State

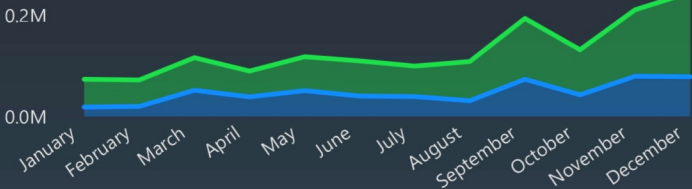


Sum of Sales by Segment



Monthly Sales by YoY

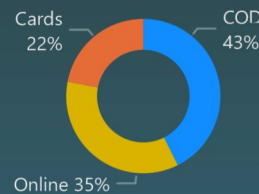
Year ● 2019 ● 2020



Sales by Ship Mode

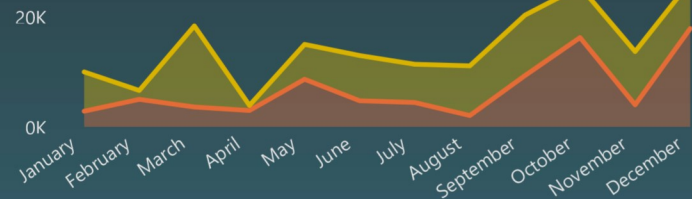


Sum of Sales by Payment Mode




Monthly Profit by YoY

Year ● 2019 ● 2020



Sales by Category



Sales by Sub-Category

