



Force Motors Stock Data Analysis (2019-2024)

AVG Closing Price

\$1.70K

Median Closing Price

\$1.26K

Max Closing Price

\$9.95K

Min Closing Price

\$621.75

Max Volume / Day

4M

MoM Volume

2.22M✓

Goal: 1.45M (+53.66%)

Min Monthly Closing

\$7,540.95✓

Goal: 5,859.65 (+28.69%)

Max Monthly Closing

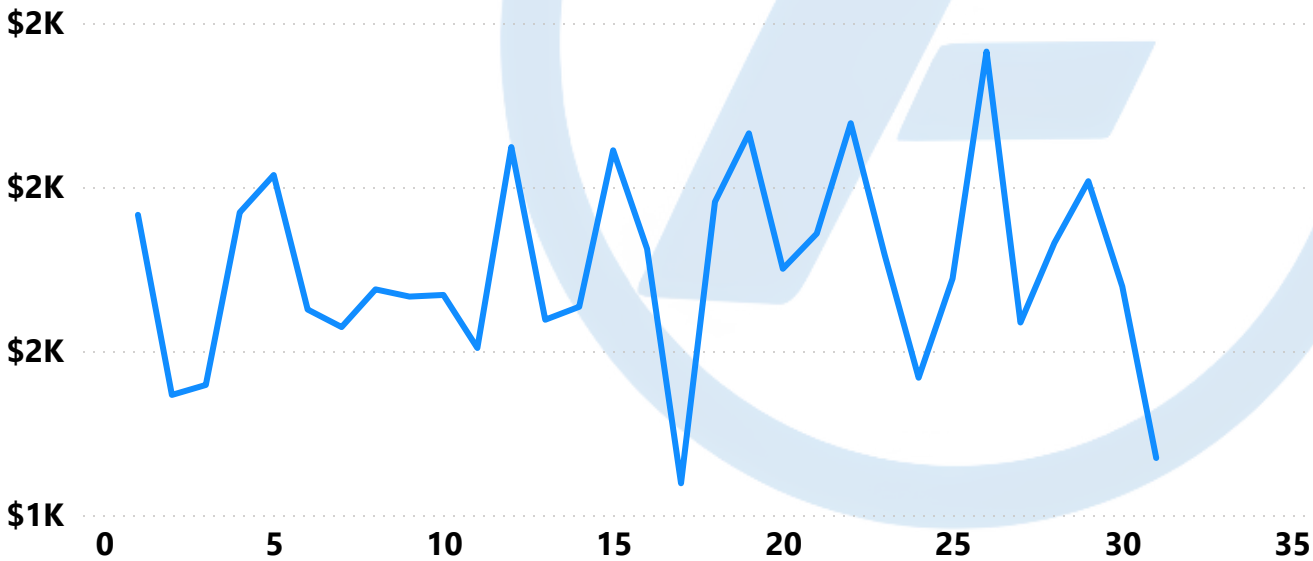
\$9,949.30✓

Goal: 7,275.50 (+36.75%)

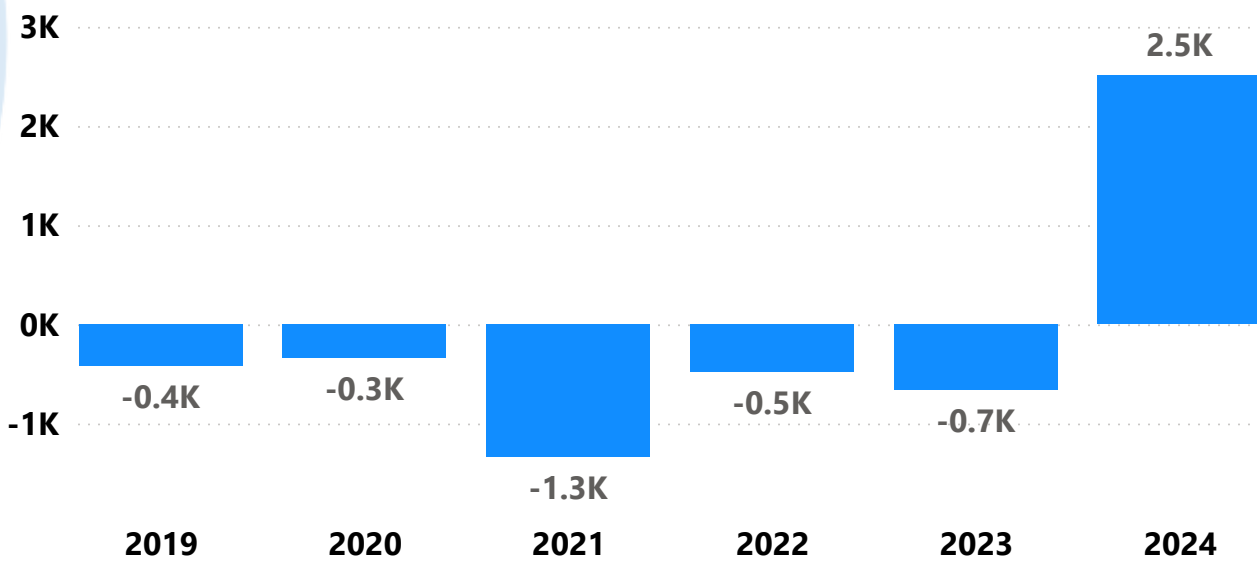
19-08-2019

30-04-2024

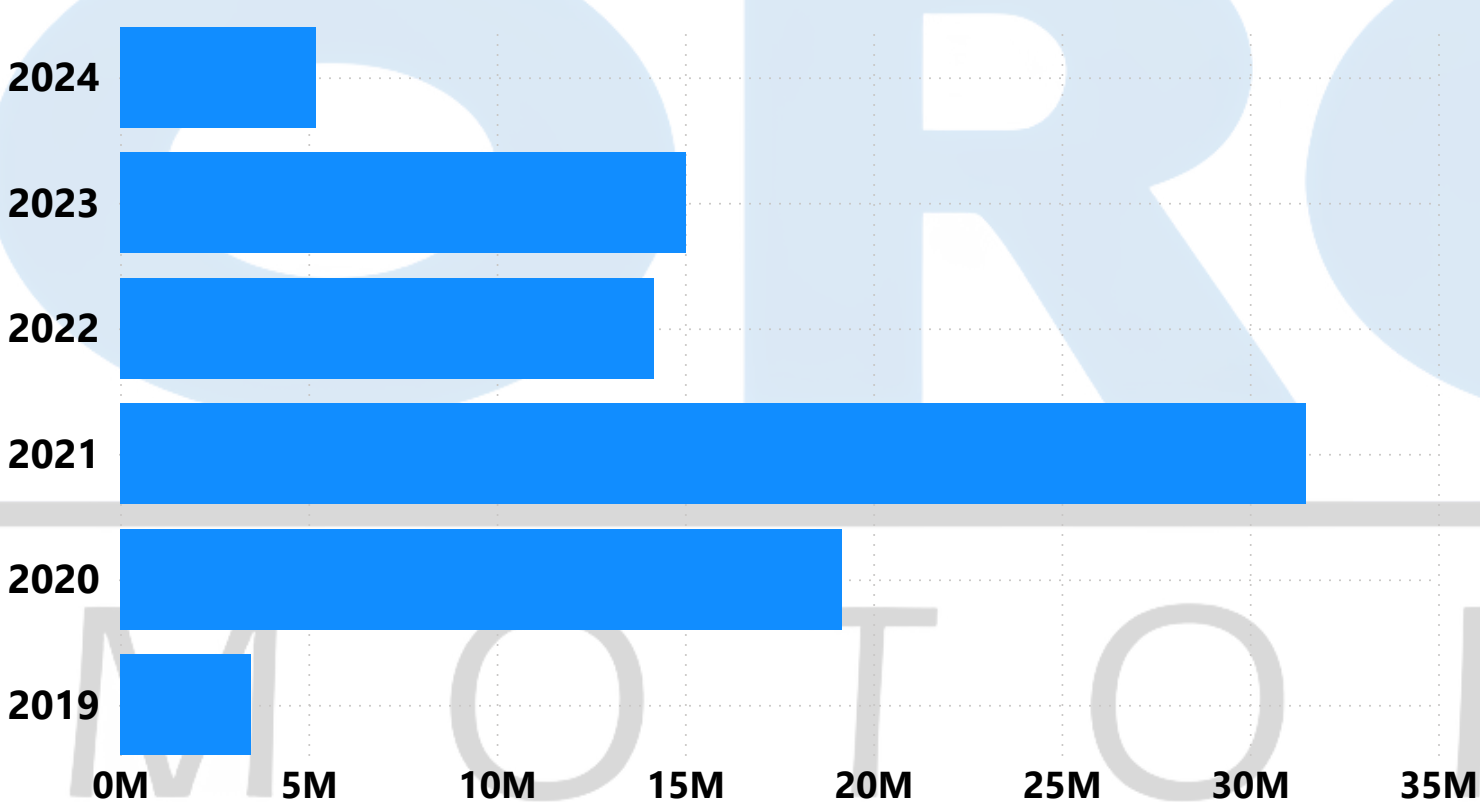
Closing Price Trend



Yearly Returns



Volume Spikes



AVG Daily Return

Month	2019	2020	2021	2022	2023	2024
January		2.16	-5.34	-4.86	-0.47	
February		-7.18	-3.24	-10.16	-11.30	111.66
March		-10.90	-12.45	-5.92	-2.84	12.43
April		6.39	-5.33	10.47	6.73	19.36
May		-1.70	-1.99	-7.17	9.44	
June		-1.47	-5.57	-5.39	37.03	
July		-6.28	8.75	-4.67	-18.95	
August	-2.21	3.86	-12.60	13.90	-5.42	
September	-7.12	-3.68	-3.63	-4.02	-15.99	
October	-4.79	-4.85	-8.30	3.09	-31.59	
November	-7.24	3.23	-9.29	5.31	0.00	
December	-8.88	1.05	-5.60	11.00	0.00	