



Revenue Analysis View



AtliQ Hospitality Analysis



Booking Analysis View

Last refresh date  
05 August 2024

RevPAR - Revenue Per Available Room | DSRN - Daily Sellable room nights | ADR- Average daily rate | DBRN - Daily booked room night | DURN - Daily utilized room nights



Revenue  
₹ 581.93M✓  
LM: (Blank)  
(+Infinity%)

Occupancy%  
58.55%✓  
LM: (Blank)  
(+Infinity%)

ADR  
12.68K✓  
LM: (Blank)  
(+Infinity%)

RevPAR  
7.43K✓  
LM: (Blank)  
(+Infinity%)

DSRN  
2.53K✓  
LM: (Blank)  
(+Infinity%)

Avg\_Rating  
3.63✓  
LM: (Blank)  
(+Infinity%)

No data available for last month

category

room\_class

City

Jul

Jun

May

Week\_no

All

City

All

Platform

All

Room\_Class

All

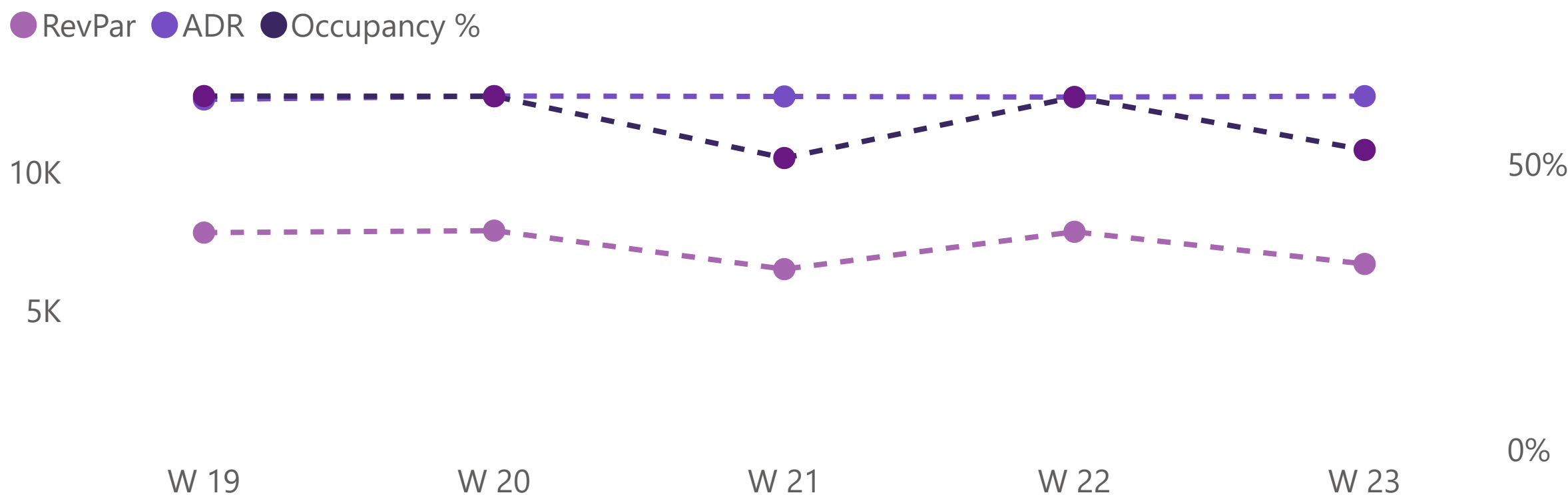
Category

All

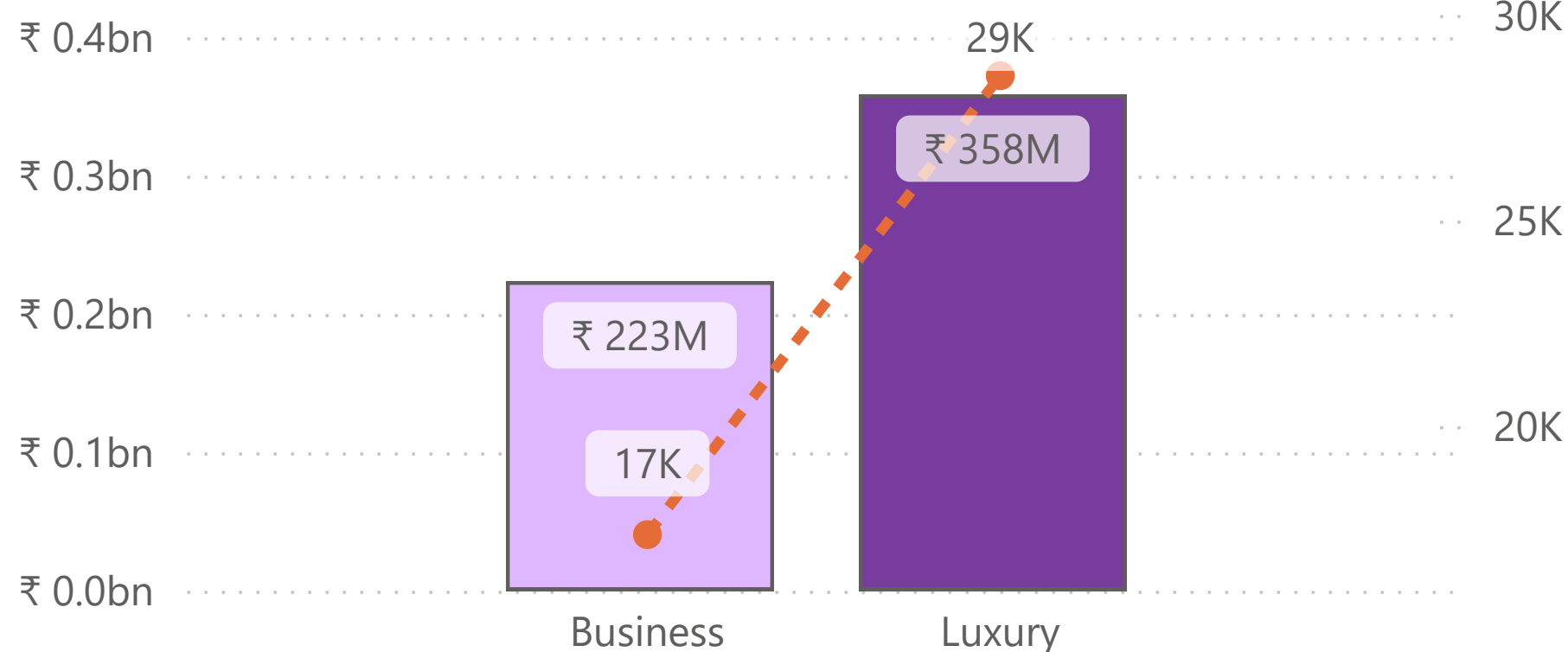
Day\_Type

All

### Trend By Key Metrics



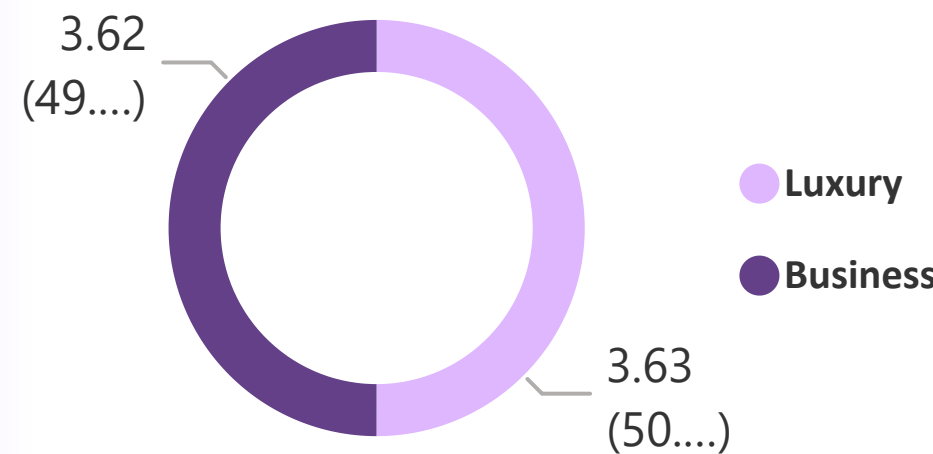
### Revenue and Occupancy by category



### Property By Key Metrics

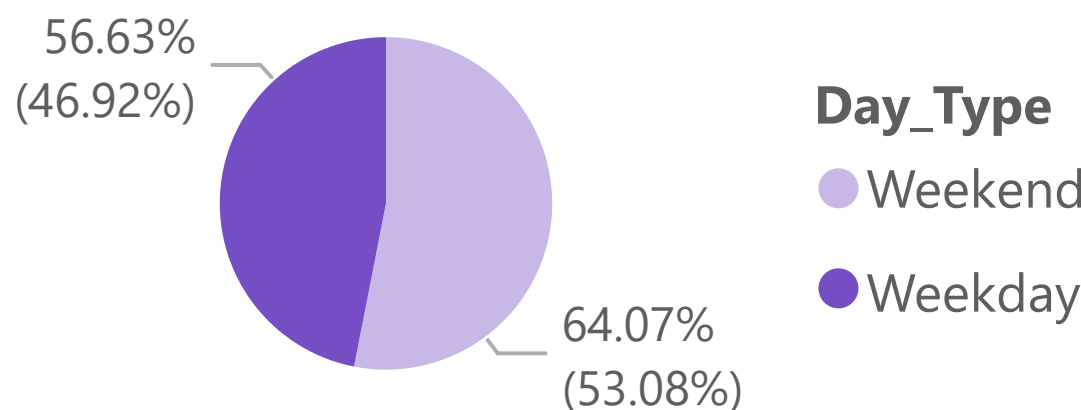
property_name	Revenue	Occupancy %	RevPar	Total Booking	ADR	DSRN	DBRN	DURN	Realisation %	Cancellation %	Avg rating
Atliq Seasons	₹ 22.38M	44.86%	7441	1349	16.59K	97.00	43.52	30.94	71.1%	24.09%	2.3
Atliq Grands	₹ 72.72M	53.45%	6664	5832	12.47K	352.00	188.13	131.77	70.0%	24.67%	3.1
Atliq Exotica	₹ 108.67M	57.86%	7878	7982	13.61K	445.00	257.48	181.03	70.3%	24.64%	3.6
Atliq Bay	₹ 88.13M	59.02%	7143	7282	12.10K	398.00	234.90	161.16	68.6%	25.65%	3.7
Atliq City	₹ 97.71M	60.35%	7399	7970	12.26K	426.00	257.10	181.77	70.7%	24.69%	3.7
Atliq Palace	₹ 103.39M	60.62%	7792	8043	12.85K	428.00	259.45	179.32	69.1%	25.44%	3.8
Atliq Blu	₹ 88.94M	62.69%	7510	7424	11.98K	382.00	239.48	167.45	69.9%	24.70%	3.9
Total	₹ 581.93M	58.55%	7426	45882	12.68K	2,528.00	1,480.06	1,033.45	69.8%	24.95%	3.6

### Avg rating by category

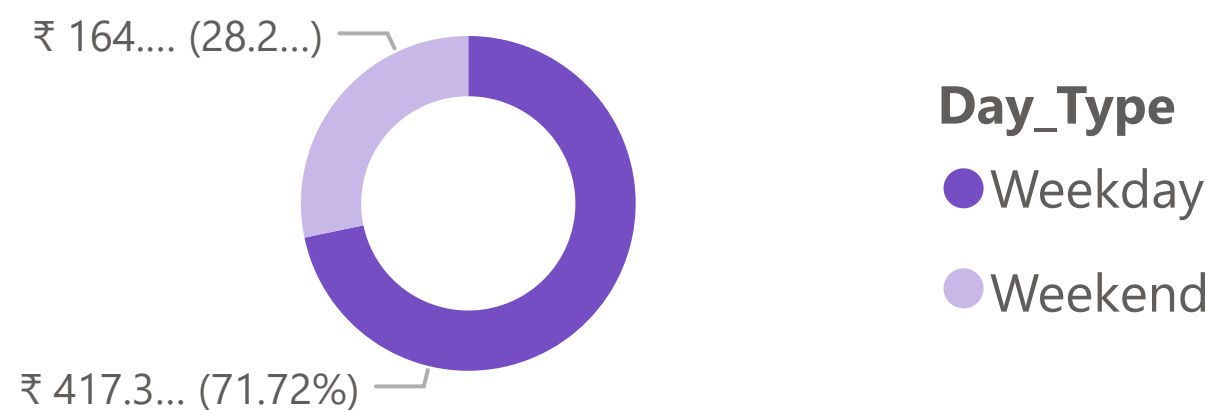


Day_Type	RevPar	Occupancy %	ADR	Realisation %
Weekday	7178	56.63%	12,676.03	69.8%
Weekend	8137	64.07%	12,701.44	70.0%
Total	7426	58.55%	12,683.20	69.8%

### Occupancy % by Day\_Type



### Revenue by Day\_Type





**Total Booking**  
**45.88K✓**  
LM: (Blank)  
(+Infinity%)

**Total Capacity**  
**78.37K✓**  
LM: (Blank)  
(+Infinity%)

**DURN**  
**1.03K✓**  
LM: (Blank)  
(+Infinity%)

**DBRN**  
**1.48K✓**  
LM: (Blank)  
(+Infinity%)

**Realisation %**  
**69.8%✓**  
LM: (Blank)  
(+Infinity%)

**Cancel Booking**  
**24.95%!**  
LM: (Blank)  
(-Infinity%)

Jul Jun **May**

Week\_no

All

City

All

Platform

All

Room\_Class

All

Category

All

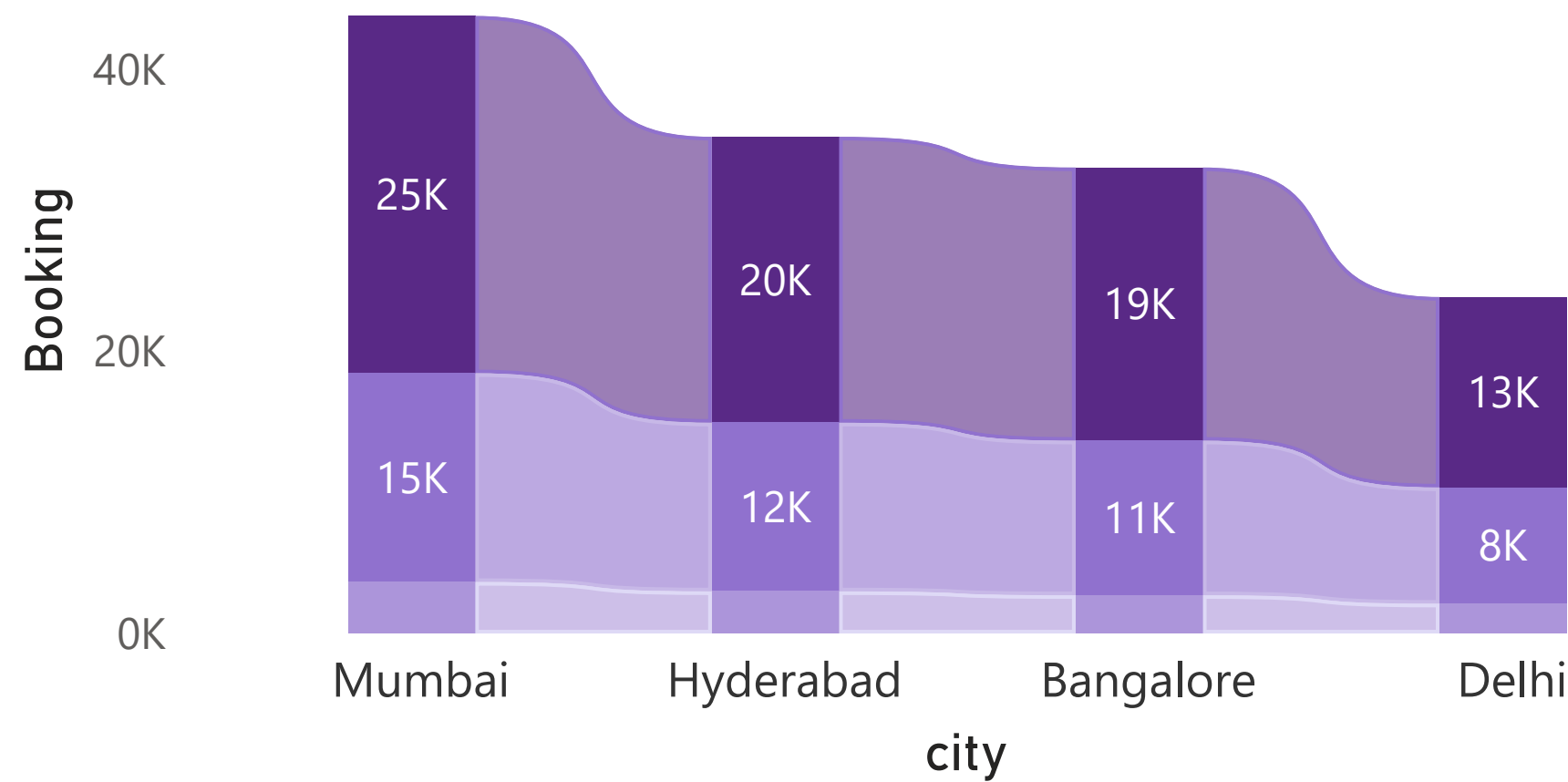
Day\_Type

All

No data available for last month

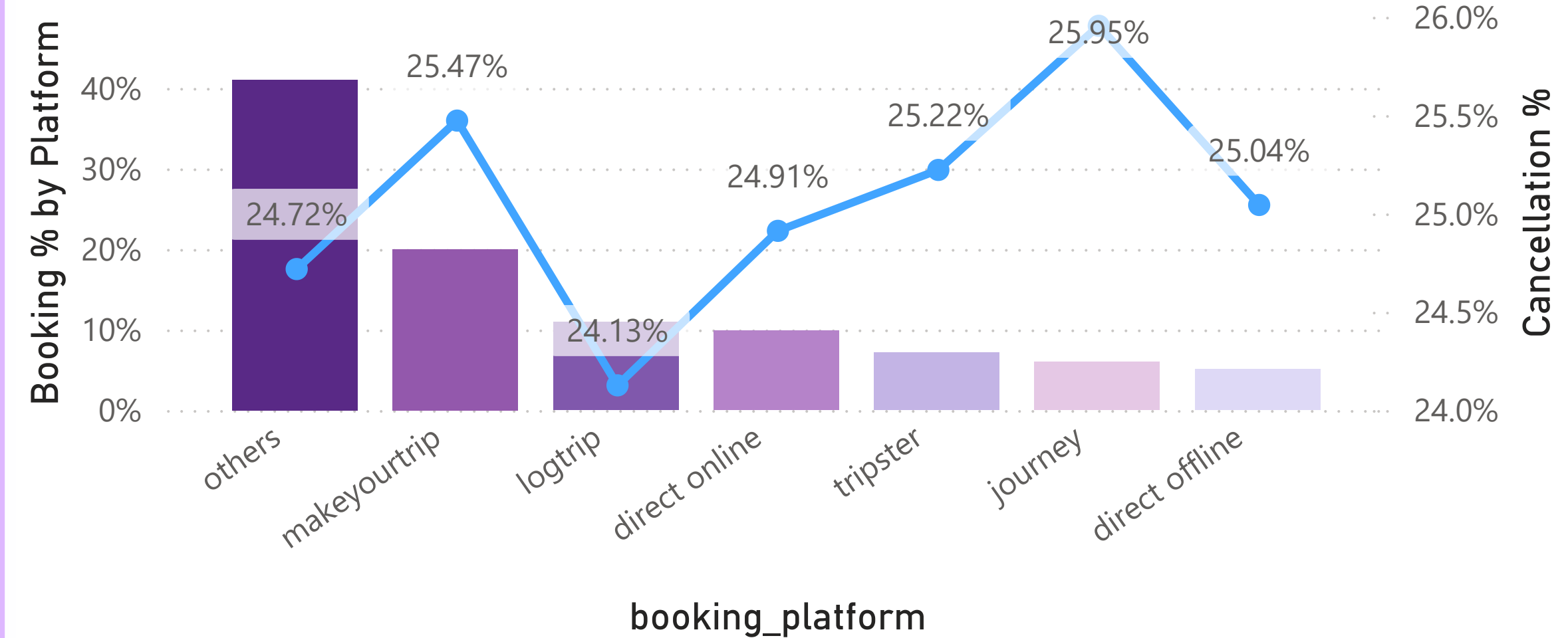
### Booking Status by City

● Total capacity ● Total Successful Booking ● Total cancelled booking



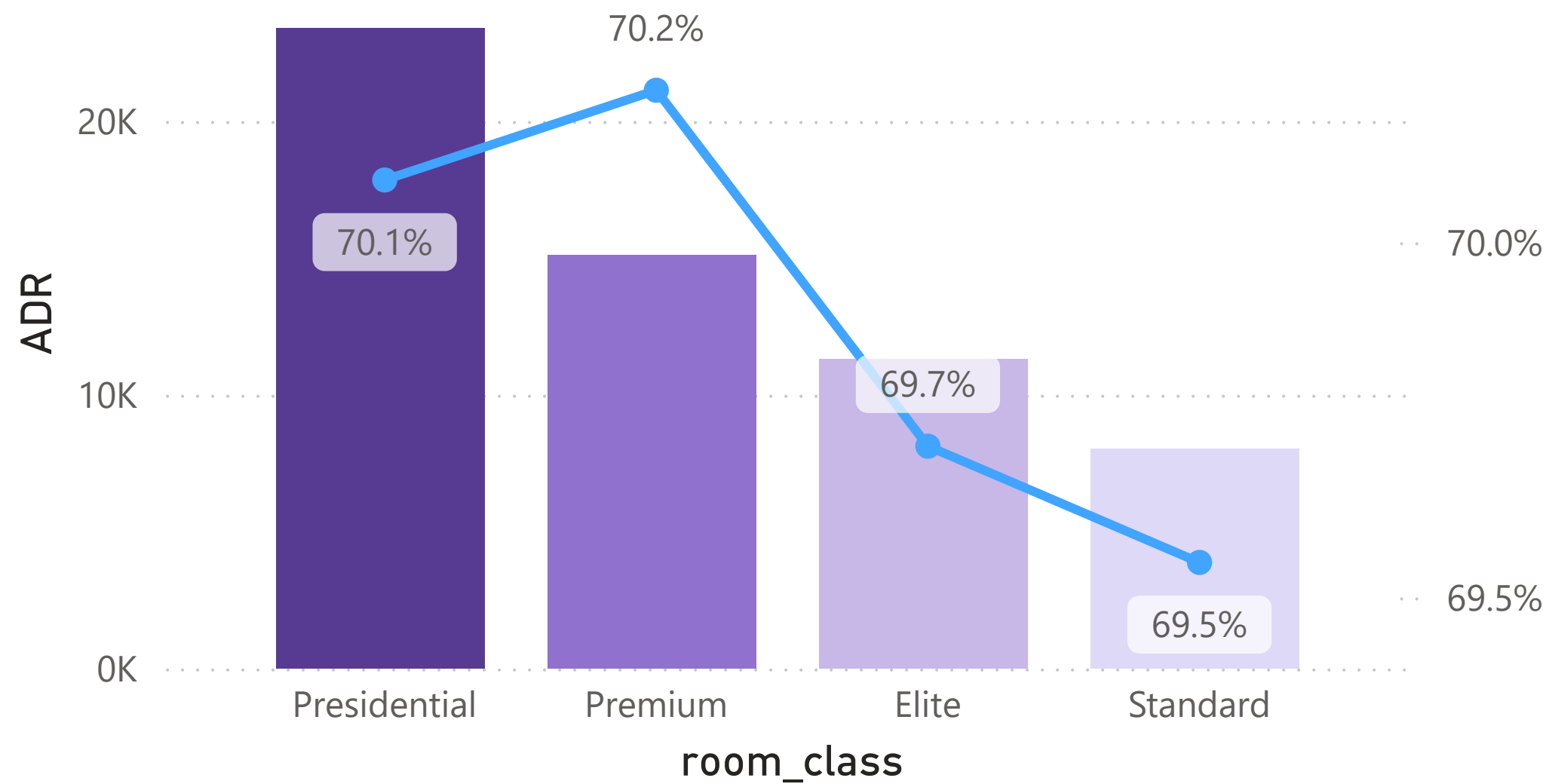
### Platform Booking

● Booking % by Platform ● Cancellation %



### ADR and Realisation % by Room\_Class

● ADR ● Realisation %



### Trend By Booking

● Total Successful Booking ● Cancellation %

