

Credit Card Transaction Report

Income Group

Low Medium High

Gender

F M

Card Category

Blue Gold Platinum Silver

Revenue

11M

Total Trx Amount

46M

Total Interest

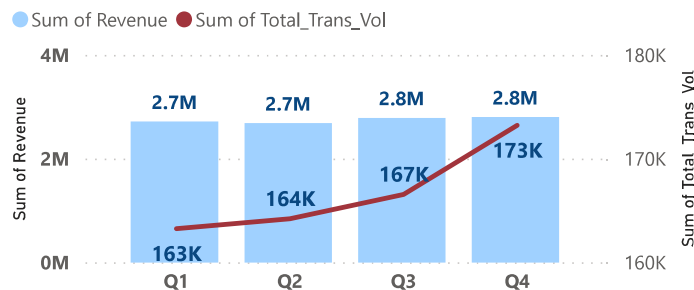
8M

Trx Count

667K

Card_Category	Revenue	Transaction Amount	Interest Earned
Blue	9347863	37840749	66,14,173
Silver	1011513	4647596	8,21,923
Gold	442320	2091362	3,84,755
Platinum	182294	953314	1,61,629
Total	10983990	45533021	79,82,480

QTR Revenue and Total trx. count



Quarter

Q1

Q2

Q3

Q4

Week_Start_Date

☐ 01-01-2023

☐ 01-10-2023

☐ 02-04-2023

☐ 02-07-2023

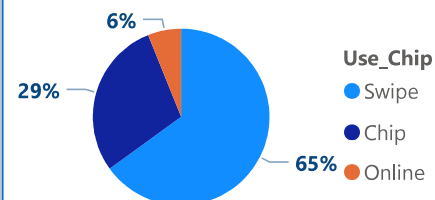
☐ 03-09-2023

☐ 03-12-2023

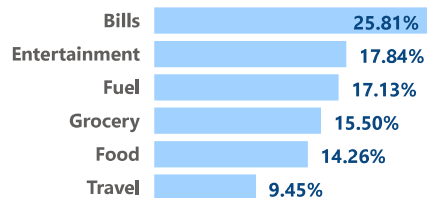
☐ 04-06-2023

☐ 05-02-2023

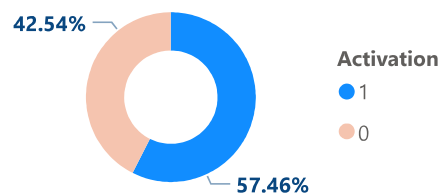
Revenue by Use Chip



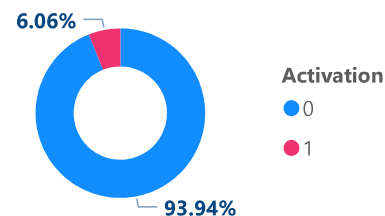
Revenue by Exp_Type



Card Activation Ratio



Delinquent Account



Revenue by Card Category

