

Ex. No: 15

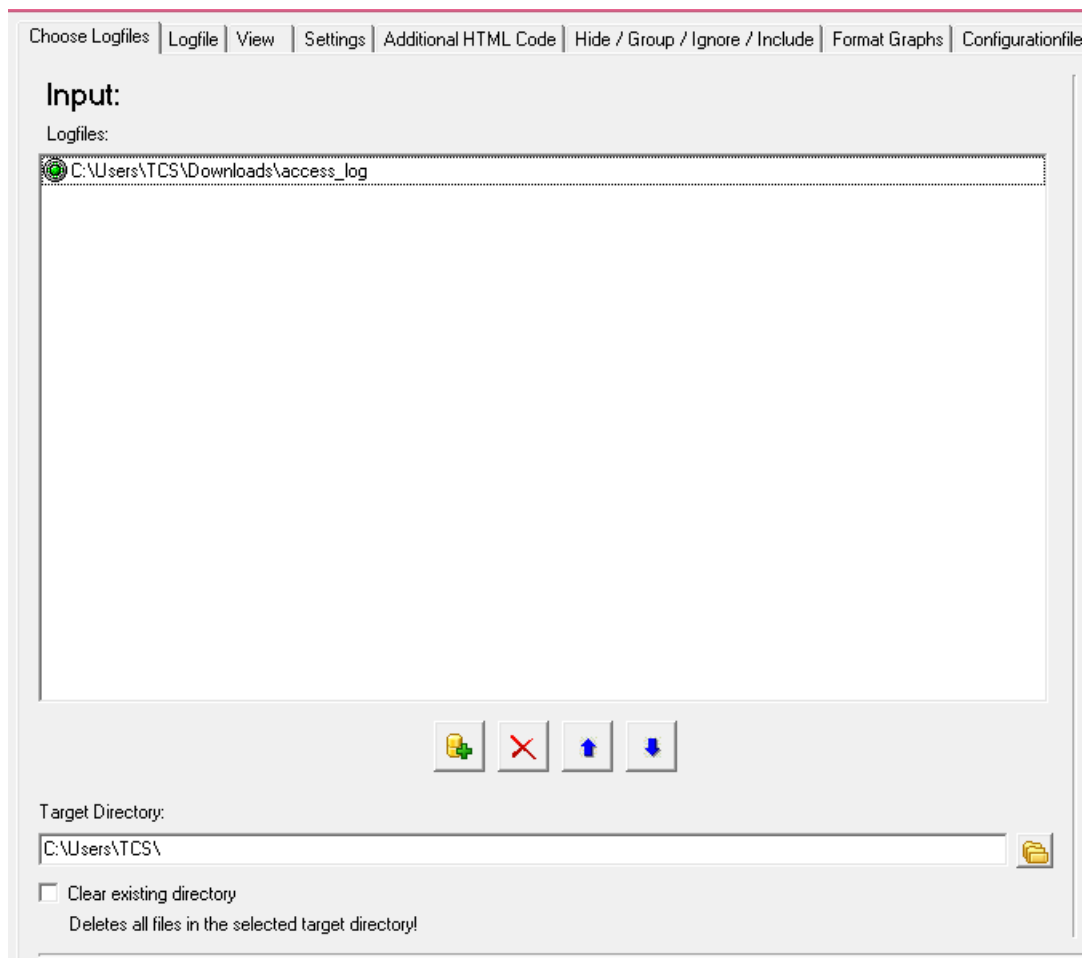
## Webalizer tool

**AIM:-** To analyze the different types of web logs using Webalizer tool.

### Procedure

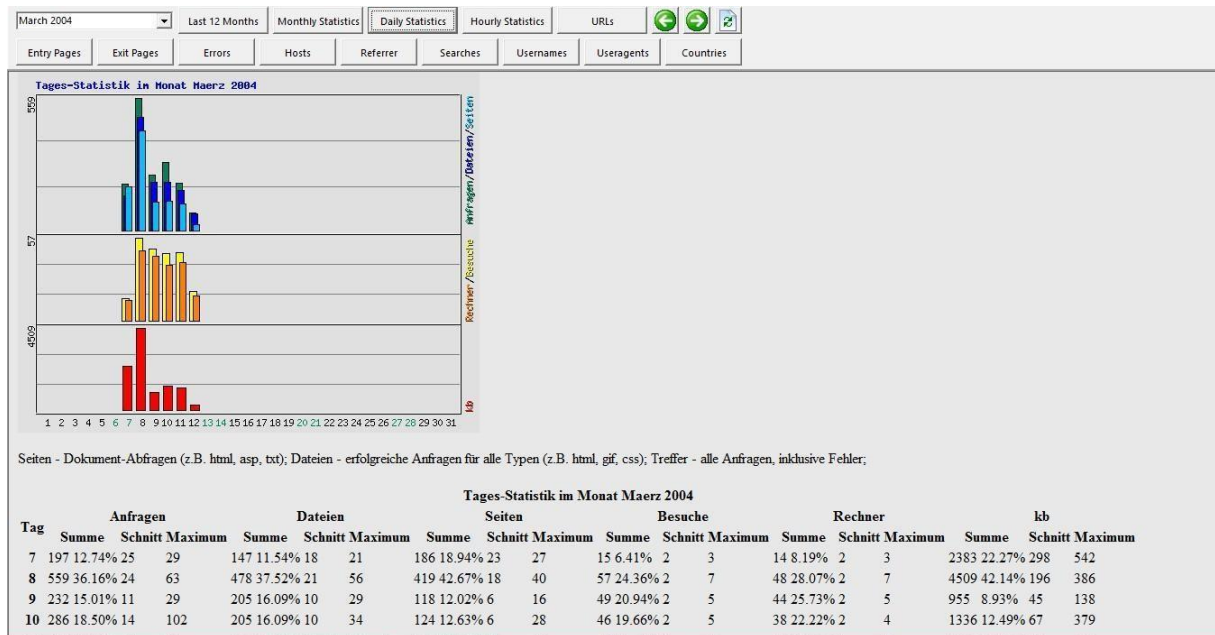
Step1: Run webalizer windows version

Step2. Input web log file (down load from web) Step3: Press Run webalizer



**Output:**

## Monthly statistics



## Hosts

March 2004

Last 12 Months

Monthly Statistics

Daily Statistics

Hourly Statistics

URLs

Entry Pages

Exit Pages

Errors

Hosts

Referrer

Searches

Usernames

Useragents

Countries

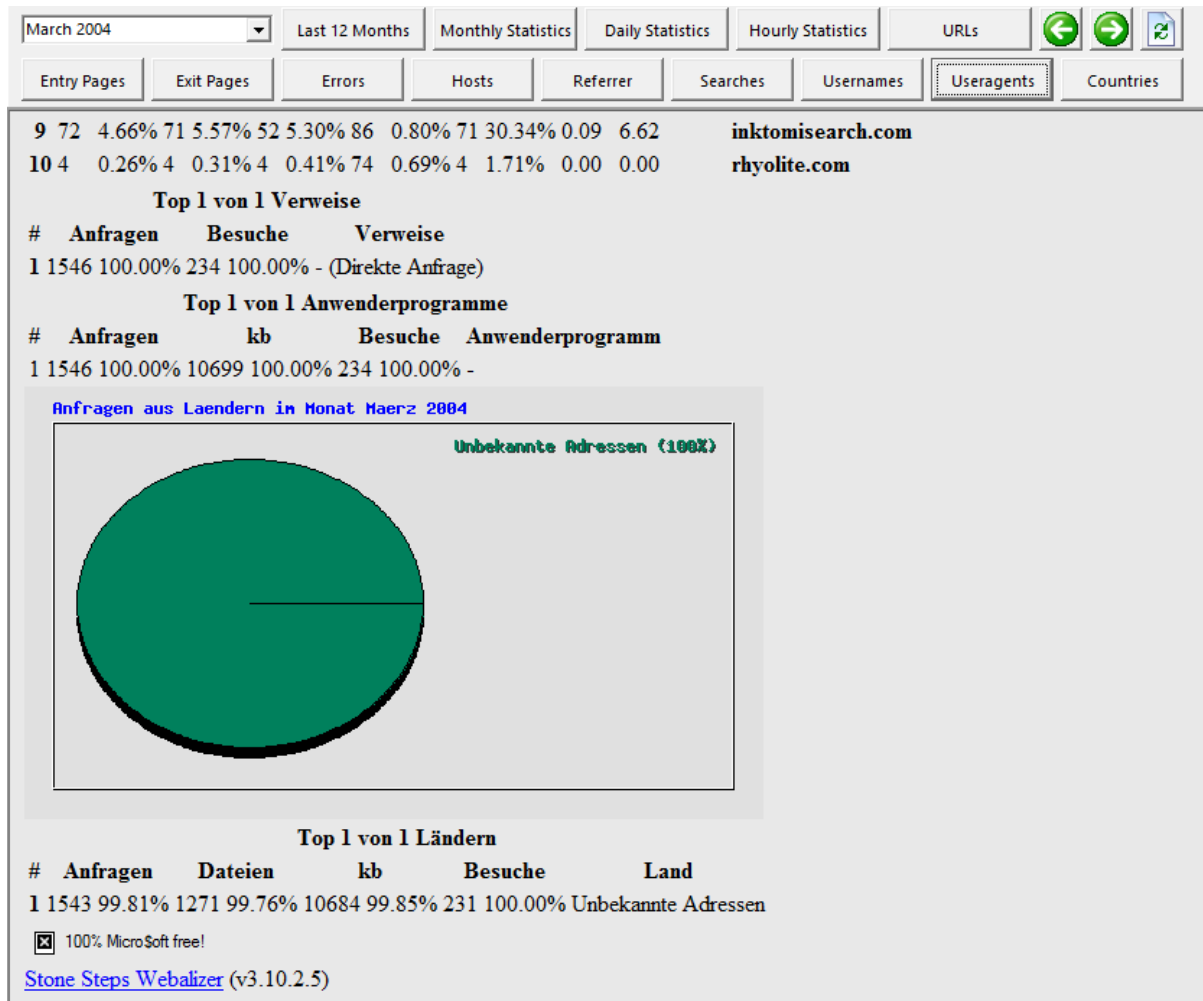
Top 20 von 171 Rechnern (IP-Adressen)

#	Anfragen	Dateien	Seiten	kb	Besuche	Dauer	Land	Rechnername					
1	100	6.47%	83	6.51%	46	4.68%	472	4.41%	10	4.27%	8.48	39.85	shawcable.net
2	72	4.66%	71	5.57%	52	5.30%	86	0.80%	71	30.34%	0.09	6.62	inktomisearch.com
3	47	3.04%	41	3.22%	43	4.38%	613	5.73%	4	1.71%	3.77	15.10	overture.com
4	44	2.85%	42	3.30%	23	2.34%	244	2.28%	2	0.85%	4.51	4.70	hevanet.com
5	35	2.26%	29	2.28%	14	1.43%	218	2.03%	7	2.99%	1.31	6.00	bc.ca
6	29	1.88%	28	2.20%	14	1.43%	97	0.91%	1	0.43%	3.43	3.43	panduit.com
7	23	1.49%	14	1.10%	10	1.02%	135	1.26%	1	0.43%	12.35	12.35	geovariances.fr
8	22	1.42%	22	1.73%	8	0.81%	67	0.63%	1	0.43%	3.72	3.72	cox.net
9	19	1.23%	19	1.49%	7	0.71%	61	0.57%	1	0.43%	1.52	1.52	ac.il
10	19	1.23%	11	0.86%	10	1.02%	51	0.48%	2	0.85%	3.04	5.87	netinfo.bg
11	15	0.97%	14	1.10%	13	1.32%	130	1.22%	3	1.28%	1.29	3.87	e-i.net
12	13	0.84%	13	1.02%	13	1.32%	120	1.12%	1	0.43%	3.88	3.88	telia.net
13	13	0.84%	13	1.02%	1	0.10%	28	0.26%	1	0.43%	0.13	0.13	net.ar
14	13	0.84%	13	1.02%	2	0.20%	30	0.28%	1	0.43%	0.87	0.87	dhl.com
15	12	0.78%	11	0.86%	9	0.92%	68	0.63%	1	0.43%	25.53	25.53	tiscali.de
16	12	0.78%	12	0.94%	1	0.10%	27	0.25%	1	0.43%	0.33	0.33	wtbts.org
17	12	0.78%	12	0.94%	1	0.10%	27	0.25%	1	0.43%	0.10	0.10	qwest.net
18	11	0.71%	11	0.86%	7	0.71%	41	0.38%	2	0.85%	0.56	1.03	radiant.net
19	10	0.65%	9	0.71%	7	0.71%	41	0.38%	1	0.43%	1.40	1.40	net.au
20	10	0.65%	10	0.78%	2	0.20%	61	0.57%	1	0.43%	0.17	0.17	3_343_It_someone

Top 10 von 171 Rechnern (IP-Adressen) sortiert nach kb

#	Anfragen	Dateien	Seiten	kb	Besuche	Dauer	Land	Rechnername					
1	47	3.04%	41	3.22%	43	4.38%	613	5.73%	4	1.71%	3.77	15.10	overture.com
2	100	6.47%	83	6.51%	46	4.68%	472	4.41%	10	4.27%	8.48	39.85	shawcable.net
3	44	2.85%	42	3.30%	23	2.34%	244	2.28%	2	0.85%	4.51	4.70	hevanet.com

## User-agents



**RESULT: -**

Analyzed the different types of web logs using Webalizer tool