

कर्मचारी चयन आयोग  
उत्तर पश्चिमी क्षेत्र, चंडीगढ़  
वेबसाइट: www.sscnwr.org  
हेल्पलाइन नम्बर: 0172-2744366  
ई-मेल आई डी: sscnwr@gmail.com



Staff Selection Commission  
North Western Region, Chandigarh  
Website: www.sscnwr.org  
Helpline No. 0172-2744366  
Email Id: sscnwr@gmail.com

## ई-प्रवेश प्रमाणपत्र / e-ADMISSION CERTIFICATE

दिल्ली पुलिस में कांस्टेबल (कार्यकारी) पुरुष और महिला भर्ती - परीक्षा 2023

CONSTABLE (EXECUTIVE) MALE AND FEMALE IN DELHI POLICE EXAMINATION, 2023 (PAPER-I)



रजि. सं. :

40003753403

Registration No:

अनुक्रमांक सं. :

1004009452

Roll No. :

(यूजर आई डी के रूप में प्रयोग करें) (to be used as User ID)

पहचान के निशान

Identification Mark


A CUT MARK ON LEFT EYE

परीक्षा के लिए पासवर्ड :

Password for Examination :

15012003

परीक्षा तिथि / Exam Date	उपस्थित होने का समय / Reporting Time	प्रवेश बंद होने का समय / Entry Closing Time
17/11/2023	10:45 AM	11:30 AM
उम्मीदवार का नाम / Candidate's Name	उम्मीदवार का नया या बदला हुआ नाम / Candidate's New or Changed Name	लिंग/ Gender
SACHIN SHARMA		Male
जन्म तिथि/ Date of Birth		श्रेणी/ Category
15/01/2003		EWS
उम्मीदवार का पता / Candidate's Address		
VILLAGE KANDI RAJOURI RAJOURI JAMMU AND KASHMIR - 185132		
परीक्षा की तिथि और समय / Date & Time of Examination	परीक्षा केन्द्र / Examination Venue	
17/11/2023 12:00 PM to 01:30 PM	iON Digital Zone iDZ Kaluchak Baldev Infotech Systems, Deeli, Morh - Langar, Opposite SBI, Kaluchak, Jammu, Jammu and Kashmir, India, 180010 Jammu 180010 Jammu and Kashmir	
<p>1. Candidate must carry an original photo identity card having the same Date of Birth (including Date, Month &amp; Year) as printed on the Admission Certificate.</p> <p>2. If photo identity card does not have the same Date of Birth (including Date, Month &amp; Year) then the candidate must carry an additional certificate (in original) as proof of his/her Date of Birth.</p> <p>3. In case of mismatch in the Date of Birth mentioned in the Admission Certificate and photo ID/the certificate brought in support of Date of Birth, the candidate will not be allowed to appear in the examination.</p>		
चरण- I / Tier-I	भाग / Part	अंक / Marks
(वस्तुनिष्ठ प्रकार) (Objective Type)	<p>क. सामान्य बुद्धिमत्ता और समसामयिक विषय</p> <p>ख. तर्कशक्ति</p> <p>ग. संख्यात्मक योग्यता</p> <p>घ. कंप्यूटर फंडामेंटल, एमएस एक्सेल, एमएस वर्ड, कम्युनिकेशन, इंटरनेट, डब्ल्यूडब्ल्यूडब्ल्यू और वेब ब्राउजर आदि।</p>	<p>A. General Knowledge/Current Affairs</p> <p>B. Reasoning</p> <p>C. Numerical Ability</p> <p>D. Computer Fundamentals, MS Excel, MS Word, Communication, Internet, WWW and Web browser etc.</p>
		50 25 15 10



### General Instructions for the Candidates

1. The candidates are advised to reach centre as per the time slot indicated against Reporting/ Entry time in the admit card.
2. Candidates should note that no candidate will be allowed entry after the entry closing time in any circumstance or due to any reason. Gates will be closed strictly at entry closing time.
3. Candidates should invariably bring the following at the time of reporting for the examination:
  - (a) **Admission Certificate**
  - (b) Two copies of their **latest coloured passport size photograph** (3 cm x 3.5 cm).
  - (c) At least one valid **photo bearing identity proof in ORIGINAL** with clear photograph (Eligible photo identity proofs such as 1. Passport, 2. Aadhaar Card/Print out of e-Aadhaar, 3. Driving License, 4. Service ID Card issued to employees by Central Govt./State Govt./ PSUs, 5. ID Card issued by University/College/School 6. Voter's ID Card, 7. PAN Card, 8. Ex-Servicemen Discharge Book issued by Ministry of Defence, 9. Any other Photo Identity Proof issued by Central Govt./ State Govt.).
  - (d) If the Photo Identity Card does not contain the complete Date of Birth, then the candidate must carry an additional original document having the Date of Birth as printed on the Admission Certificate (e.g. Admit Card/ Pass Certificate/ Marks Sheet of 10th Class issued only by CBSE/ ICSE/ State Boards; Birth Certificate, Category Certificate etc. issued only by Central Govt. / State Govt. / PSUs). **In case of a mismatch in the Date of Birth mentioned in the Admission Certificate and Photo ID Proof/ the Certificate brought in support of Date of Birth, the candidate will not be allowed to appear in the examination.**
  - (e) **Face mask.**
  - (f) **Hand sanitizer (Small bottle).**
  - (g) **Transparent water bottle.**
  - (h) **Printout of COVID-19 Self Declaration Form provided with the Admission Certificate.**
4. No candidate will be allowed to leave the examination lab before the completion of the examination time for any reason without permission from the exam Functionaries. Once a candidate leaves the lab without the permission of the exam functionaries, he/she shall not be allowed to re-enter the examination lab and his/her candidature shall be cancelled.
5. Candidates shall be permitted to appear in the exam only at the venue as specified in the Admission Certificate.
6. Candidates are advised to visit the exam venue at least one day in advance so that they can reach the examination venue on the date of exam in time.
7. Candidates must ensure that they do not appear in the examination more than once. Otherwise candidature of such candidates would be cancelled and appropriate action will be taken against them.
8. Candidature of candidates is purely provisional. It is advised that candidates should satisfy themselves that they fulfil all the eligibility conditions. If at any stage, it is found that a candidate does not fulfil any of the eligibility conditions, his/her candidature shall be cancelled.
9. Prohibited items such as watches, books, pens, paper chits, magazines, electronic gadgets (mobile phones, Bluetooth devices, head phones, pen/ buttonhole/ spy cameras, scanner, calculator, storage devices etc) are strictly not allowed in the examination lab. If any such item is found in the possession of a candidate in the examination lab, his/her candidature is liable to be cancelled and legal/criminal proceedings could be initiated against him/her. He/she would also be liable to be debarred from appearing in future examinations of the Commission as per extant rules.
10. Candidates should avoid wearing items like nose pins, bracelets, earrings, charms, kadas etc. In case, religion/ customs require candidates to wear specific attire, the frisking may take more time and therefore candidates should report at the venue of examination early.
11. Candidates are advised not to bring bags and prohibited items into the examination venue. In case they bring any such item, they would have to make their own arrangements for safe custody of such items. The Commission will not be liable to make any arrangement for safe custody of any such item.
12. Pen and paper for rough work would be provided in the examination lab.
13. All Exam Labs are under Video Surveillance.
14. Electronic watch (timer) will be available on the computer screen allotted to candidates.
15. Candidate should ensure that they do not indulge in any unfair means and shall also not talk to each other after commencement of the exam and during its entire duration.
16. Candidate shall have to undergo the process of contactless Frisking through Handheld Metal Detector (HHMD).
17. Candidate must strictly abide by the instructions given by the Exam Functionaries (Centre Supervisor / Invigilator, etc).
18. Candidate should ensure that they provide clear Left Thumb Impression (LTI), Certification Statement in their running handwriting and signature on Commission's Copy of Admission Certificate taking necessary precautions against Covid-19.
19. If any candidate is found obstructing the conduct of the examination or creating disturbances at the examination venue, his/her candidature shall be summarily cancelled. Such candidate shall also be liable to be debarred from future examinations of the Commission and legal/criminal proceedings could be initiated against him/her. It may be noted that no re-examination would be conducted if it is found that the examination was disrupted on account of instigation by the candidates.
20. If the examination does not commence at the scheduled time or is interrupted midway due to any technical snag or for any other reason, candidates should follow the instructions of the exam functionaries. They may have to wait patiently till the issue is suitably addressed and resolved. The Commission would take an appropriate action and decision in the matter which would be final and would be binding on candidates in case the exam could not be completed.
21. Candidates are assured that in case of disruption of examination for any reason such as major/minor technical snag or slow speed of server/breakdown of server etc., they will not, under any circumstances, lose the examination time to which they are entitled.
22. Candidates are advised to report to the concerned Regional Office/ Commission, in case they notice any irregularity during conduct of examination. The identity of such candidates will be kept confidential.
23. If any candidate is found in inebriated state that candidate will not be allowed entry to the venue.
24. In case of any doubt or clarification, the candidates are advised to contact the concerned Regional Office of the Commission personally or through the Helpline Numbers as indicated in the Admission Certificate.

-----Please See Next Page -----

**Advisory for Candidates regarding Covid-19**

Staff Selection Commission will implement social distancing norms during the conduct of its Computer Based Examinations in adherence to the Govt. of India guidelines in the present scenario of Covid-19 to ensure health and safety of the candidates. Appropriate precautionary measures have been taken by the Commission for fair and transparent conduct of the examination without compromising on the safety of examiners and examinees. Candidates are required to adhere to the guidelines for social distancing and hygiene in their own interest. Non-adherence of social distancing norms and the following guidelines may lead to strict action against the erring candidate. The candidates are required to note and follow the following instructions:

1. In light of Covid-19 pandemic, the candidates are advised to reach the venue of examination well before gate closure time so as to avoid last minute crowding at the entry gate.
2. On reaching the examination venue, candidates are advised to follow social distancing norms and maintain distance of 6 feet between two candidates.
3. Mapping of candidate Roll Number and Lab Number will not be displayed outside the examination venue but will be provided to the candidates individually at the time of entry after verification of their Admission Certificate and ID Proof.
4. Facility for hand sanitization will be available at entry gate and also inside the examination venue. All candidates are required to sanitize their hands.
5. Contactless candidate verification will be conducted by flashing of admit card and valid Photo ID proof at Document Verification desk.
6. Ball pen and rough sheets will be provided to the candidates. Rough sheets and a Ball pen will be placed at the candidate seats. Additional Rough sheets, when demanded, will also be provided to the candidates. Candidates will be required to drop the rough sheets in the drop box provided in the Lab.
7. Candidates with fever, cough etc, will be allowed to appear in the examination in a separate/isolated seating arrangement.
8. Candidate may also use hand gloves at their discretion.
9. Candidates are required to undergo contact less frisking and temperature checking using thermo gun and they will be directed towards the document verification desk. The exam functionaries will examine the Admission Certificate, ID Proofs etc. and candidates will then move towards Registration desk.
10. At Registration desk, the photograph of the candidate will be captured, however, no thumb impression will be taken as a precautionary measure. Seat numbers will be provided to the candidates at this instance.
11. Candidates will then be guided to his allocated seats. **To ensure social distancing norms, candidates may be assigned another seat in case two candidates are allotted adjacent seats.**
12. Candidates are advised to sanitize their hands before and after filling the Commission Copy and Attendance Sheet.
13. On completion of a shift, the candidates will be permitted to move out in an orderly manner – one candidate at a time.
14. Rough sheets will be dropped by the candidates in the designated box at the exit of the examination lab.

-----Please See Next Page -----

**COVID-19 Self Declaration Form**

I hereby declare that I haven't been tested positive for Corona Virus.

Candidate Name: \_\_\_\_\_

Candidate Roll No.: \_\_\_\_\_

Exam Name: \_\_\_\_\_

Exam Date: \_\_\_\_\_

Exam Shift: \_\_\_\_\_








Exam Venue Name: \_\_\_\_\_

Signature of Candidate: \_\_\_\_\_

## INSTRUCTIONS TO BE FOLLOWED DURING THE EXAMINATION ( ONLY FOR COMPUTER BASED EXAMINATION )

### Please read the instructions carefully

#### General Instructions:

1. The clock will be set at the server. The countdown timer in the top right corner of screen will display the remaining time available for you to complete the examination. When the timer reaches zero, the examination will end by itself. You will not be required to end or submit your examination.
2. The Question Palette displayed on the right side of screen will show the status of each question using one of the following symbols:
  -  You have not visited the question yet.
  -  You have not answered the question.
  -  You have answered the question.
  -  You have NOT answered the question, but have marked the question for review.
  -  The question(s) "Answered and Marked for review" will be considered for evaluation.
3. The Marked for Review status for a question simply indicates that you would like to look at that question again.
4. You can click on the ">" arrow which appears to the left of question palette to collapse the question palette thereby maximizing the question window. To view the question palette again, you can click on "<" which appears on the right side of question window.
5. You can click on your **"Profile"** image on top right corner of your screen to change the language during the exam for entire question paper. On clicking of Profile image you will get a drop-down to change the question content to the desired language.
6. You can click on  to navigate to the bottom and  to navigate to the top of the question area, without scrolling.

#### Navigating to a Question:

7. To answer a question, do the following:
  - a. Click on the question number in the Question Palette at the right of your screen to go to that numbered question directly. By selecting answer to this question and thereafter going to the next question directly from question palette does NOT save your answer to the current question.
  - b. Click on **Save & Next** to save your answer for the current question and then go to the next question.
  - c. Click on **Mark for Review & Next** to save your answer for the current question, mark it for review, and then go to the next question.

#### Answering a Question:

8. Procedure for answering a multiple choice type question:
  - a. To select your answer, click on the button of one of the options
  - b. To deselect your chosen answer, click on the button of the chosen option again or click on the **Clear Response** button
  - c. To change your chosen answer, click on the button of another option
  - d. To save your answer, you MUST click on the **Save & Next** button
  - e. To mark the question for review, click on the **Mark for Review & Next** button.
9. To change your answer to a question that has already been answered, first select that question for answering and then follow the procedure for answering the question.

#### Navigating through sections:

10. Sections in this question paper are displayed on the top bar of the screen. Questions in a section can be viewed by clicking on the section name. The section you are currently viewing is highlighted.
11. After clicking the **Save & Next** button on the last question for a section, you will automatically be taken to the first question of the next section.
12. You can shuffle between sections and questions anytime during the examination as per your convenience.
13. Candidate can view the corresponding section summary as part of the legend that appears in every section above the question palette.