

Credit Card Transaction Report

Revenue

55M

Total Interest


8M

Amount

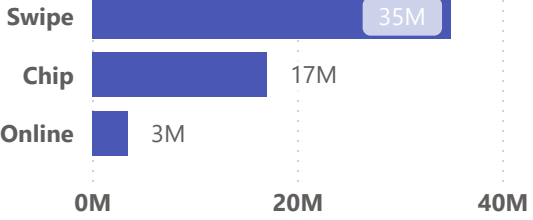
44.5M

Count

655.7K

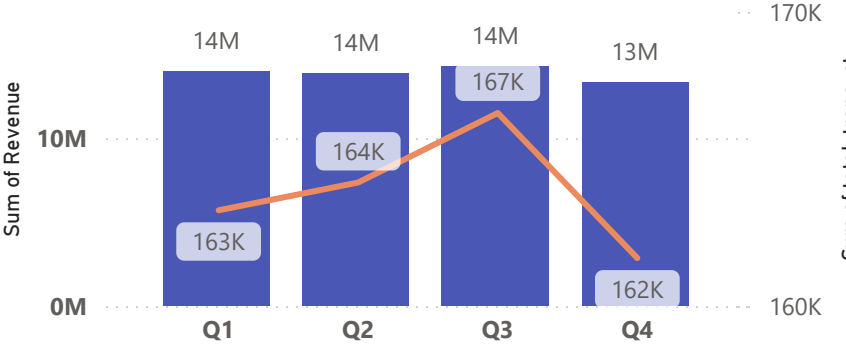


Sum of Revenue by use_chip



QTR Revenue and total trans count

Sum of Revenue Sum of total_trans_ct



week_start_date

All

Medium

Low

High

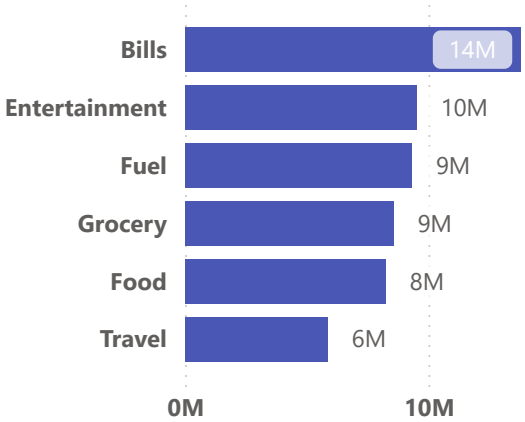
F

M

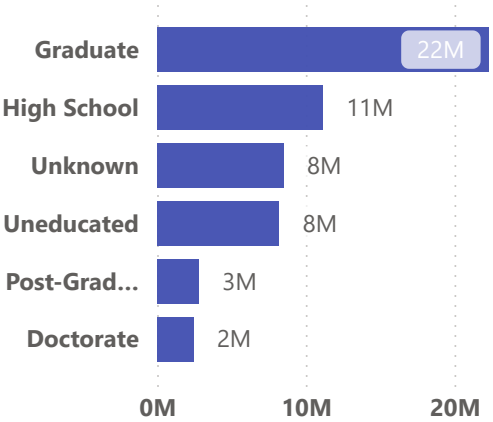
card_category Sum of Revenue Sum of total_trans_amt Sum of interest_earned

Blue	46139398	36957875	6495888
Gold	2454072	2024078	373784
Platinum	1135608	953314	161629
Silver	5586332	4586746	812081
Total	55315410	44522013	7843382

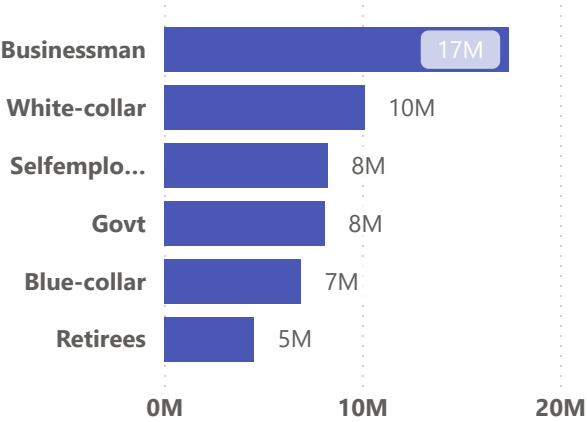
Revenue by Expenditure Type



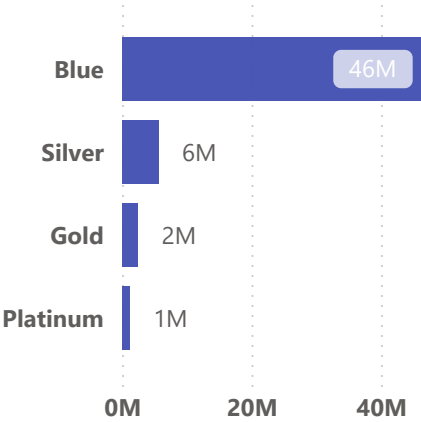
Revenue by education_level



Revenue by customer_job



Revenue by card_category



Credit Card Customer Report

Q4

Q3

Q2

Q1

Silver

Blue

Gold

Platinum

Revenue

55M

Total Interest

8M

Income

576M

CSS

3.19

Swipe

Online

Chip

M

F

30M

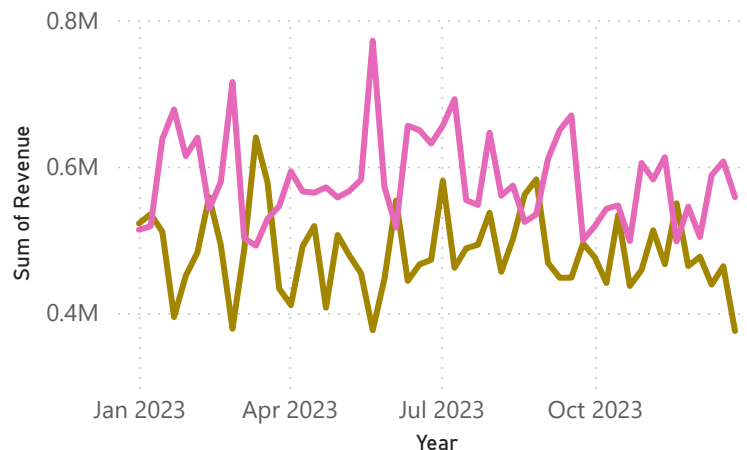
25M

week_start_date

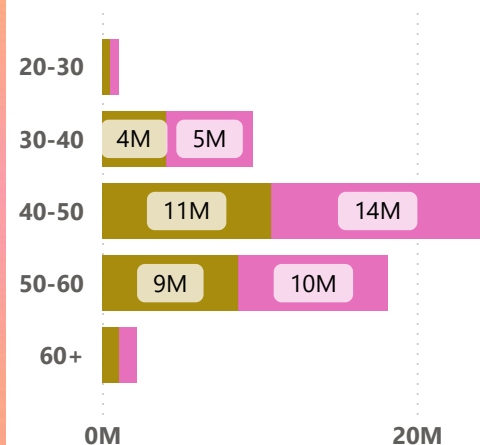
All

customer_job	Sum of Revenue	Sum of income	Sum of interest_earned
White-collar	10114656	103930055	1441074
Selfemployed	8261758	75313288	1119742
Retirees	4535184	48675030	630359
Govt	8111701	88773989	1160016
Businessman	17387832	186959919	2539390
Blue-collar	6904279	72262158	952801
Total	55315410	575914439	7843382

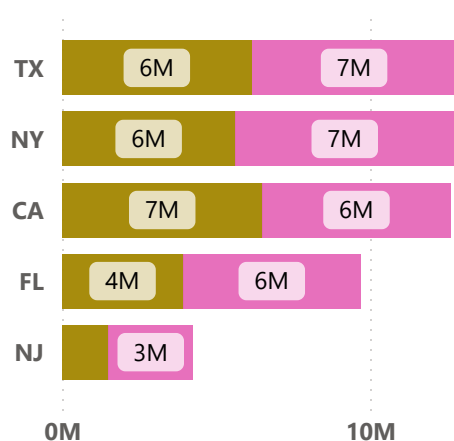
Revenue by Week



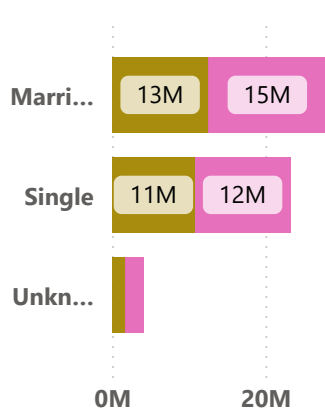
Revenue by Age Group



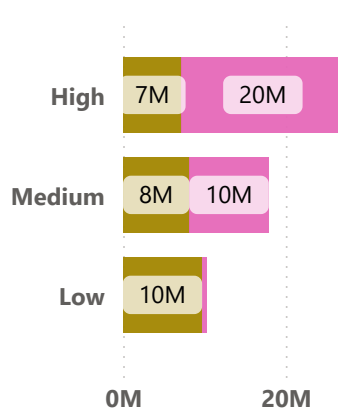
Top 5 States By Revenue



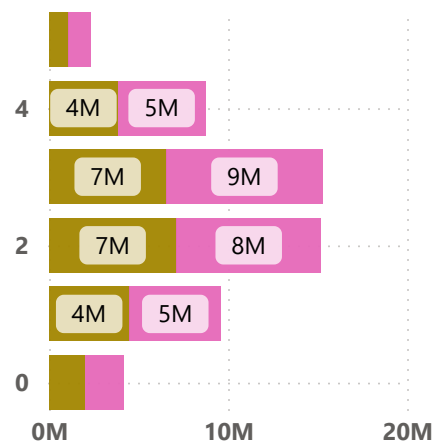
Revenue by Marital Status



Revenue by Income Group



Revenue by Dependent



Revenue by Education

