

# Credit Card Transaction Report

REVENUE

55M

Total Transaction

45M

Interest Earned

7.84M

Total Transaction  
Count

656K

Card_Category	Revenue	Total_Trans_Amt	Interest_Earned
Blue	46139398	36957875	64,95,887.74
Silver	5586332	4586746	8,12,081.28
Gold	2454072	2024078	3,73,784.16
Platinum	1135608	953314	1,61,629.05
Total	55315410	44522013	78,43,382.23

Q4

Q3

Q2

Q1

Week\_Start\_Date

All

Silver

Blue

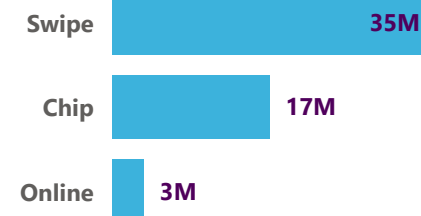
Gold

Platinum

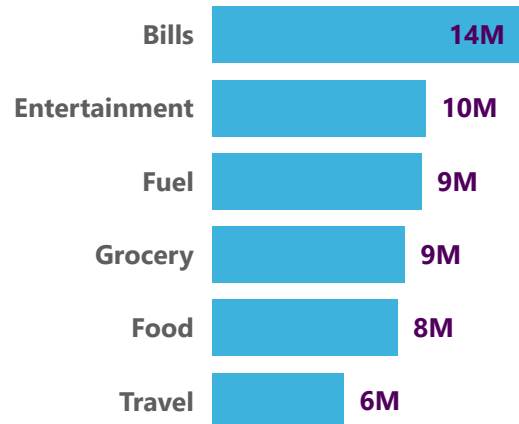
F

M

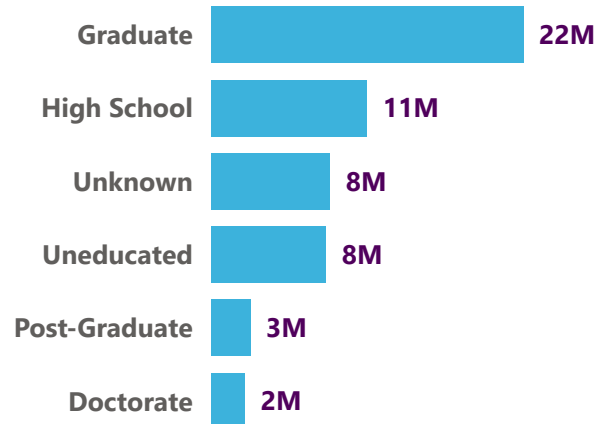
## Revenue by customer Job



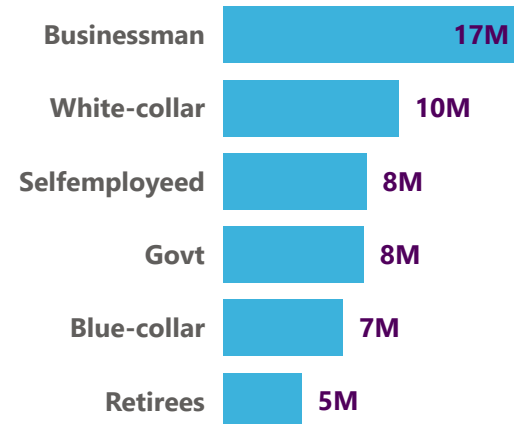
## Revenue by Exp\_Type



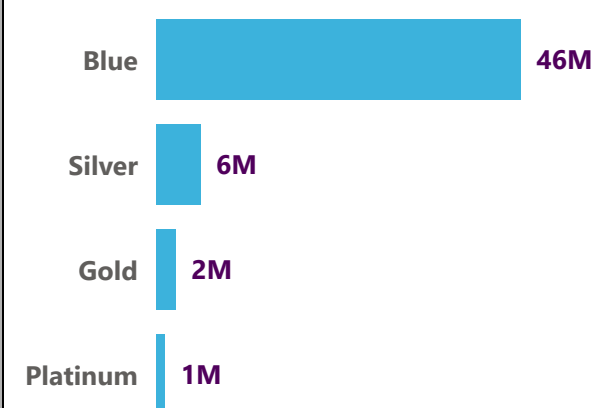
## Revenue by Education Level



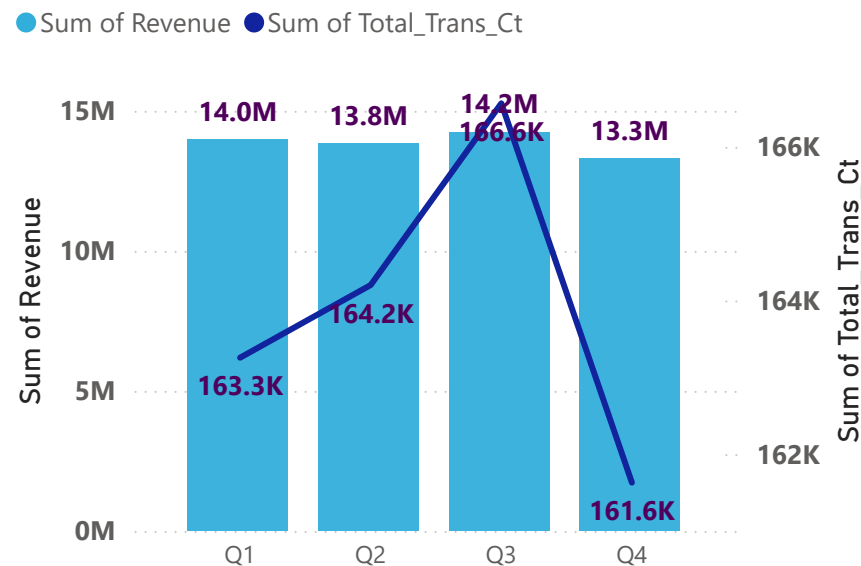
## Revenue by customer Job



## Revenue by Credit Card



## QTR Revenue And Total Transaction Count



# Credit Card Customer Report

Q4

Q3

Q2

Q1

Week\_Start\_Date

All

REVENUE

55M

Income

576M

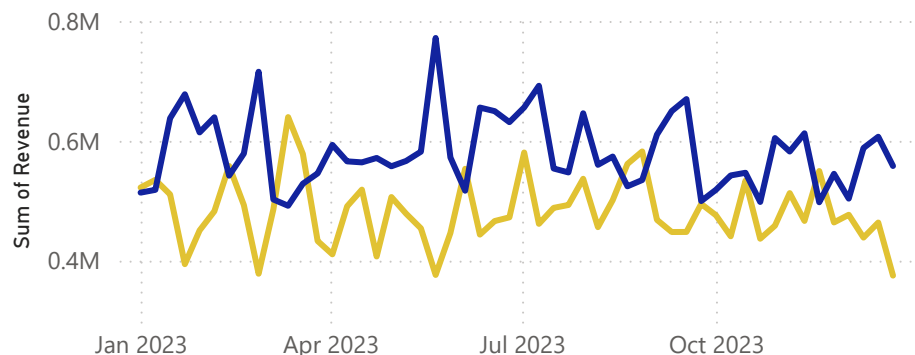
Interest Earned

7.84M

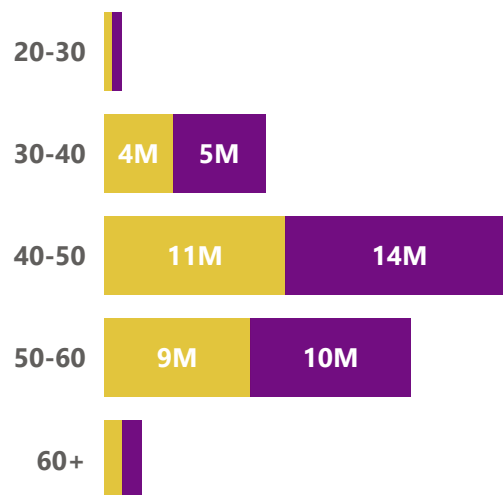
Customer  
Satisfaction Score

3.19

## Revenue by Week



## Revenue by Age



M

30M

F

25M

Silver

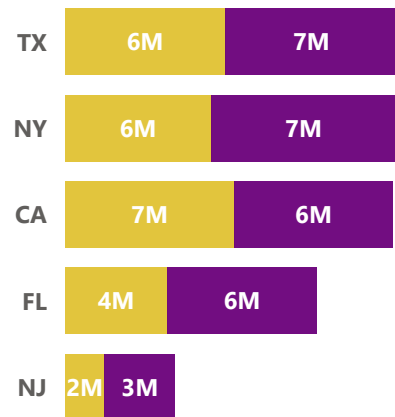
Blue

Gold

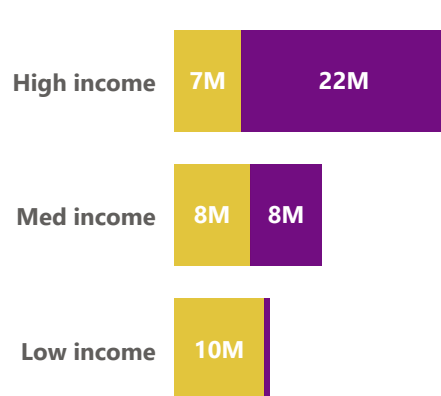
Platinum

Customer_Job	Revenue	Interest Earned	Total Income
Retirees	4535184	6,30,359.24	48675030
Blue-collar	6904279	9,52,800.57	72262158
Selfemployed	8261758	11,19,741.81	75313288
Govt	8111701	11,60,016.37	88773989
White-collar	10114656	14,41,073.93	103930055
Businessman	17387832	25,39,390.31	186959919
Total	55315410	78,43,382.23	575914439

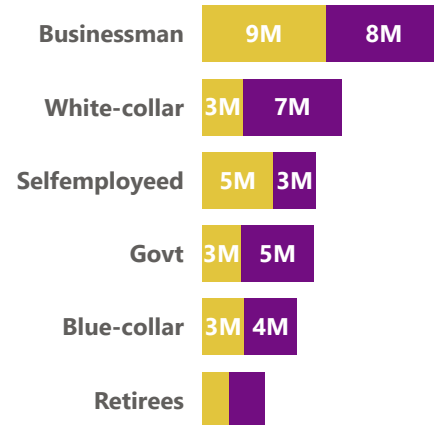
## Revenue by States



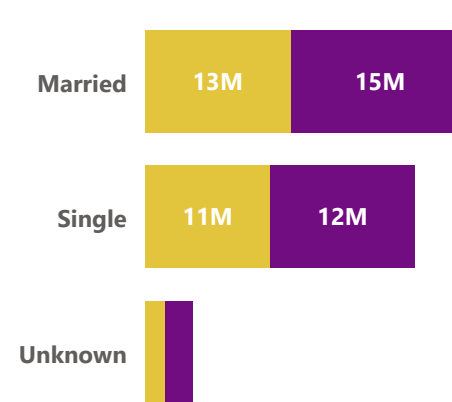
## Revenue by Income



## Revenue by Work



## Revenue by Marital status



## Revenue by Education Level

