



AtliQ Grand Hospitality Dashboard

Filter By City

Filter By Room Type

Filter By Room Type

All

All

All

May 22Jun 22Jul 22

W 19W 20W 21W 22W 23W 24W 25W 26W 27W 28W 29W 30W 31

Revenue

\$1,687...

RevPar

7,337

DSRN

2,528

Occupancy %

57.8%

ADR

12.70K

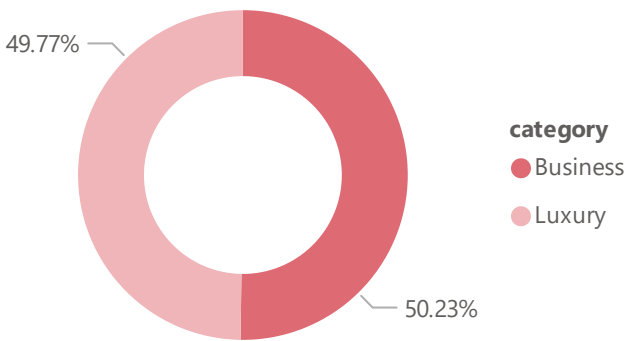
Realisation %

70.1%

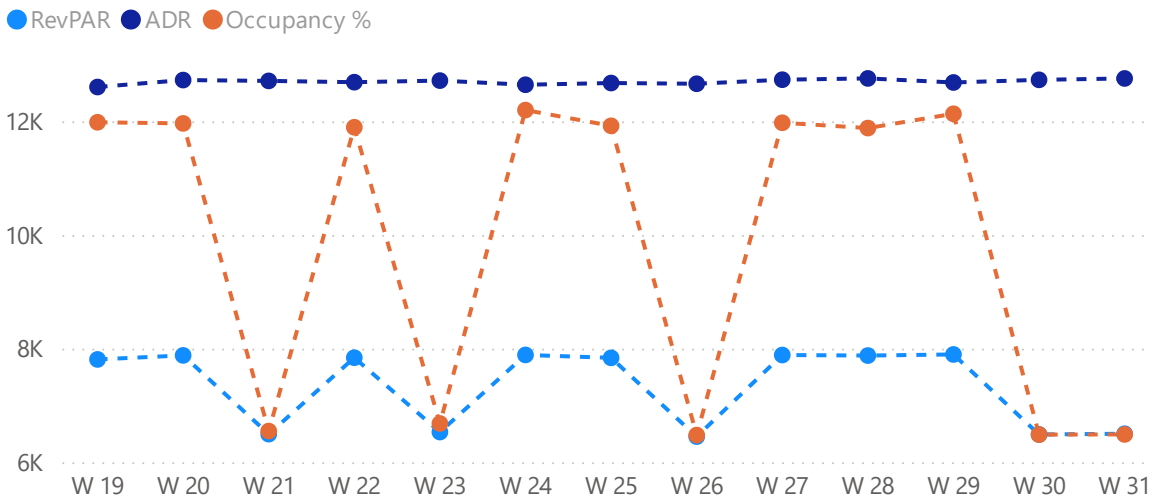
% values in bottom are week on week change

.	RevPAR	Occupancy %	ADR	Realisation %
Weekend	7,971.63	62.6%	12,725.49	70.59%
Weekday	7,082.53	55.8%	12,682.41	69.94%
Total	7,336.56	57.8%	12,695.75	70.14%

% Revenue by category



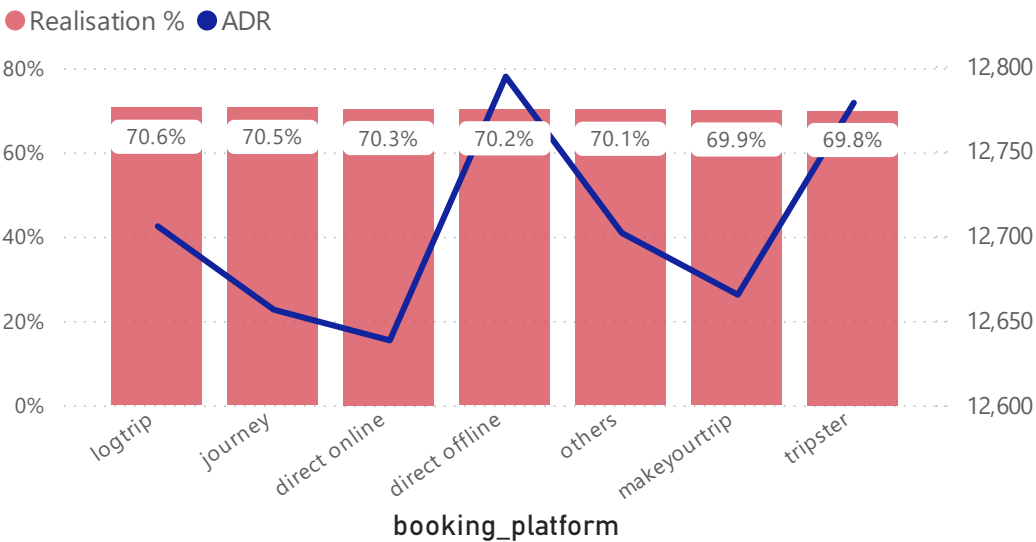
Trends by Key Metrics



Property By Metrics

property_id	property_name	city	Revenue	RevPAR	Occupancy %	ADR	DSRN	DBRN	DURN	Realisation %	Cancellation %	Average rating
16560	Atliq City	Delhi	\$54M	6,281	53.6%	11,714	95	51	36	71.20%	24.03%	3.01
18560	Atliq City	Hyderabad	\$60M	6,068	66.1%	9,185	109	72	51	70.91%	24.13%	4.26
17559	Atliq Exotica	Mumbai	\$93M	10,107	66.1%	15,293	101	67	47	70.81%	24.04%	4.32
19559	Atliq Exotica	Bangalore	\$59M	6,851	53.7%	12,751	95	51	36	70.76%	24.54%	3.04
17563	Atliq Palace	Mumbai	\$100M	10,592	66.1%	16,016	104	69	49	70.67%	24.38%	4.29
17564	Atliq Seasons	Mumbai	\$65M	7,397	44.6%	16,597	97	43	31	70.59%	24.81%	2.30
18559	Atliq Exotica	Hyderabad	\$47M	4,061	44.6%	9,111	128	57	40	70.57%	24.33%	2.33
19562	Atliq Bay	Bangalore	\$81M	9,312	65.7%	14,183	96	63	44	70.47%	24.29%	4.28
16559	Atliq Exotica	Mumbai	\$117M	10,629	65.9%	16,141	121	80	56	70.39%	24.63%	4.32
18561	Atliq Blu	Hyderabad	\$55M	5,679	65.5%	8,676	107	70	49	70.36%	24.27%	4.25
18562	Atliq Bay	Hyderabad	\$68M	6,216	65.8%	9,446	121	80	56	70.20%	24.68%	4.31
17561	Atliq Blu	Mumbai	\$73M	9,447	66.2%	14,271	85	56	39	70.14%	24.41%	4.30
19558	Atliq Grands	Bangalore	\$54M	5,527	44.3%	12,468	107	47	33	70.06%	24.49%	2.37
16563	Atliq Palace	Delhi	\$88M	8,269	66.3%	12,480	117	78	54	70.02%	25.19%	4.27
16558	Atliq Grands	Delhi	\$36M	7,525	65.8%	11,436	52	34	24	70.01%	25.08%	4.25
17558	Atliq Grands	Mumbai	\$74M	7,953	53.6%	14,839	102	55	38	69.91%	25.67%	3.05
Total			\$1,688M	7,337	57.8%	12,696	2,528	1,461	1,025	70.14%	24.84%	3.62

Realisation % and ADR by booking_platform



RevPAR - Revenue per available room | DSRN - Daily available room nights | ADR - Average daily Rate | DBRN - Daily Booked Room Nights | DURN - Daily Utilized Room Nights