



HOSPITAL EMERGENCY ROOM DASHBOARD

Patient Gender

Female

Total Patient No

9,216

Average Wait time

35.26

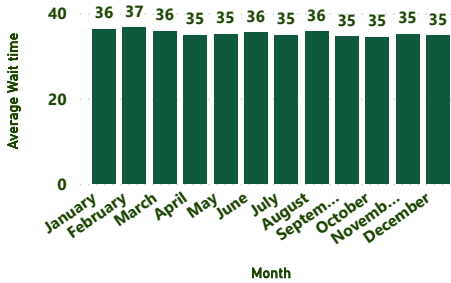
Average Age

40


Average sat score

4.99

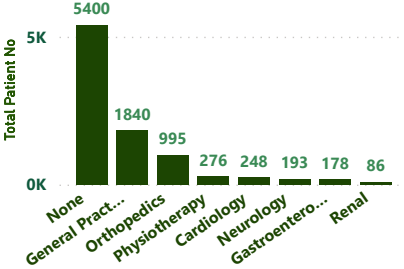
Average Wait time by Month



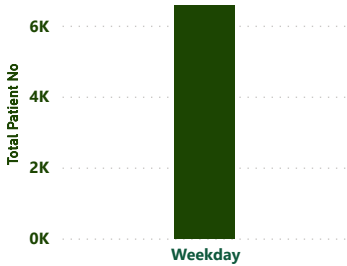
Total Patient No by Age Group



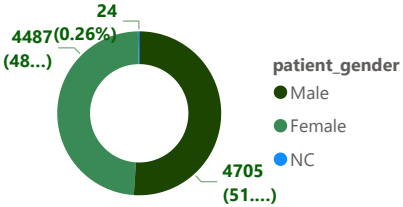
Total Patient No by Department_Referral



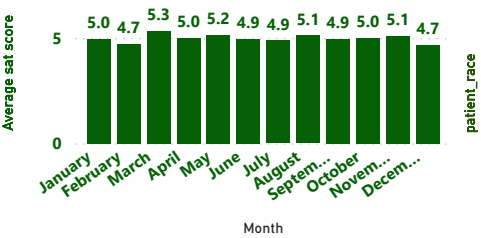
Total Patient No by Week days



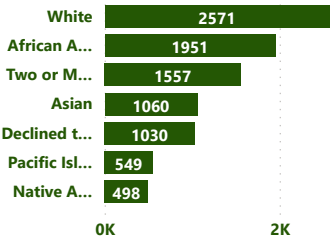
Total Patient No by Patient_Gender



Average sat score by Month



Total Patient No by Race



Total Patient No by Shifts

