



Recruitment Partners Program

Bringing Global Talent to the USA, Together.



Agenda

■ **Part 1:** Company Overview

■ **Part 3:** Partnership Process Overview

■ **Part 2:** Partnered Universities

■ **Part 4:** Partnership Terms



GoElite, Inc is a consulting agency dedicated to helping international students succeed in the U.S. through Day 1 CPT programs.

 **Headquarter :** Pasadena, CA

 **Founded In :** 2018

 **Student Served:** 50 K+

 **Partner Schools:** 50+

 **Recruitment Partners:** 130+



WE ARE THE EXCLUSIVE PARTNER FOR MAJOR DAY 1 CPT UNIVERSITIES

Specializing in
graduate-level Day 1
CPT programs, we are
the top choice for
transfer F1 students.





Key Partnered Universities



...

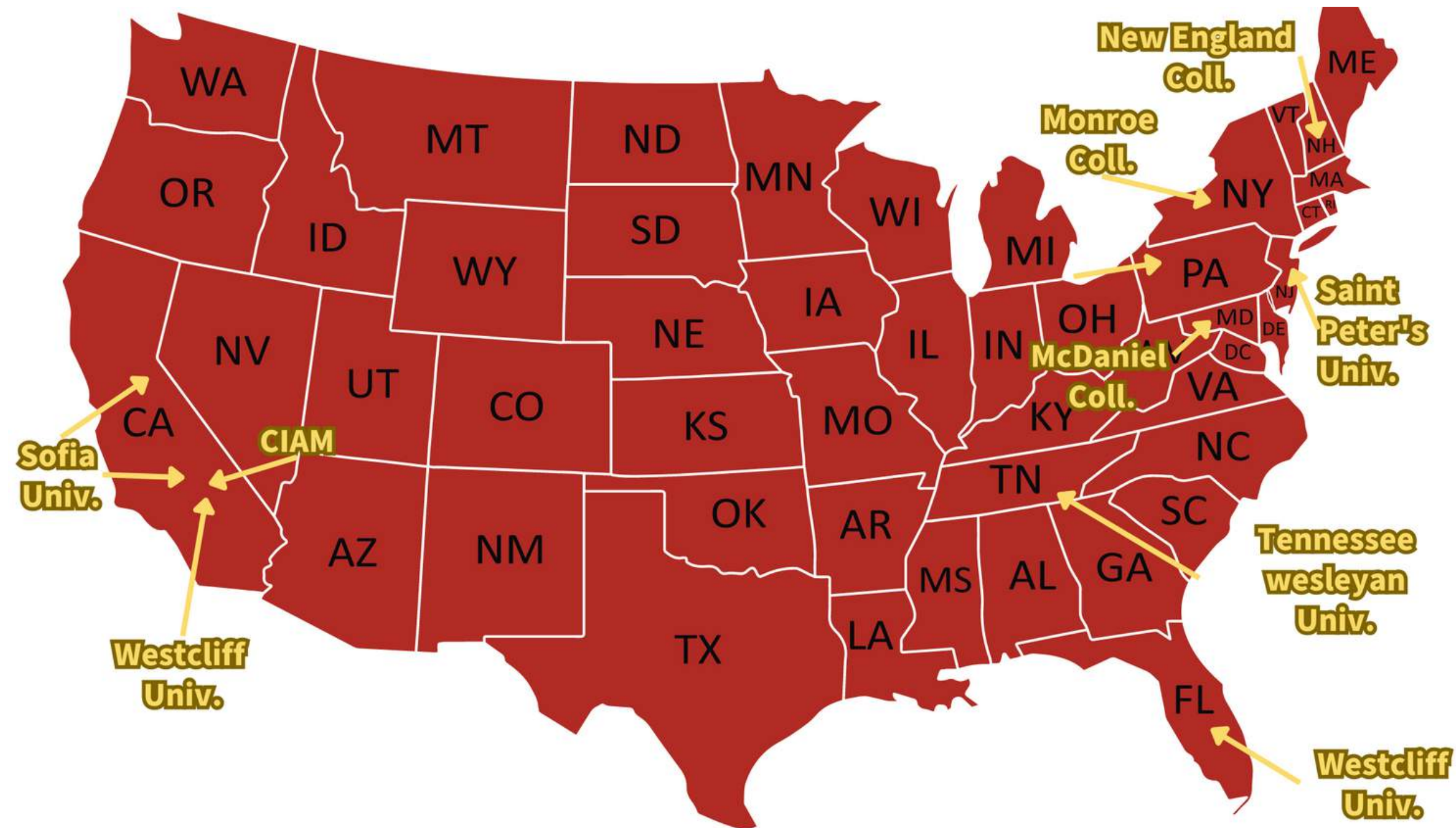


Exclusive Partner for All F1 Transfer Students



Exclusive Partner for F1 Transfer Chinese Students

Key Partnered Universities by Location



*Please see detailed programs' information in the end.

Partnership Process Overview



Vetting

We implement vetting processes to ensure high-quality partnerships with selected recruitment partners.



Training

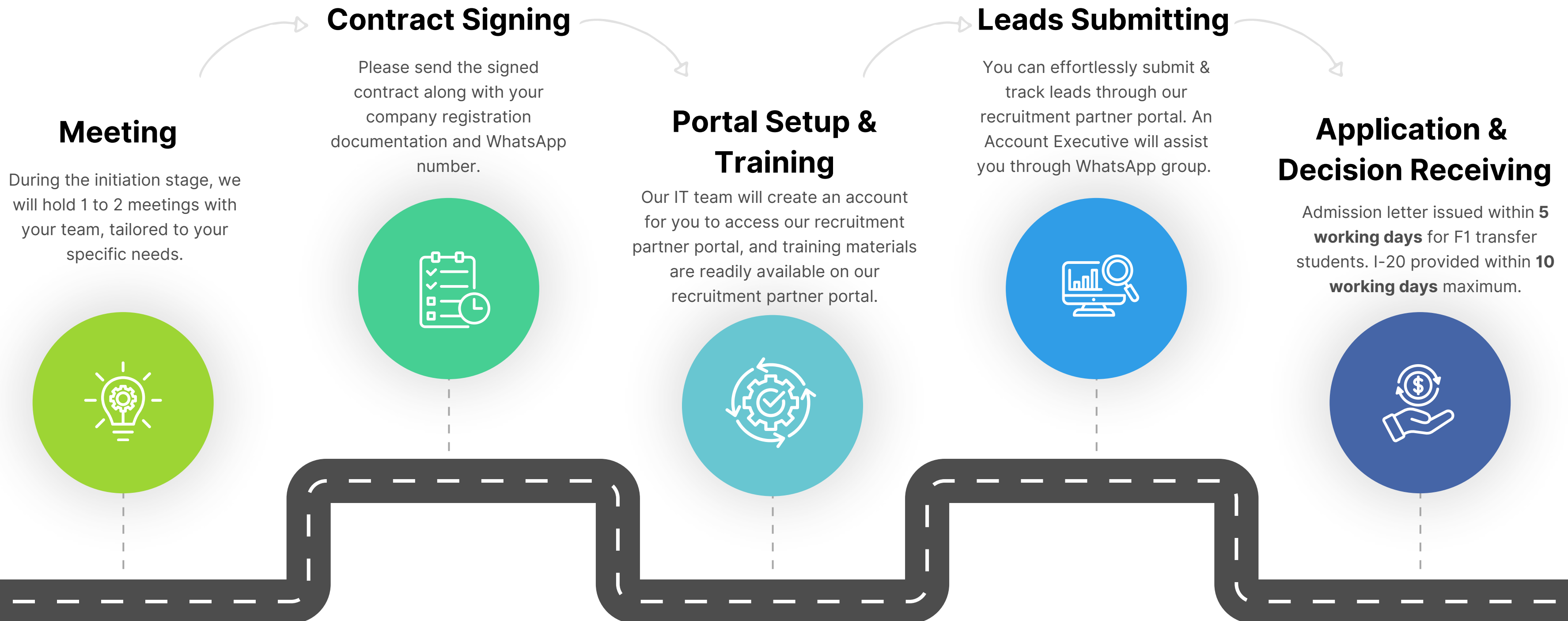
We provide comprehensive training and the latest information on school programs, requirements, intakes, and scholarship opportunities, all on a single platform.




Supporting

An account executive will support you in tracking lead status and ensuring timely receipt of commissions.

Signing & Onboarding Process



Recruitment Partner Portal



[View Guide](#)

[View Student List](#)

Submit a new lead

Agent's Info

Agent Admin Email*

ding3156@gmail.com

Agent Code*

Student's Info

Student First Name*

Student Last Name*

Student Email*

! The email must match the one used in the student's application.

Phone number

Intended Start Date (Estimate)*

Interested Universities (ONLY choose one for each submission)*

☐ Westcliff University

☐ Monroe College

☐ Harrisburg University

☐ CIAM

☐ Humphreys University

☐ McDaniel College

☐ National Louis University

☐ New England College

☐ Ottawa University

☐ Saint Peter's University

☐ Sofia University

☐ University of the Potomac

☐ Tennessee Wesleyan University

Notes

Submit



Partner Portal - Test

[Portal Tutorial](#)

[Submit a new lead](#)

[View my leads](#)

[Training Materials](#)

[Partner Universities](#)

[Comparison](#)

Guide to University Applications

Please make sure to follow the instructions provided to ensure successful claim of the student

! If you fail to follow the steps outlined below for each school, you may not be eligible to receive the commission

- California Institute of Advanced Management
- Harrisburg University
- Humphreys University
- McDaniel College
- Monroe College
- National Louis University
- New England College
- Ottawa University
- Saint Peter's University
- Sofia University
- Tennessee Wesleyan University
- Westcliff University



Contact Us



www.goelite.com



bole@goelite.us



+1 818-968-6553





Degree Program (* STEM concentration available)

BA*

- Bachelor of Business Administration
- BS Computer Science*
- BS Information Technology*
- BA Education

Master*

- MS Information Technology*
- MS Computer Science*
- Master of Business Administration*
- MS Engineering Management*
- MA TESOL

Doctoral*

- Doctor of Education
- Doctor of Business Administration

1 Program Duration

- Bachelor: 3.5 - 4 year
- Master: 1.5 - 2.5 year
- Doctoral: 2.5 year - 4 year

2 Campus Session

- Professional Format - Master & Doctoral: One weekends (3 days) per semester
- Professional Format - Bachelor: Three weekends (3 days) per semester
- Weekly Format: One day per week

3 Enrollment Window

Jan, March, May, July, Sep, Nov

4 Campus Location

- Santa Monica, CA
- Irvine, CA
- Miami, FL,
- Orlando, FL

5 Application fee

\$50 can be waived

6 Scholarship

Provide scholarship options, but no guarantees

Tuition

- Bachelor Programs: 120 Credits* \$695 per credit hour
- Master Programs: 36 Credits* \$795 per credit hour
- Master Programs (Professional): 36 Credits* \$855 per credit hour
- Doctorate Programs: 60 Credits* \$855 per credit hour
- Doctorate Programs (Professional) : 60 Credits* \$940 per credit hour

CPT programs

Master and Doctoral level programs

Applicant types

- F-1 Transfer student
- Change of Status
- F-1 initial students
- Reinstatement



Degree Program (* STEM concentration available)

MBA*

MS Computer Science*

DBA

1 Program Duration

- MBA Program: 1-year and 2-quarter to 2 year
- MSCS Program: 2-year (8-quarter)
- DBA Program: 3-year

2 Campus Session

1 onsite class per month

3 Enrollment Window

Jan, April, July, Sep

4 Campus Location

- Palo Alto, CA
- Costa Mesa, CA

5 Application fee

\$75 can be waived

6 Scholarship

Provide scholarship options, but no guarantees

Tuition

- MBA: \$24,000
- MBA-Data Analytics: \$28,000
- MS Computer Science: \$24,000
- DBA Program: \$51,300

CPT programs

Master and Doctoral level programs (Students must have enrolled and successfully completed one year of full time academic study in the United States on an active SEVIS)

Applicant types

- F-1 Transfer student
- Change of Status
- F-1 initial students





Degree Program

MBA

- MBA in Executive Management
- Concentration in Business Analytics
- Concentration in Project Management

3 Enrollment Window

Jan, Feb, May, July, Sep, Oct

4 Campus Location

Alhambra, CA

1 Program Duration

MBA Program: 2-year

5 Application fee

\$75 can be waived

6 Scholarship

Provide scholarship options, but no guarantees

2 Campus Session

2 onsite weekends per semester

Tuition

- Master Program: \$26,652

CPT programs

Master level program (Students must have enrolled and successfully completed one year of full time academic study in the United States on an active SEVIS)

Applicant types

- F-1 Transfer student
- Change of Status
- F-1 initial students



California Institute of Advanced Management

CELEBRATING 10 YEARS OF ACADEMIC EXCELLENCE



Degree Program (STEM Major)

MS

- MS Data Analytics

③ Enrollment Window

Jan, May, August

④ Campus Location

- Westminster, MD

① Program Duration

Master Program: 2-year

② Campus Session

One weekend each semester

⑤ Application fee

No application fee

⑥ Scholarship

No Scholarship

Tuition

Master Program: \$21, 250

CPT programs

Master level programs

Applicant types

- F-1 Transfer student
- Change of Status
- F-1 initial students





Saint Peter's University



Degree Program (STEM Major)

MS

- MS Data Science
- MS Business Analytics

1 Program Duration

Master Program: 2-year

2 Campus Session

One weekend each semester

3 Enrollment Window

March, May, July, September

4 Campus Location

Jersey City, NJ

5 Application fee

No application fee

6 Scholarship

No Scholarship

Tuition

- MS Data Science: \$29,016
- MS Business Analytics: \$26,010

CPT programs

Master level programs

Applicant types

- F-1 Transfer student
- Change of Status
- F-1 initial students





Degree Program

MS

- Executive MS in Data Science and Analytics
- Executive MBA
- Executive MS in Information Technology & Cybersecurity
- Executive MS in Information Technology & Project Management
- Executive MS Health Informatics

3 Enrollment Window

Jan, March, May, July, September, November

4 Campus Location

Henniker, NH

5 Application fee

No application fee

6 Scholarship

No Scholarship

Tuition

- Executive MS in Data Science and Analytics: \$17,952
- Executive MBA: \$19,800
- Executive MS in Information Technology & Cybersecurity: \$17,952
- Executive MS in Information Technology & Project Management: \$19,800
- Executive MS Health Informatics: \$17,952

CPT programs

Master level programs

Applicant types

- F-1 Transfer student
- Change of Status
- F-1 initial students

1 Program Duration

Master Program: 20-month to 2-year

2 Campus Session

One weekend each month





Degree Program (* STEM concentration available)

BA*

- Business Administration
- Accounting
- Information Technology*
- Sports Management
- Professional Studies

Master*

- Computer Science*
- Business Administration
- Data Science*

1 Program Duration

- Bachelor: 3 - 4 year
- Master: 1.5 - 2.5 year

2 Campus Session

- Bachelor: One onsite class per week
 - Master: One onsite class per month
- Please note that for some Master's programs, such as MS in Forensic Psychology and Public Health, the onsite sessions will be held during weekdays.

3 Enrollment Window

Jan, May, Sep

4 Campus Location

- New Rochelle, NY

5 Application fee

\$50 can be waived

6 Scholarship

Provide scholarship options, but no guarantees

Tuition

- Bachelor Programs: \$72,000
- Master Programs (Already has a master's degree in the U.S.): \$25,908
- Master Programs (Do not have a master's degree in the U.S.): \$38,112

CPT programs

Master level programs

Applicant types

- F-1 Transfer student
- Change of Status
- F-1 initial students
- Reinstatement