

Students Semester Mark Analysis

Number of Students

14

Average Mark

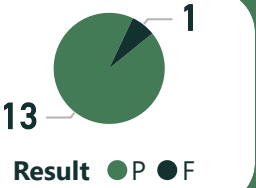
383

Maximum Mark

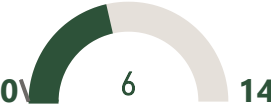
473

All-Pass Percentage


92



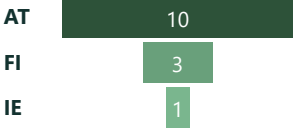
Students who have Attendance Over 75%



Languages



NME



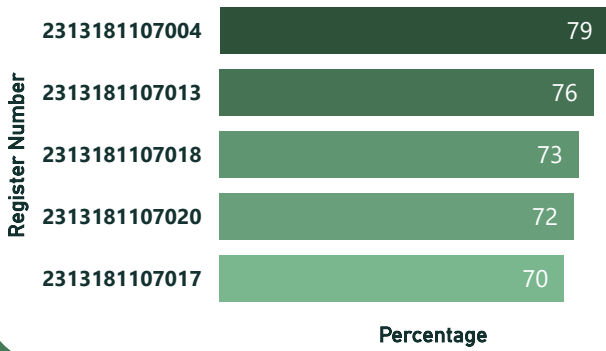
Students Table

Register Number	Student Name	Total Mark	Percentage
2313181107002	Arjun Kumar R	326	54
2313181107003	Aditya Singh V	310	52
2313181107004	Rohan Mehta S	473	79
2313181107007	Shaurya Verma K	342	57
2313181107008	Vihaan Rao T	405	68
2313181107011	Kabir Sharma D	393	66
2313181107013	Ananya Reddy S	459	76
2313181107015	Aanya Iyer L	288	48
2313181107016	Kavya Joshi R	347	58
2313181107017	Ishita Shah N	421	70
2313181107018	Riya Menon K	437	73
2313181107019	Meera Chauhan P	341	57
2313181107020	Saanvi Desai A	429	72
2313181107021	Priya Kulkarni H	390	65

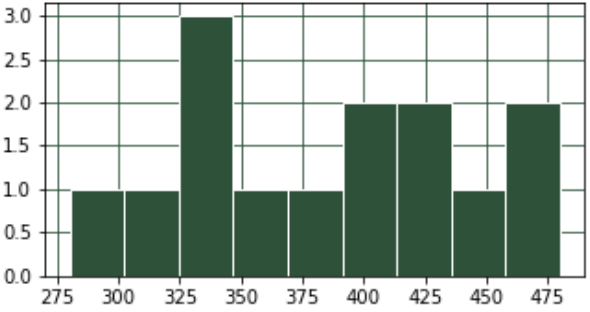
Detained Students

2313181107010	Karan Pillai M	Arabic	Advanced Tamil
2313181107012	Aarav Nair P	Arabic	Advanced Tamil

Top 5 Performers



Marks Distribution



Remainder

NME:
FI - Fundamentals Of Investment
AT - Advance Tamil
IE - Islamic Economics

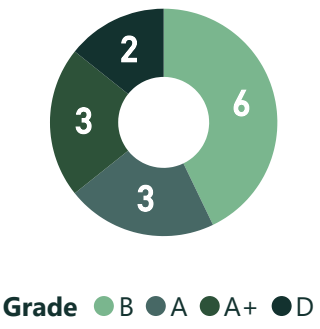
Subjects:
Min - Minimum
Avg - Average
Max - Maximum

Subject-wise Performance Overview

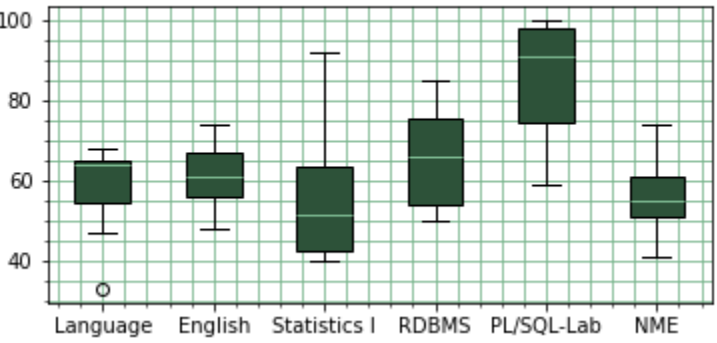
- **Box:** Shows the range of the middle 50% of data.
- **Median:** The central value dividing the data.
- **Whiskers:** Lines showing the data spread.
- **Outliers:** Points significantly outside normal range.

This Dashboard excludes data for detained students to maintain consistency and accuracy.

Grades



Subject-wise Performance Overview



Attendance Distribution

