

AtliQ Hardwares

FILTERS































region	All
market	All
division	All

Customer

Net Sales Performance

All values in USD

Customers	Net_Sales_2019	Net_Sales_2020	Net_Sales_2021	21 vs 20
Acclaimed Stores	1.4M	2.9M	10.9M	378.08%
All-Out		0.2M	0.8M	495.70%
Amazon	12.2M	37.5M	82.1M	218.87%
Argos (Sainsbury's)	0.4M	0.7M	2.3M	305.98%
Atlas Stores	0.2M	0.7M	3.2M	470.34%
Atliq e Store	7.2M	23.7M	53.0M	223.83%
AtliQ Exclusive	9.6M	17.7M	61.1M	345.77%
BestBuy	0.9M	1.8M	6.3M	356.08%
Boulanger	0.2M	0.8M	4.1M	492.93%
Chip 7	0.6M	1.3M	5.5M	416.07%
Chiptec		0.4M	3.0M	722.03%
Control	0.9M	2.2M	7.7M	349.23%
Coolblue	0.5M	1.2M	4.2M	360.00%
Costco	1.1M	2.8M	9.3M	337.37%
Croma	1.7M	2.5M	7.5M	305.11%
Currys (Dixons Carphone)	0.3M	0.8M	1.9M	246.94%
Digimarket	0.8M	1.7M	4.1M	241.05%
Ebay	2.6M	6.3M	15.2M	242.16%
Electricalsara Stores	0.1M	0.6M	1.9M	285.96%
Electricalsbea Stores		0.1M	0.7M	504.64%
Electricalslance Stores	0.1M	0.7M	2.3M	313.34%
Electricalslytical	1.8M	2.6M	11.9M	457.50%
Electricalsocity	2.3M	3.5M	12.4M	358.75%
Electricalsquipo Stores	0.2M	0.7M	3.6M	535.32%
Elite	0.4M	0.8M	4.1M	495.52%
Elkjøp	0.5M	1.3M	5.2M	391.90%
Epic Stores	0.4M	0.9M	4.2M	446.06%
Euronics	0.4M	0.9M	3.9M	444.67%
Expert	0.8M	1.8M	6.4M	363.98%
Expression	1.7M	3.0M	9.8M	328.24%
Ezone	1.5M	2.0M	7.9M	391.62%
Flawless Stores	0.1M	0.5M	1.8M	396.28%
Flipkart	2.9M	8.3M	19.3M	231.03%
Fnac-Darty	0.5M	0.8M	2.9M	349.77%
Forward Stores	0.6M	1.5M	4.1M	271.97%
Girias	1.5M	2.1M	8.7M	419.29%
Info Stores	0.1M	0.5M	1.8M	384.09%

Insight	0.4M	1.0M	2.8M	 271.84%
Integration Stores		0.2M	1.4M	 887.19%
Leader	4.7M	6.0M	18.8M	 314.81%
Logic Stores	0.2M	0.9M	4.8M	 515.17%
Lotus	1.5M	2.1M	8.1M	 382.61%
Neptune	1.0M	3.4M	16.1M	 471.50%
Nomad Stores	0.5M	1.6M	4.0M	 246.89%
Notebillig	0.2M	0.4M	1.1M	 287.39%
Nova		0.0M	0.4M	 2664.92%
Novus	1.9M	3.7M	9.9M	 264.20%
Otto	0.3M	0.4M	1.2M	 298.58%
Premium Stores	0.5M	1.1M	3.9M	 353.09%
Propel	1.6M	2.5M	10.8M	 440.64%
Radio Popular	0.5M	1.5M	5.3M	 362.56%
Radio Shack	0.8M	1.7M	5.4M	 311.51%
Reliance Digital	1.6M	2.6M	9.7M	 377.90%
Relief	0.4M	1.0M	4.1M	 403.57%
Sage	4.8M	6.4M	20.7M	 321.52%
Saturn	0.2M	0.4M	1.2M	 310.46%
Sorefoz	0.6M	1.1M	4.7M	 433.63%
Sound	0.6M	1.7M	4.4M	 260.26%
Staples	1.2M	2.9M	8.8M	 306.95%
Surface Stores	0.1M	0.5M	2.1M	 398.80%
Synthetic	1.9M	4.4M	12.2M	 275.98%
Taobao	0.2M	1.3M	3.3M	 248.66%
UniEuro	0.6M	1.6M	7.3M	 457.03%
Vijay Sales	1.7M	2.1M	8.5M	 397.78%
Viveks	1.6M	2.2M	7.8M	 348.10%
walmart	1.3M	2.6M	9.7M	 370.45%
Zone	0.3M	1.6M	5.3M	 336.20%
Grand Total	87.5M	196.7M	598.9M	304.48%