

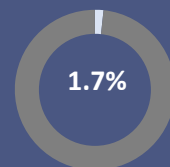


ROAD ACCIDENT DASHBOARD

Total Casualties **409110**

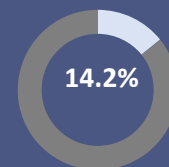
Fatal Casualties

6998



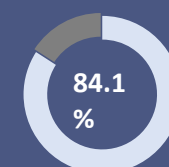
Serious Casualties

58186



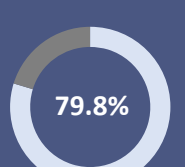
Slight Casualties

343926



Casualties by Car

326310



Total Casualties by vehicle type

326310

32816

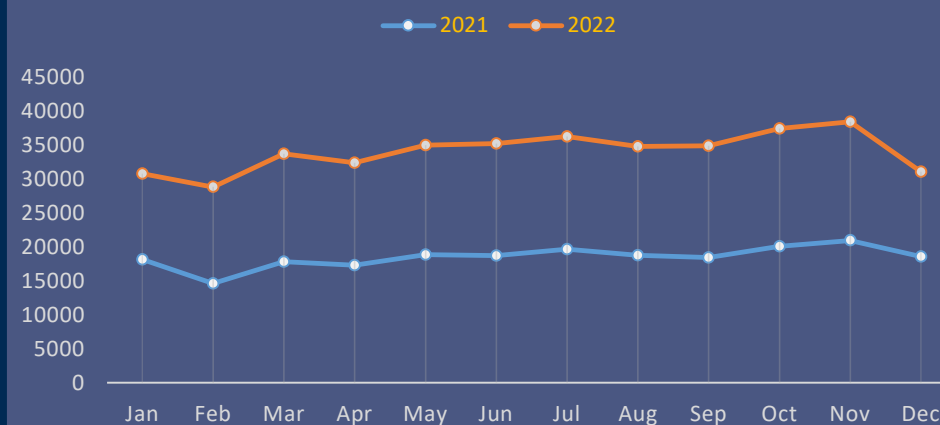
12622

33006

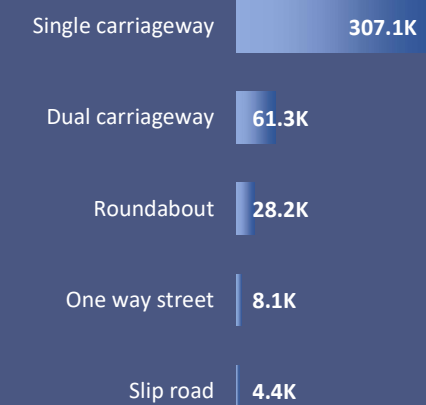
1000

3356

CY Casualties vs PY Casualties Monthly Trend



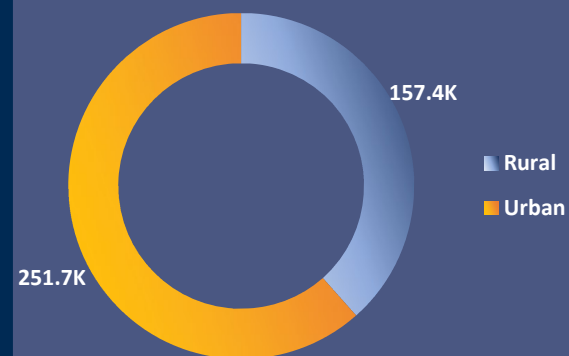
Casualties by Road Type



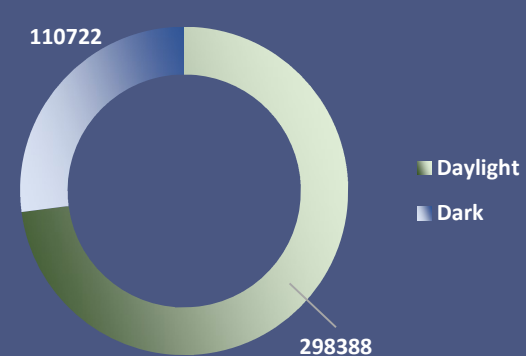
Casualties by Road Surface



Casualties by Location/Area



Casualties by Day Condition



Filter Panel

Accident Date

All Periods MONTHS ▾

2021 2022

SEP OCT NOV DEC JAN

◀ ▶

Urban_or_Ru...

Rural

Urban