

# Road Accident Analysis

Road Surface

All

Weather Conditions

All

CY Casualties

195.7K

-11.9%

CY Accidents

144.4K

-11.7%

CY Fatal Casualties

2.9K

-32.5%

CY Serious Casualties

27.0K

-16.2%

CY Slight Casualties

165.8K

-10.6%

## Casualties by Vehicle Type



Agricultural

399



Bike

15610



Bus

6573



Car

155804



Others

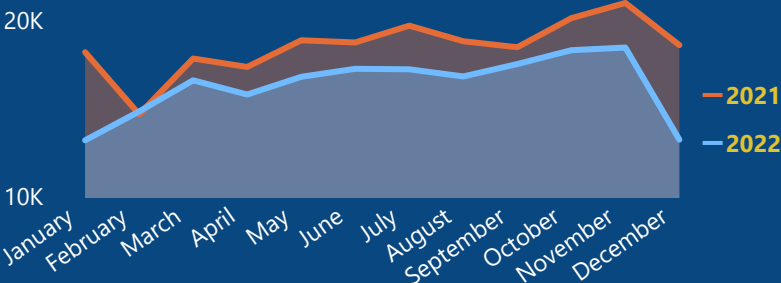
1446



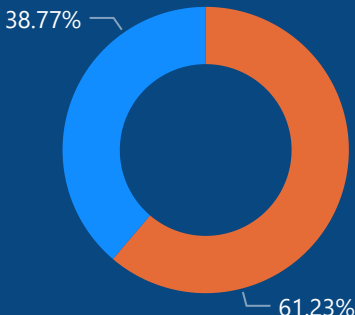
Van

15905

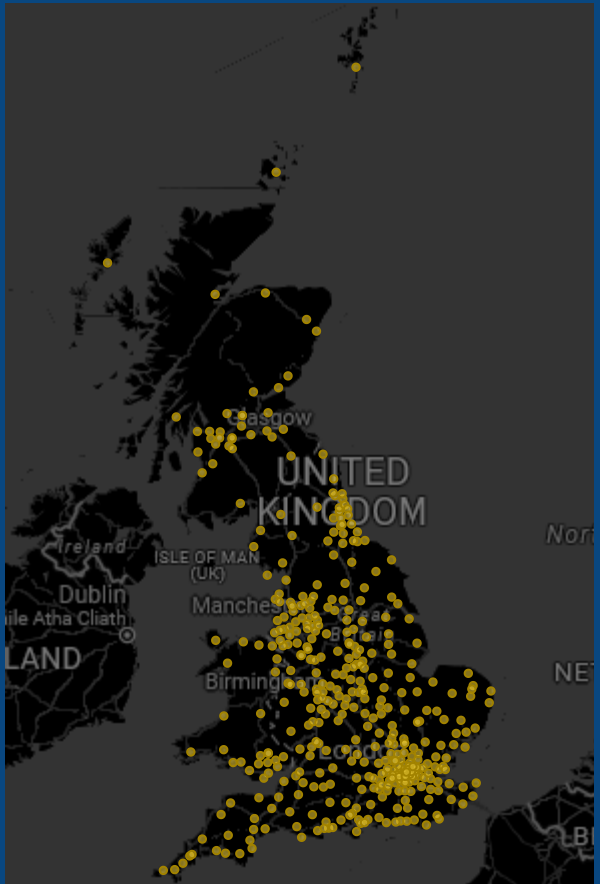
## CY Casualties vs PY Casualties Monthly Trend



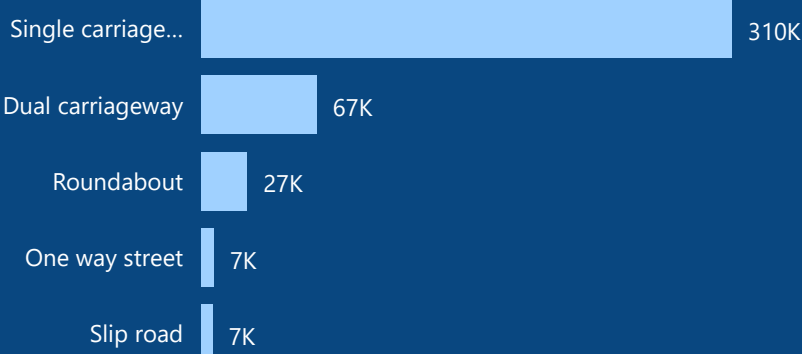
## Casualties by Urban/Rural



## Casualties by Location



## Casualties by Road Type



## Casualties by Urban/Rural

