

4.25M

Total Transactions

14.59K

Unique Cards Used

8.93

Avg. Duration (Hrs.)

Select Date

11/6/2019

4/30/2025

Select Term

All

Select Month

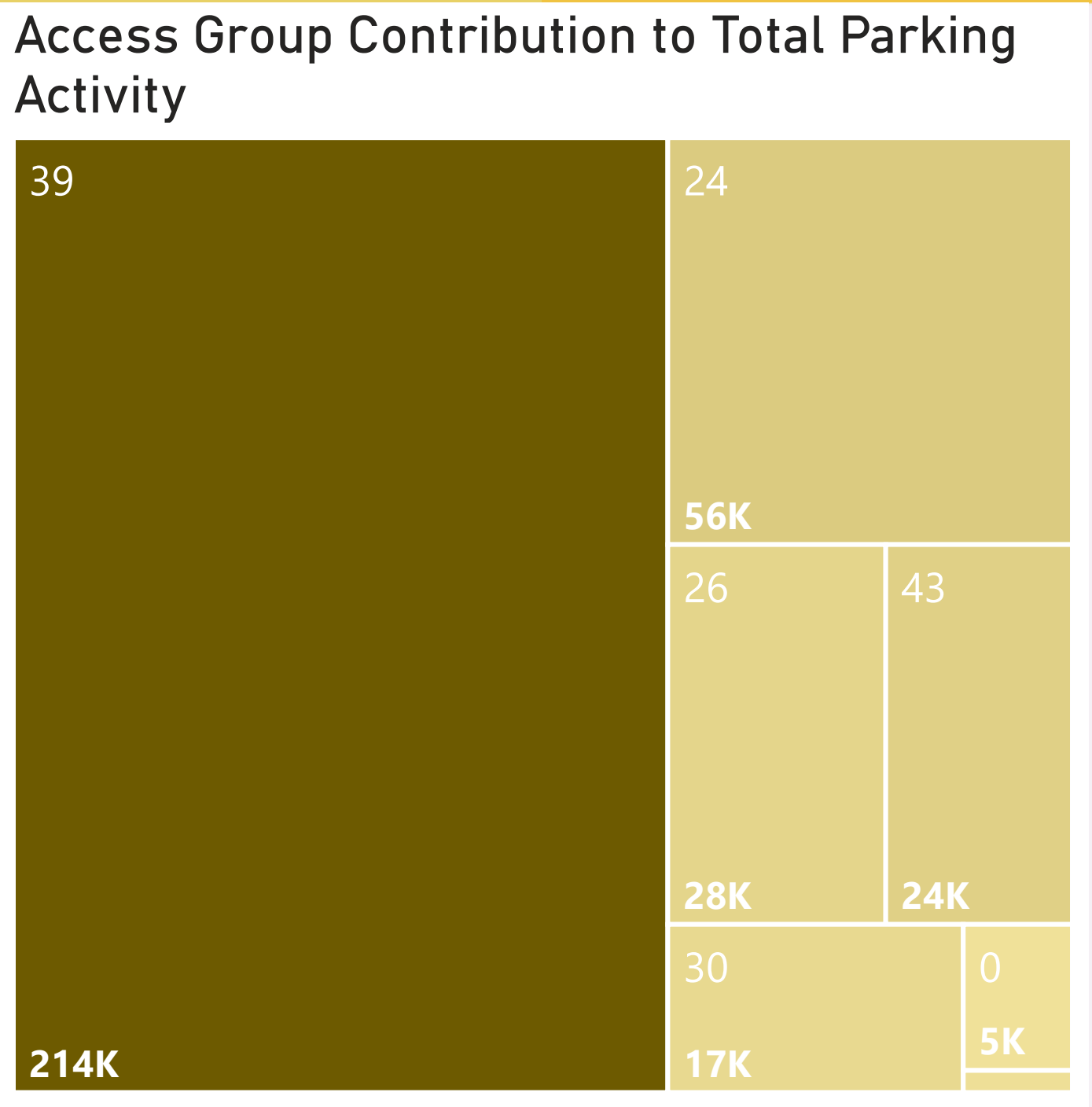
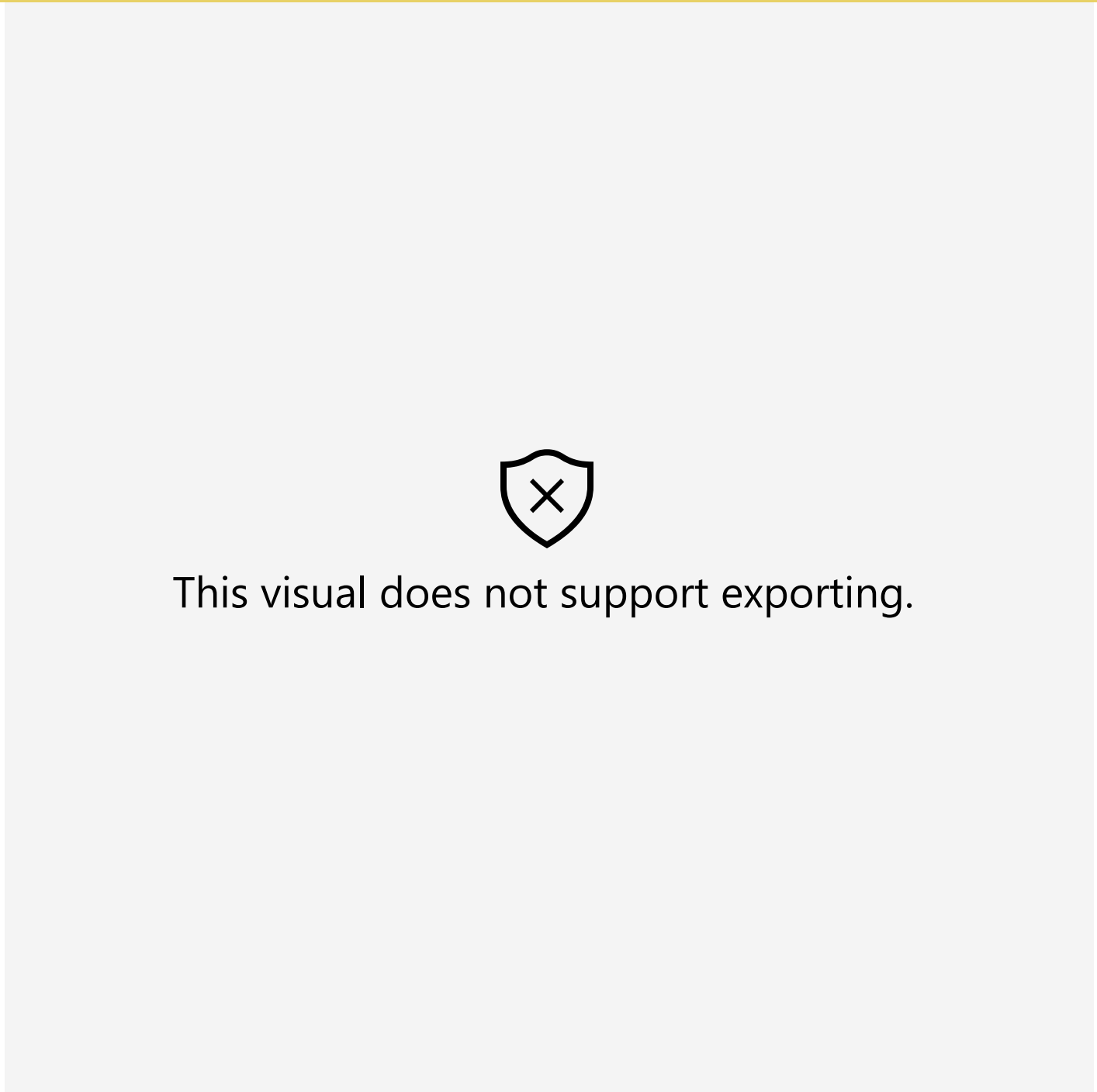
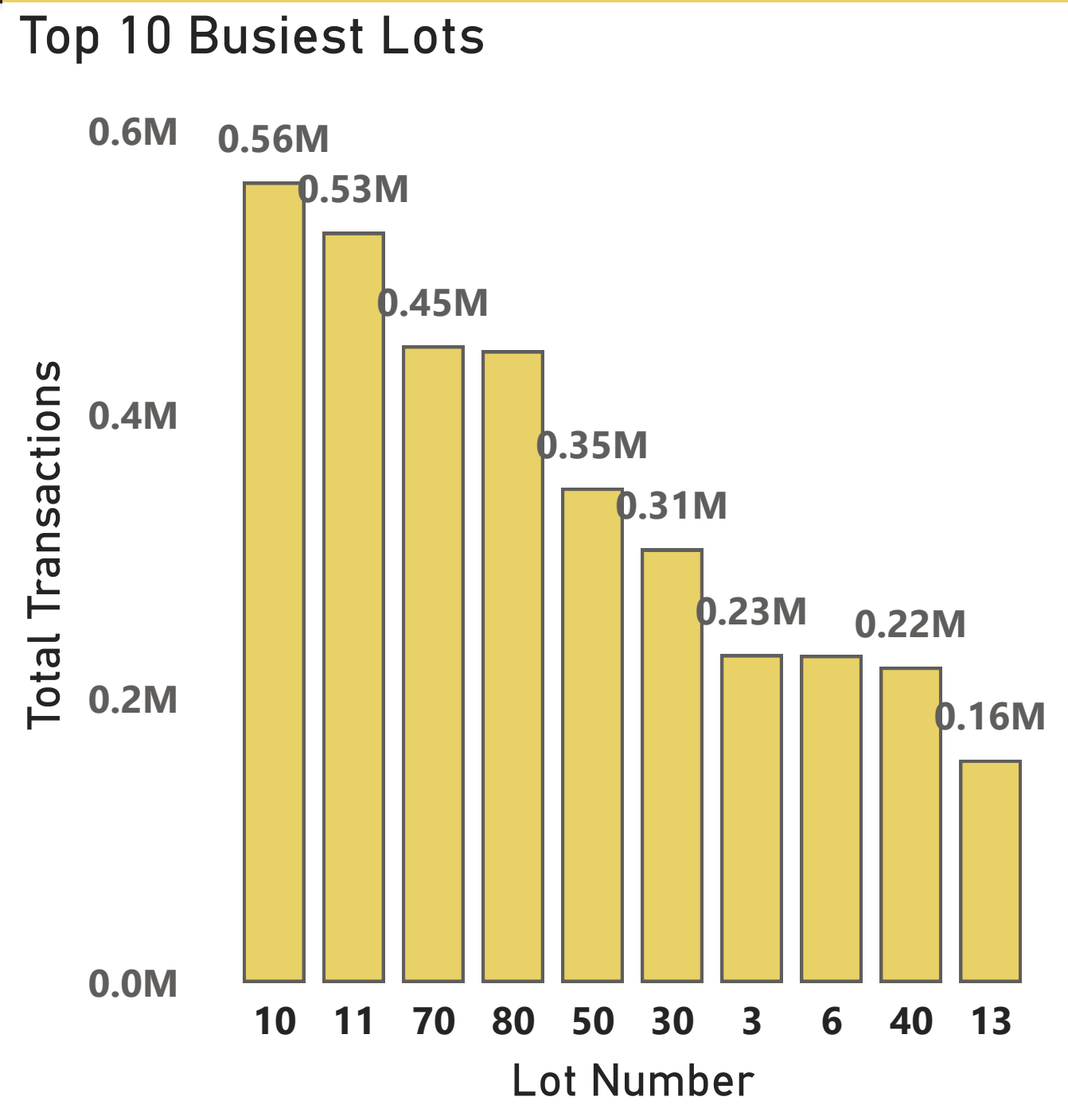
All

Choose Lot

All

Select Day

All



Usage by Hours (12 AM to 12 PM)																								
Entry Day	0	1	2	3	4	5	6	7	8	9	10	11	12	13	14	15	16	17	18	19	20	21	22	23
Monday	881	996	1290	4743	4199	16229	63595	115490	103572	47109	28678	23881	31341	29314	33938	23459	40333	21697	48502	11294	8815	8415	12691	2819
Tuesday	1077	1323	1412	4939	4350	17129	73075	127909	115423	50961	30815	25702	34534	32219	36756	24278	44136	23853	53147	11851	9558	9184	14670	2962
Wednesday	1101	1221	1556	5081	4579	17860	74245	127802	117171	50893	30844	26120	34497	32447	37309	24824	42961	23835	51877	12378	10425	9674	15086	3678
Thursday	1565	1912	1863	5451	4905	17749	69462	122476	110233	50516	30272	24876	32872	31167	35412	23347	41464	21708	49087	11537	9487	9349	14305	3325
Friday	1463	1721	1919	5065	4790	17115	69439	111000	95956	45346	28347	22476	28083	27279	33278	17403	31555	16942	47789	9859	7551	8338	10540	3047
Saturday	1473	1536	1656	2001	4254	12133	72625	25926	19429	17085	16897	14429	12692	11750	20082	10020	8364	9954	44503	7853	5652	5394	6575	2185
Sunday	1211	1200	1431	1844	3541	9846	72162	22362	14773	13879	16325	15620	14383	14095	24146	16450	15915	13480	45433	8413	5953	5279	9603	2185

Forecasted Parking Volume with 95% Confidence (Next 6 Months)

