

Recorded Steps

This file contains all the steps and information that was recorded to help you describe the recorded steps to others. Before sharing this file, you should verify the following:

- The steps below accurately describe the recording.
- There is no information below or on any screenshots that you do not want others to see.

Passwords or any other text you typed were not recorded, except for function and shortcut keys that you used.

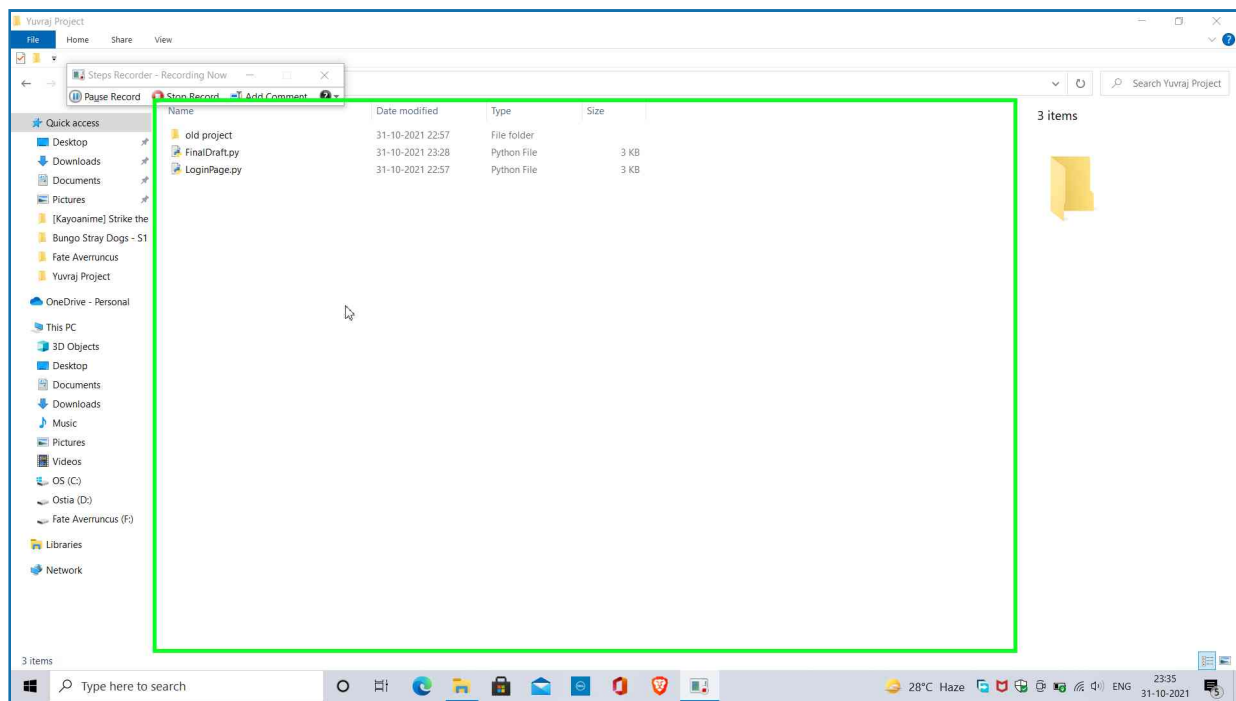
You can do the following:

- [Review the recorded steps](#)
- [Review the recorded steps as a slide show](#)
- [Review the additional details](#)

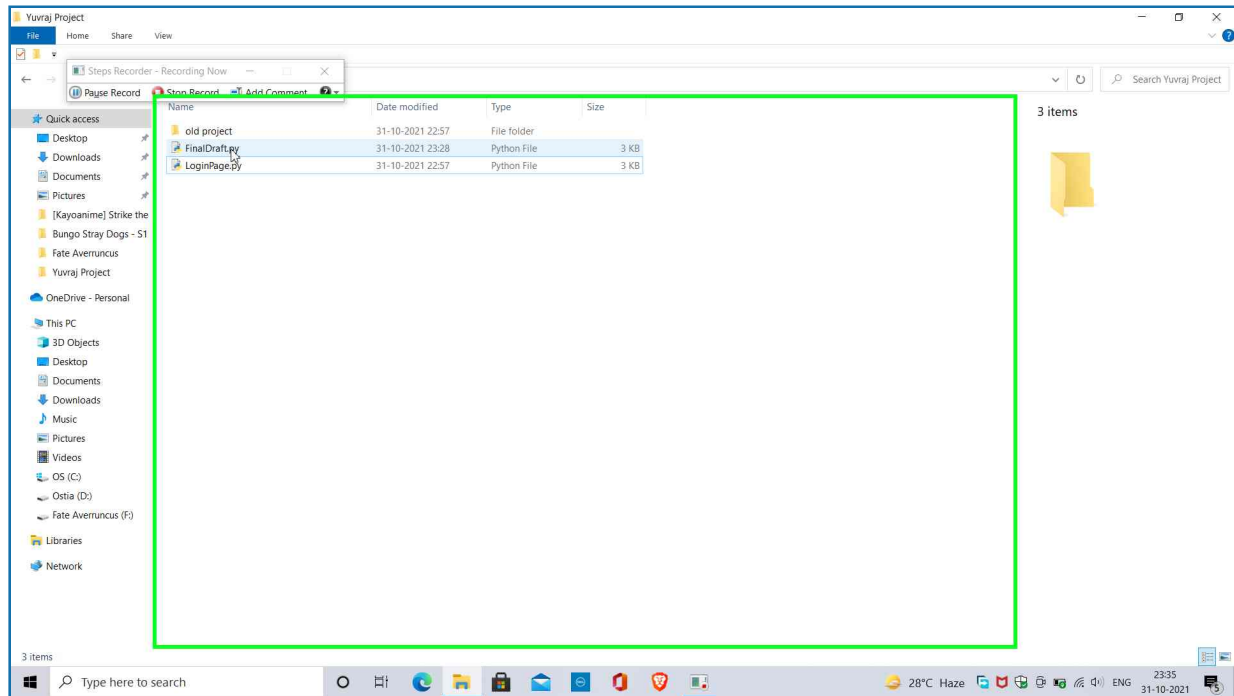
Steps

[Next](#)

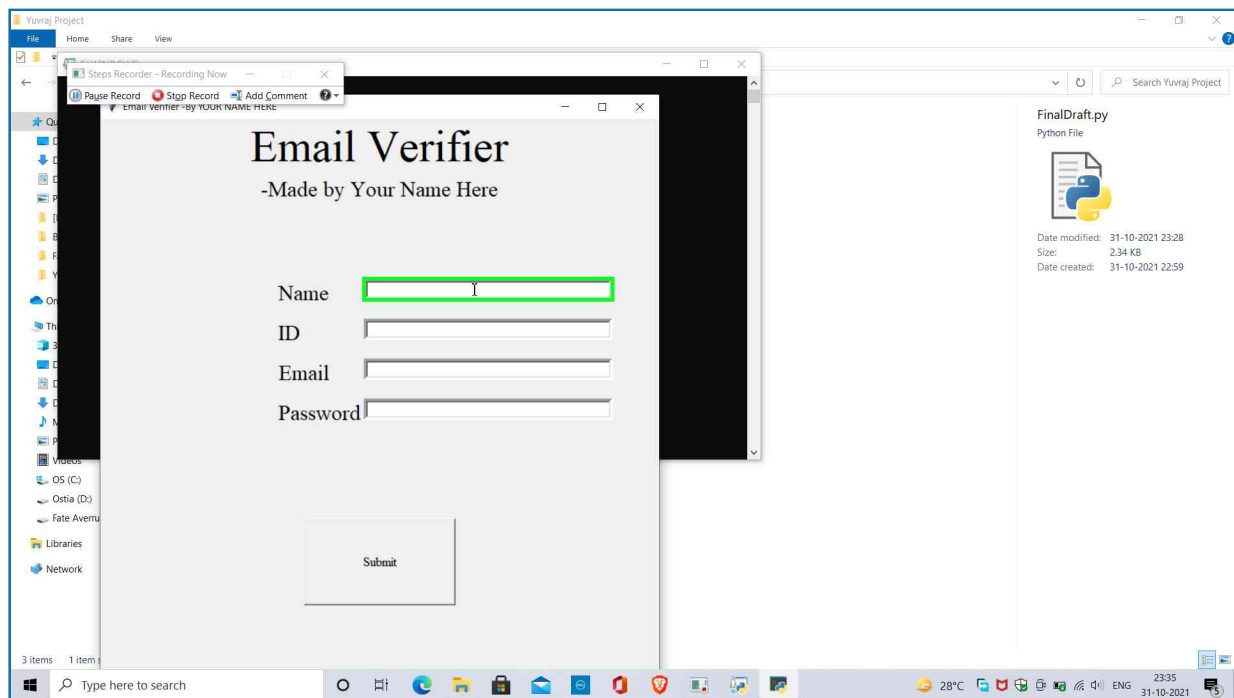
Step 1: (31-10-2021 23:35:01) User left click on "Items View (list)" in "Yuvraj Project"

[Previous](#) [Next](#)

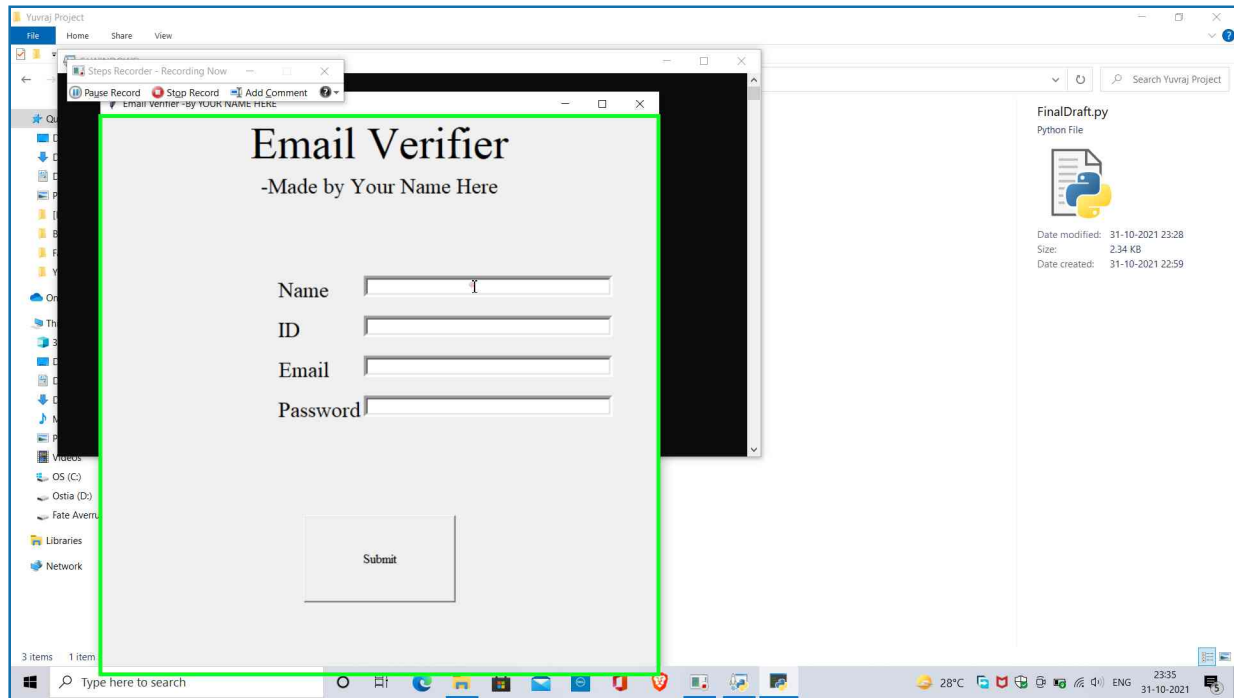
Step 2: (31-10-2021 23:35:02) User left double click on "Name (edit)" in "Yuvraj Project"

[Previous](#) [Next](#)

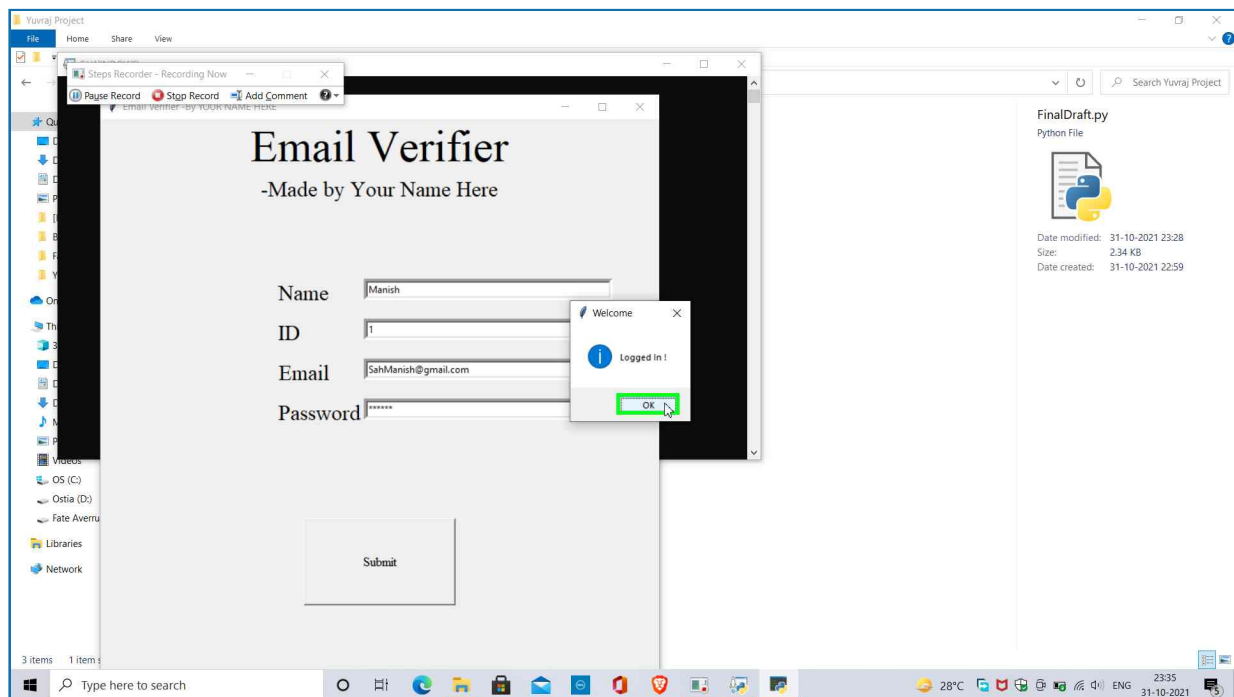
Step 3: (31-10-2021 23:35:06) User left click on "Email Verifier -By YOUR NAME HERE (window)" in "Email Verifier -By YOUR NAME HERE"

[Previous](#) [Next](#)

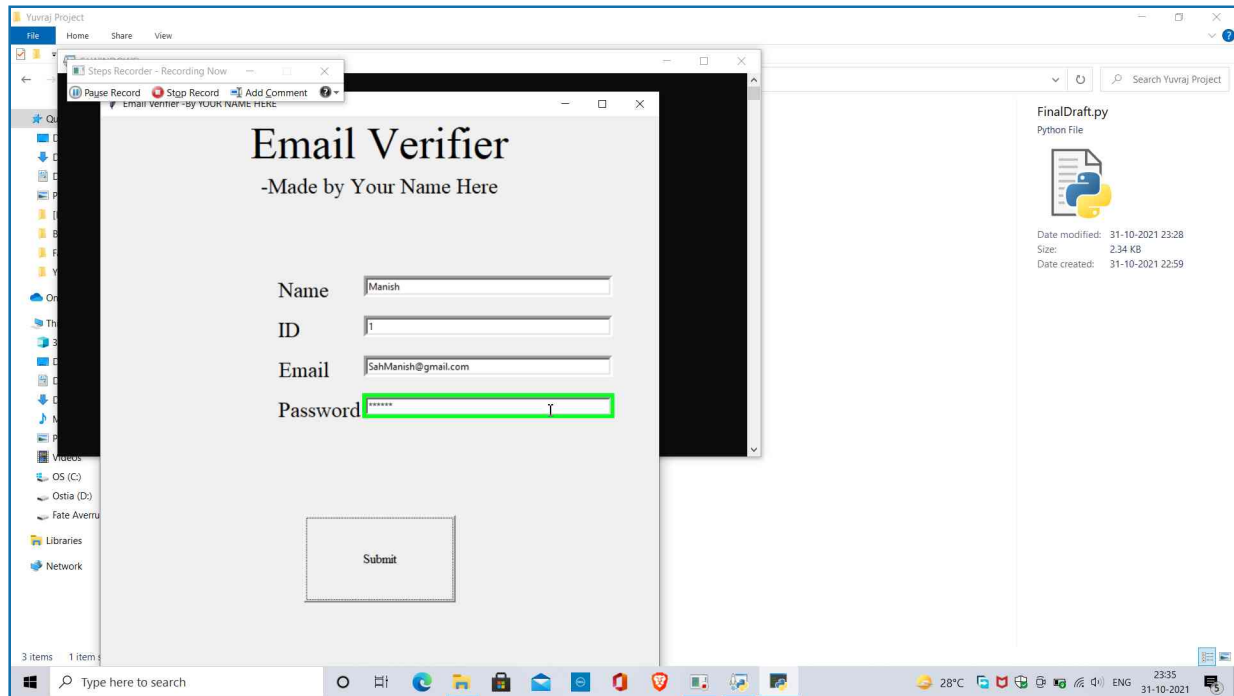
Step 4: (31-10-2021 23:35:07) User keyboard input on "Email Verifier -By YOUR NAME HERE (window)" in "Email Verifier -By YOUR NAME HERE" [... Tab ... Tab ... Tab ... Tab ...]

[Previous](#) [Next](#)

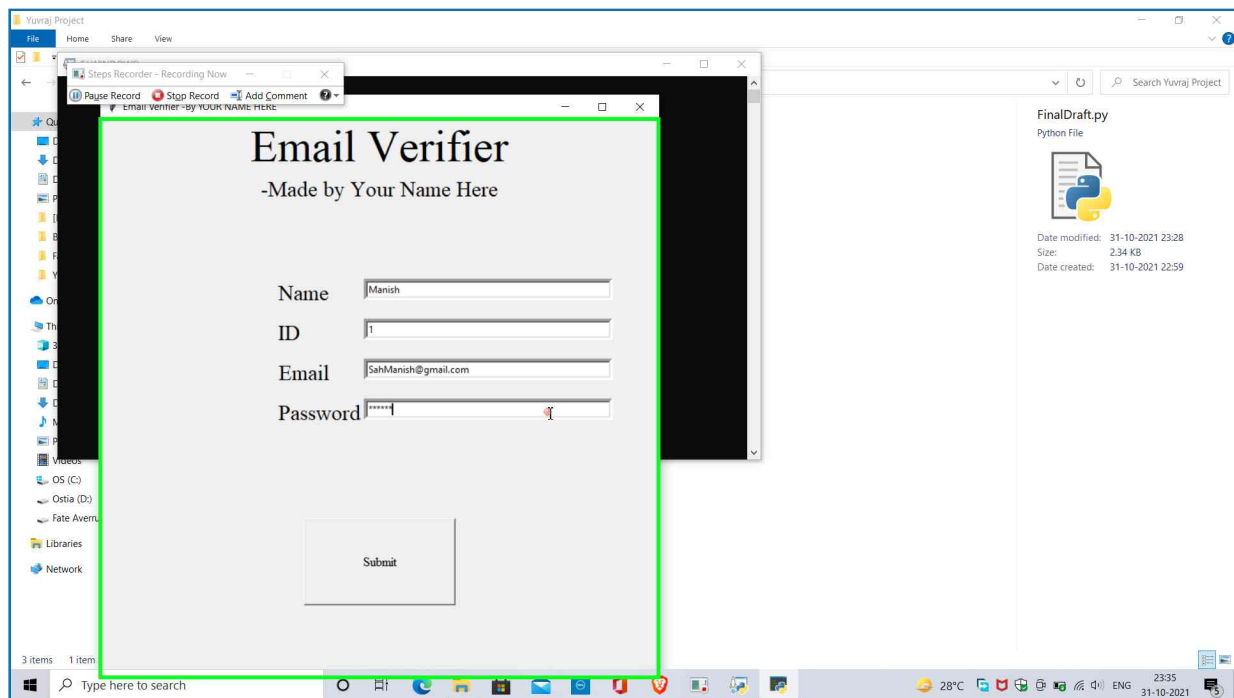
Step 5: (31-10-2021 23:35:26) User left click on "OK (button)" in "Welcome"

[Previous](#) [Next](#)

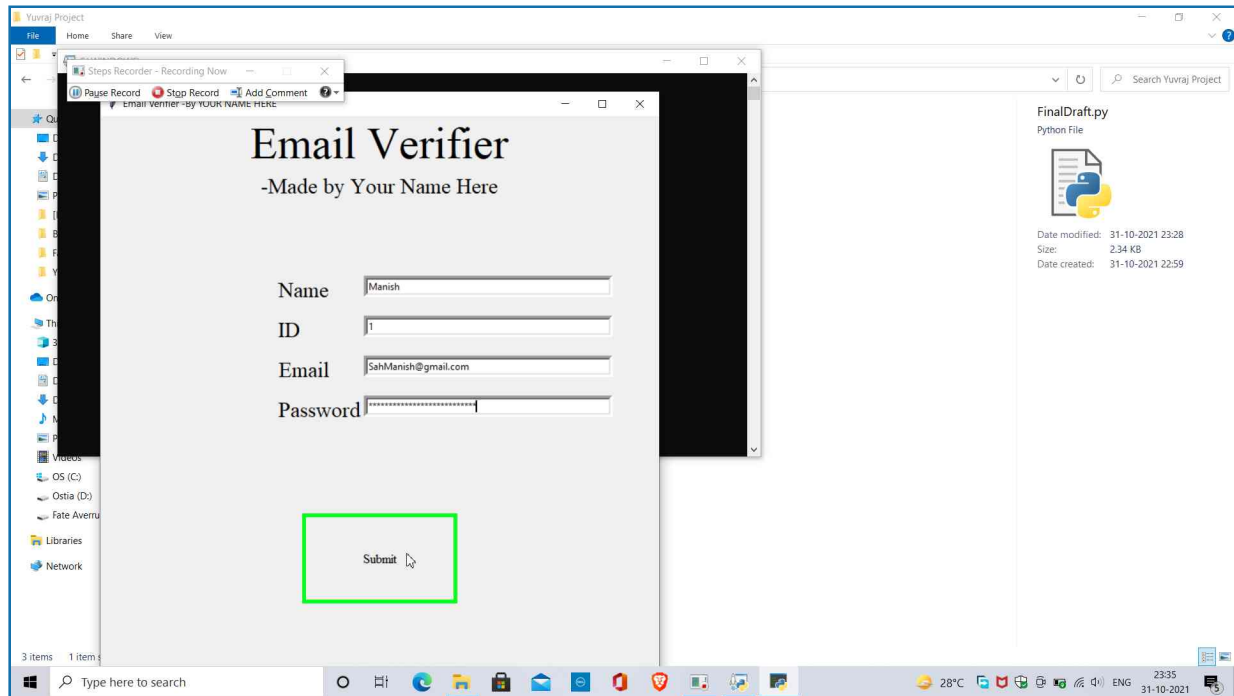
Step 6: (31-10-2021 23:35:27) User left click on "Email Verifier -By YOUR NAME HERE (window)" in "Email Verifier -By YOUR NAME HERE"

[Previous](#) [Next](#)

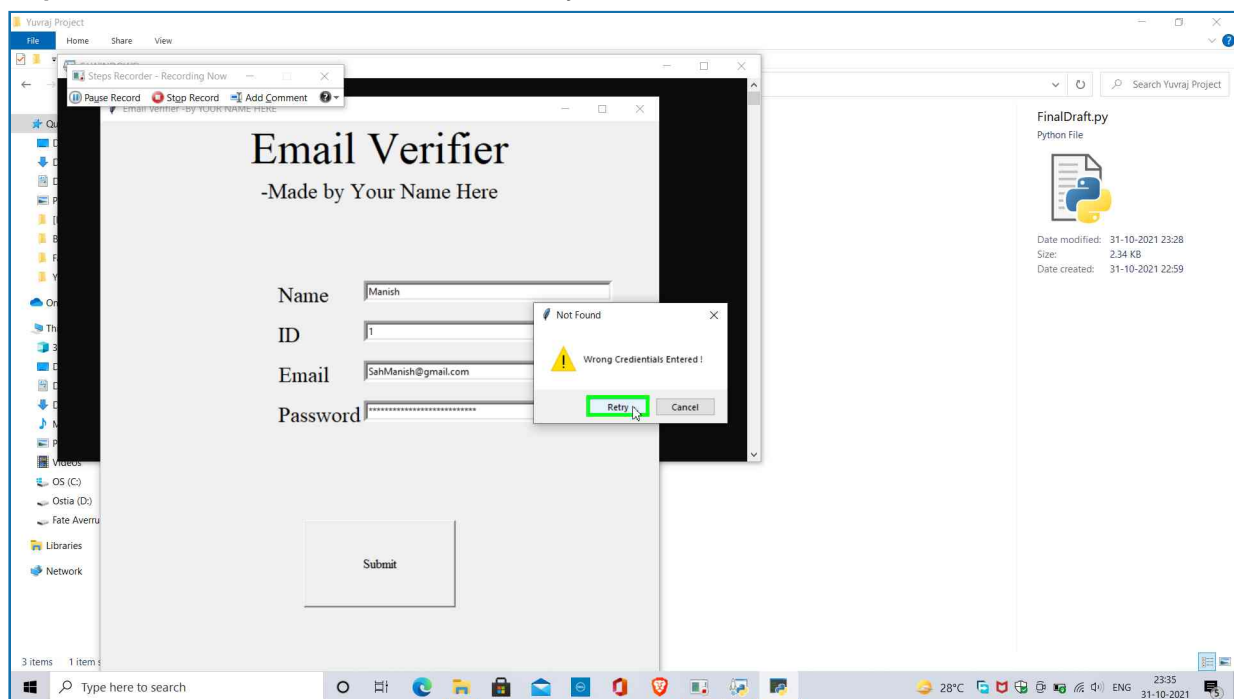
Step 7: (31-10-2021 23:35:28) User keyboard input on "Email Verifier -By YOUR NAME HERE (window)" in "Email Verifier -By YOUR NAME HERE" [CapsLock ...]

[Previous](#) [Next](#)

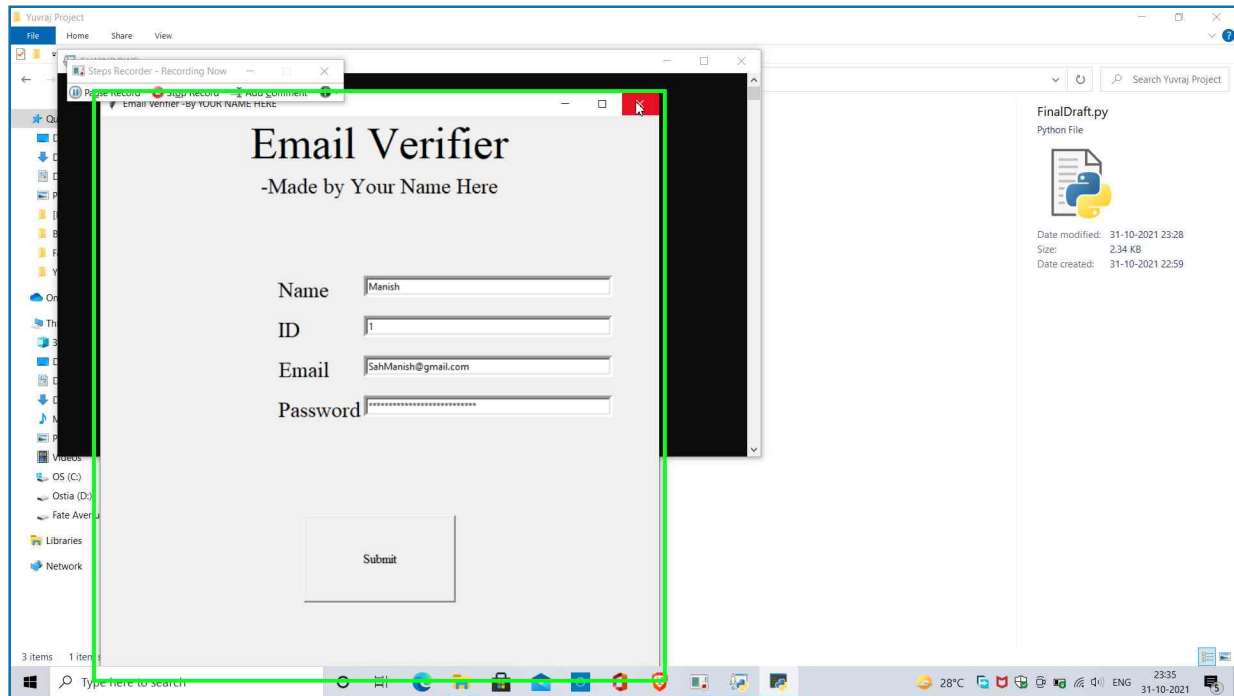
Step 8: (31-10-2021 23:35:30) User left click on "Email Verifier -By YOUR NAME HERE (window)" in "Email Verifier -By YOUR NAME HERE"

[Previous](#) [Next](#)

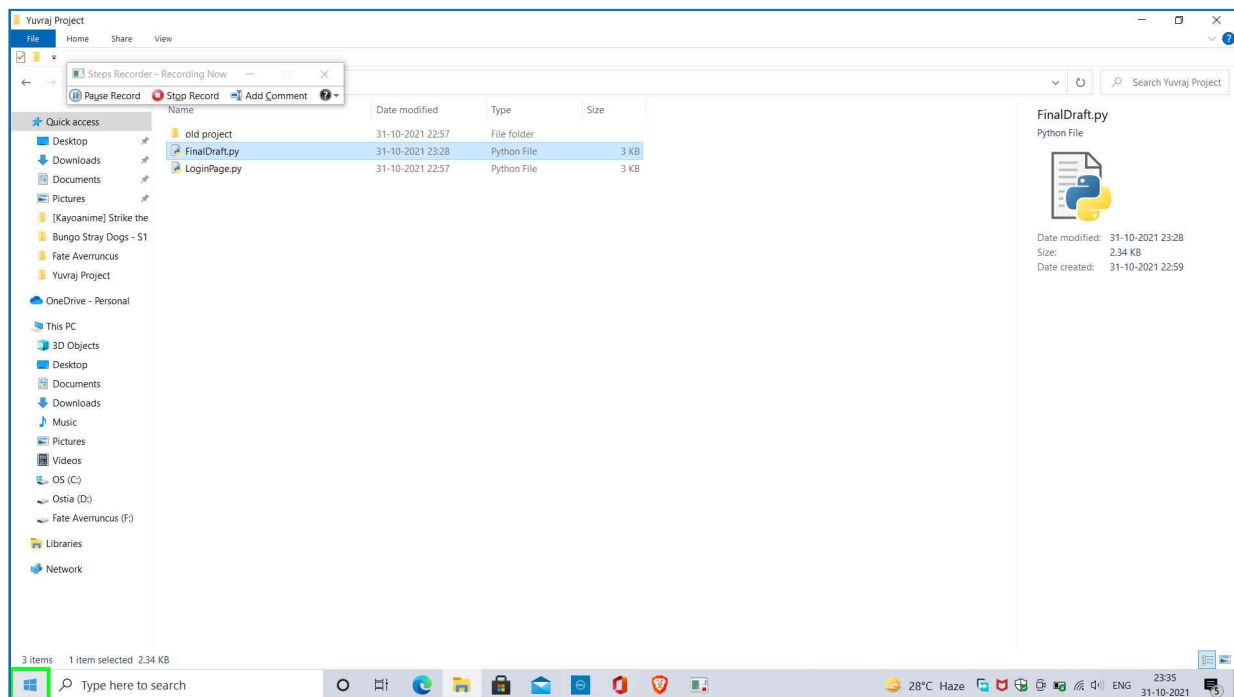
Step 9: (31-10-2021 23:35:32) User left click on "Retry (button)" in "Not Found"

[Previous](#) [Next](#)

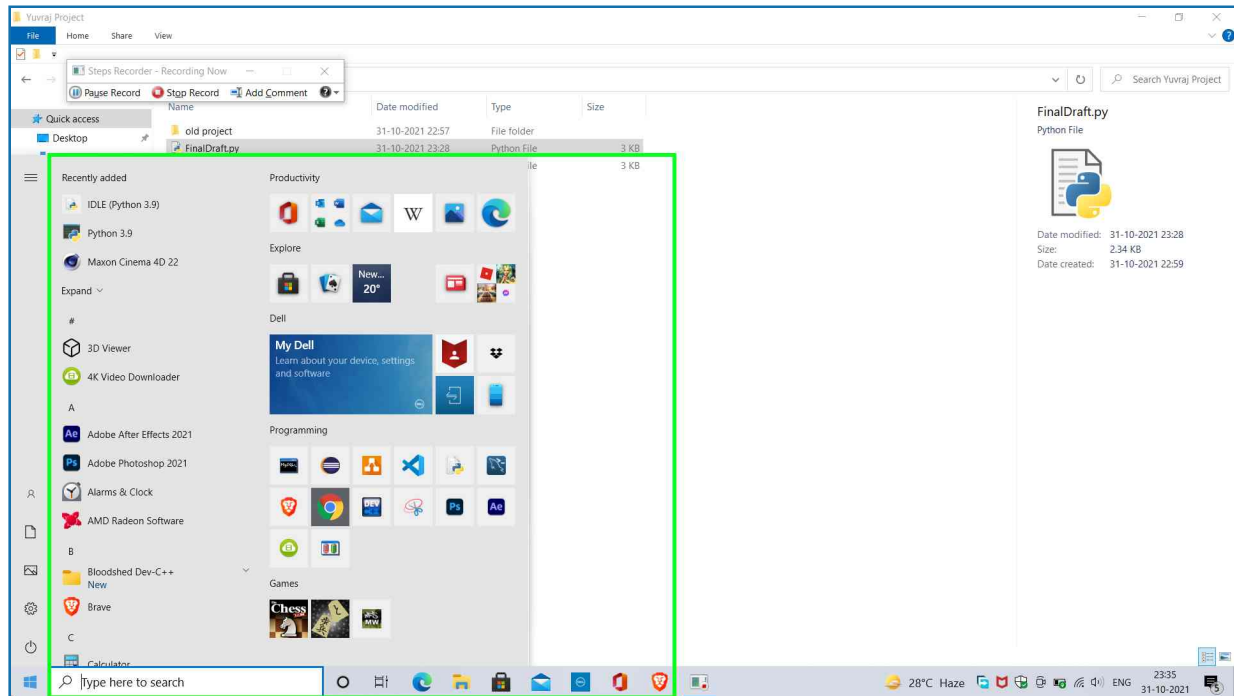
Step 10: (31-10-2021 23:35:36) User left click on "Close (button)" in "Email Verifier -By YOUR NAME HERE"

[Previous](#) [Next](#)

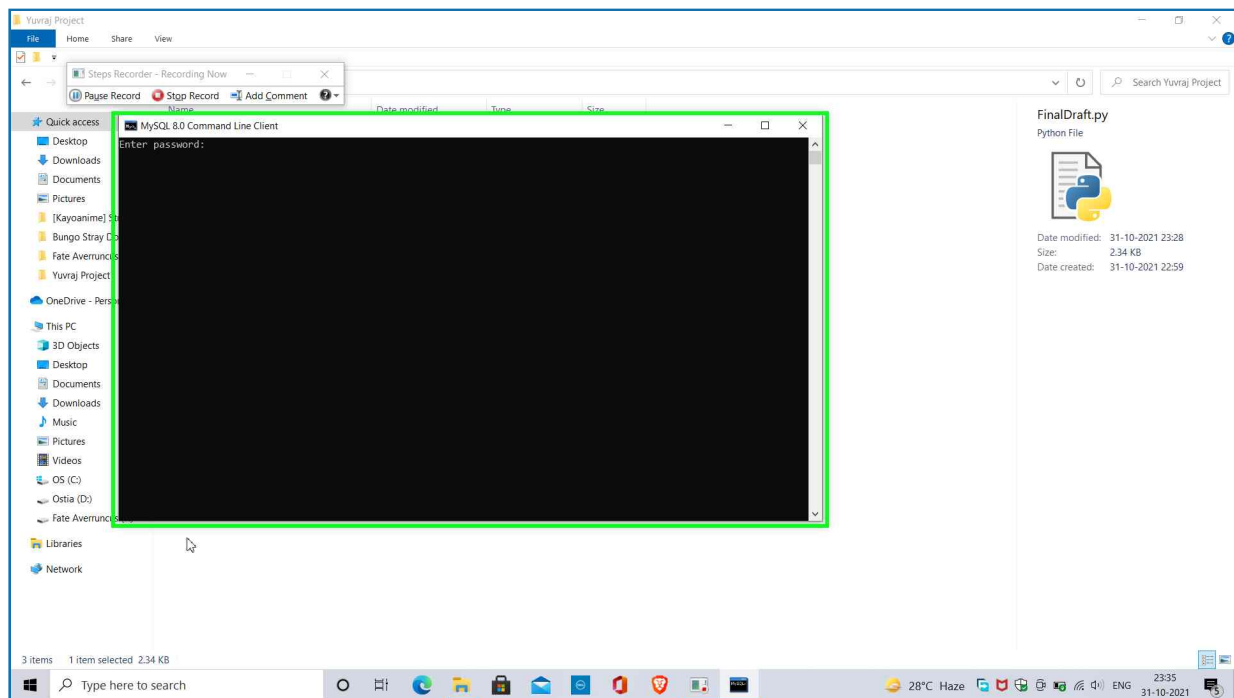
Step 11: (31-10-2021 23:35:37) User left click on "Start (button)"

[Previous](#) [Next](#)

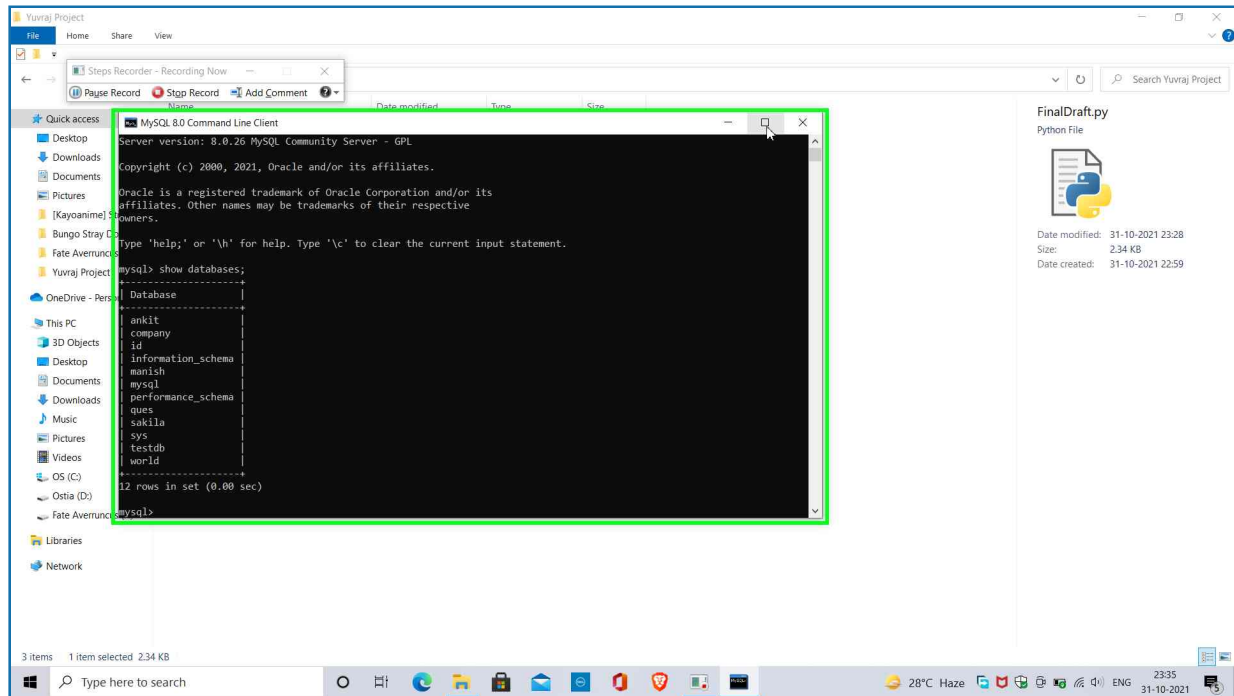
Step 12: (31-10-2021 23:35:38) User keyboard input on "Search (window)" in "Search" [... Enter]

[Previous](#) [Next](#)

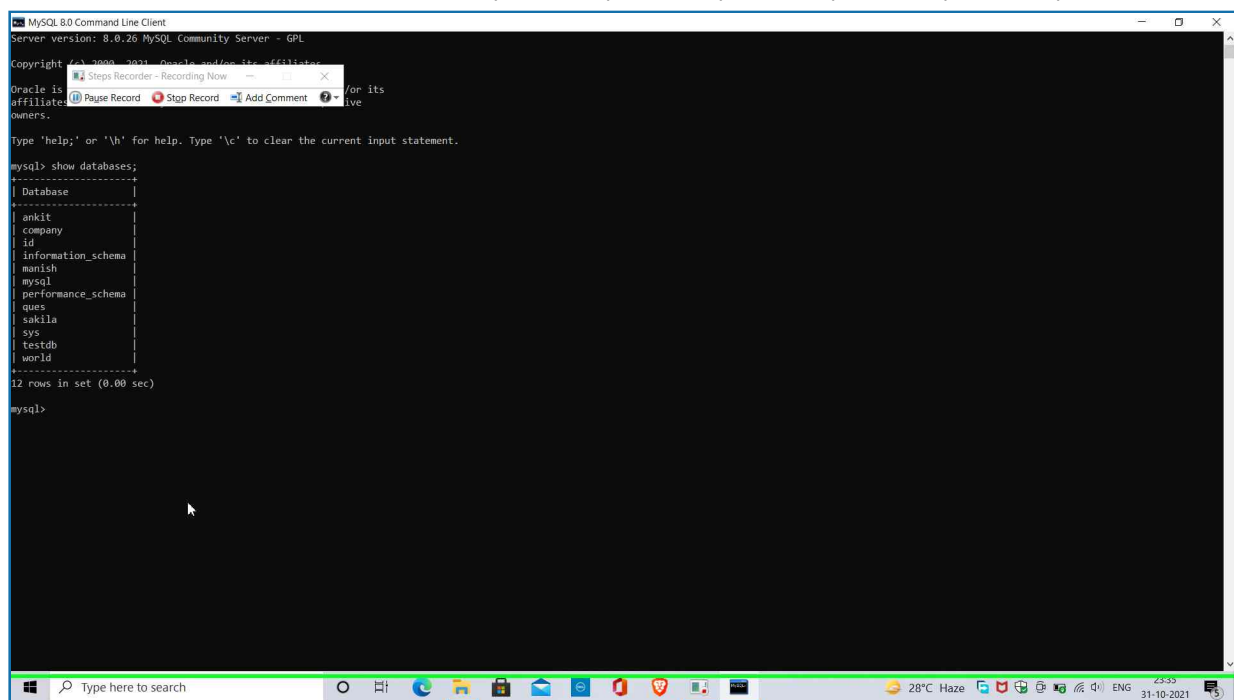
Step 13: (31-10-2021 23:35:42) User keyboard input on "MySQL 8.0 Command Line Client (window)" in "MySQL 8.0 Command Line Client" [... Shift-Shift CapsLock ... Enter ... Enter]

[Previous](#) [Next](#)

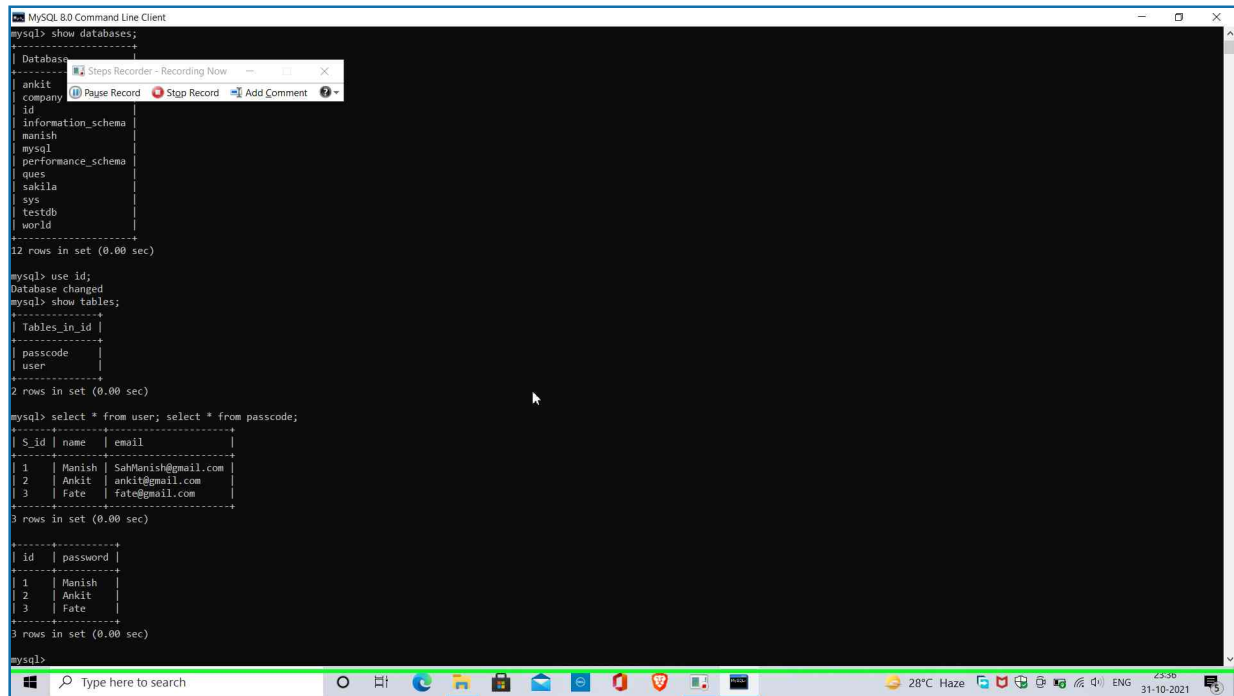
Step 14: (31-10-2021 23:35:55) User left click on "Text Area (document)" in "MySQL 8.0 Command Line Client"

[Previous](#) [Next](#)

Step 15: (31-10-2021 23:35:57) User keyboard input on "MySQL 8.0 Command Line Client (window)" in "MySQL 8.0 Command Line Client" [... Enter ... Enter ... Backspace Backspace Backspace Backspace Backspace Backspace ... Enter]

[Previous](#) [Next](#)

Step 16: (31-10-2021 23:36:26) User left click on "Text Area (document)" in "MySQL 8.0 Command Line Client"



```

mysql> show databases;
+-----+
| Database |
+-----+
| ankit    |
| company |
| id       |
| information_schema |
| manish   |
| mysql    |
| performance_schema |
| ques     |
| sakila   |
| sys      |
| testdb   |
| world    |
+-----+
12 rows in set (0.00 sec)

mysql> use id;
Database changed
mysql> show tables;
+-----+
| Tables_in_id |
+-----+
| passcode     |
| user         |
+-----+
2 rows in set (0.00 sec)

mysql> select * from user; select * from passcode;
+-----+
| S_id | name | email |
+-----+
| 1    | Manish | SahManish@gmail.com |
| 2    | Ankit | ankit@gmail.com |
| 3    | Fate | fate@gmail.com |
+-----+
3 rows in set (0.00 sec)

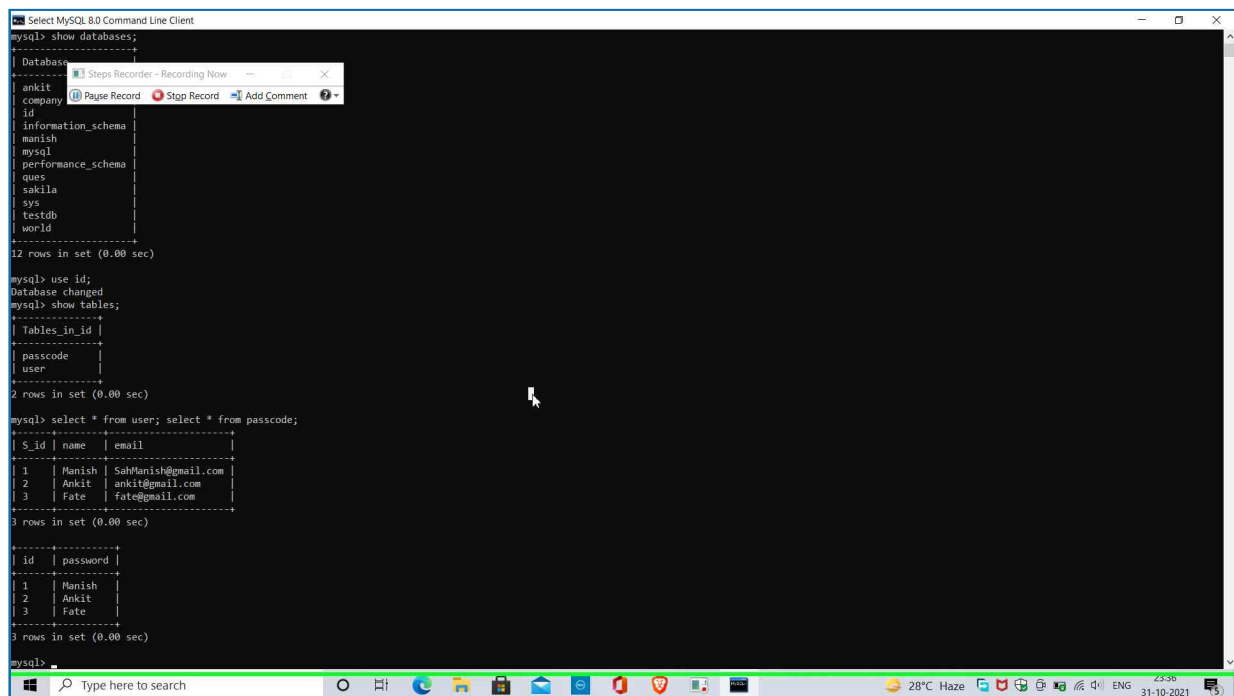
+-----+
| id | password |
+-----+
| 1  | Manish   |
| 2  | Ankit    |
| 3  | Fate     |
+-----+
3 rows in set (0.00 sec)

mysql>

```

[Previous](#) [Next](#)

Step 17: (31-10-2021 23:36:28) User left click on "Text Area (document)" in "Select MySQL 8.0 Command Line Client"



```

mysql> show databases;
+-----+
| Database |
+-----+
| ankit    |
| company |
| id       |
| information_schema |
| manish   |
| mysql    |
| performance_schema |
| ques     |
| sakila   |
| sys      |
| testdb   |
| world    |
+-----+
12 rows in set (0.00 sec)

mysql> use id;
Database changed
mysql> show tables;
+-----+
| Tables_in_id |
+-----+
| passcode     |
| user         |
+-----+
2 rows in set (0.00 sec)

mysql> select * from user; select * from passcode;
+-----+
| S_id | name | email |
+-----+
| 1    | Manish | SahManish@gmail.com |
| 2    | Ankit | ankit@gmail.com |
| 3    | Fate | fate@gmail.com |
+-----+
3 rows in set (0.00 sec)

+-----+
| id | password |
+-----+
| 1  | Manish   |
| 2  | Ankit    |
| 3  | Fate     |
+-----+
3 rows in set (0.00 sec)

mysql>

```

[Previous](#) [Next](#)

Step 18: (31-10-2021 23:36:30) User left click on "Text Area (document)" in "Select MySQL 8.0 Command Line Client"

```

mysql> show databases;
+-----+
| Database |
+-----+
| ankit    |
| company |
| id       |
| information_schema |
| manish   |
| mysql    |
| performance_schema |
| ques     |
| sakila   |
| sys      |
| testdb   |
| world    |
+-----+
12 rows in set (0.00 sec)

mysql> use id;
Database changed
mysql> show tables;
+-----+
| Tables_in_id |
+-----+
| passcode     |
| user         |
+-----+
2 rows in set (0.00 sec)

mysql> select * from user; select * from passcode;
+-----+
| S_id | name | email |
+-----+
| 1    | Manish | SahManish@gmail.com |
| 2    | Ankit | ankit@gmail.com |
| 3    | Fate | fate@gmail.com |
+-----+
3 rows in set (0.00 sec)

+-----+
| id | password |
+-----+
| 1 | Manish |
| 2 | Ankit |
| 3 | Fate |
+-----+
3 rows in set (0.00 sec)

mysql>

```

[Previous](#)

Step 19: (31-10-2021 23:36:34) User left click on "File Explorer - 1 running window (button)"

```

mysql> show databases;
+-----+
| Database |
+-----+
| ankit    |
| company |
| id       |
| information_schema |
| manish   |
| mysql    |
| performance_schema |
| ques     |
| sakila   |
| sys      |
| testdb   |
| world    |
+-----+
12 rows in set (0.00 sec)

mysql> use id;
Database changed
mysql> show tables;
+-----+
| Tables_in_id |
+-----+
| passcode     |
| user         |
+-----+
2 rows in set (0.00 sec)

mysql> select * from user; select * from passcode;
+-----+
| S_id | name | email |
+-----+
| 1    | Manish | SahManish@gmail.com |
| 2    | Ankit | ankit@gmail.com |
| 3    | Fate | fate@gmail.com |
+-----+
3 rows in set (0.00 sec)

+-----+
| id | password |
+-----+
| 1 | Manish |
| 2 | Ankit |
| 3 | Fate |
+-----+
3 rows in set (0.00 sec)

mysql>

```

[Return to top of page...](#)

Additional Details

The following section contains the additional details that were recorded.

These details help accurately identify the programs and UI you used in this recording.

This section may contain text that is internal to programs that only very advanced users or programmers may understand.
Please review these details to ensure that they do not contain any information that you would not like others to see.

Recording Session: 31-10-2021 23:35:00 - 23:36:37

Recorded Steps: 19, Missed Steps: 0, Other Errors: 0

Operating System: 19041.1.amd64fre.vb_release.191206-1406 10.0.0.0.2.100

Step 1: User left click on "Items View (list)" in "Yuvraj Project"

Program: Windows Explorer, 10.0.19041.1023 (WinBuild.160101.0800), Microsoft Corporation, EXPLORER.EXE, EXPLORER.EXE

UI Elements: Items View, UIItemsView, Shell Folder View, DUIListView, Folder Layout Pane, Element, Explorer Pane, HWNDView, DUIViewWndClassName, Yuvraj Project, ShellTabWindowClass, Yuvraj Project, CabinetWClass

Step 2: User left double click on "Name (edit)" in "Yuvraj Project"

Program: Windows Explorer, 10.0.19041.1023 (WinBuild.160101.0800), Microsoft Corporation, EXPLORER.EXE, EXPLORER.EXE

UI Elements: Name, UIProperty, FinalDraft.py, UIItem, Items View, UIItemsView, Shell Folder View, DUIListView, Folder Layout Pane, Element, Explorer Pane, HWNDView, DUIViewWndClassName, Yuvraj Project, ShellTabWindowClass, Yuvraj Project, CabinetWClass

Step 3: User left click on "Email Verifier -By YOUR NAME HERE (window)" in "Email Verifier -By YOUR NAME HERE"

Program: Python, 3.9.7, Python Software Foundation, PYTHON.EXE C:\USERS\SAHMA\DESKTOP\YUVRAJ PROJECT\FINALDRAFT.PY, PYTHON.EXE

UI Elements: TkChild, TkChild, Email Verifier -By YOUR NAME HERE, TkTopLevel

Step 4: User keyboard input on "Email Verifier -By YOUR NAME HERE (window)" in "Email Verifier -By YOUR NAME HERE" [... Tab ... Tab ... Tab ... Tab ...]

Program: Python, 3.9.7, Python Software Foundation, PYTHON.EXE C:\USERS\SAHMA\DESKTOP\YUVRAJ PROJECT\FINALDRAFT.PY, PYTHON.EXE

UI Elements: TkChild, Email Verifier -By YOUR NAME HERE, TkTopLevel

Step 5: User left click on "OK (button)" in "Welcome"

Program: Python, 3.9.7, Python Software Foundation, PYTHON.EXE C:\USERS\SAHMA\DESKTOP\YUVRAJ PROJECT\FINALDRAFT.PY, PYTHON.EXE

UI Elements: OK, Button, Welcome, #32770, Email Verifier -By YOUR NAME HERE, TkTopLevel

Step 6: User left click on "Email Verifier -By YOUR NAME HERE (window)" in "Email Verifier -By YOUR NAME HERE"

Program: Python, 3.9.7, Python Software Foundation, PYTHON.EXE C:\USERS\SAHMA\DESKTOP\YUVRAJ PROJECT\FINALDRAFT.PY, PYTHON.EXE

UI Elements: TkChild, TkChild, Email Verifier -By YOUR NAME HERE, TkTopLevel

Step 7: User keyboard input on "Email Verifier -By YOUR NAME HERE (window)" in "Email Verifier -By YOUR NAME HERE" [CapsLock ...]

Program: Python, 3.9.7, Python Software Foundation, PYTHON.EXE C:\USERS\SAHMA\DESKTOP\YUVRAJ PROJECT\FINALDRAFT.PY, PYTHON.EXE

UI Elements: TkChild, Email Verifier -By YOUR NAME HERE, TkTopLevel

Step 8: User left click on "Email Verifier -By YOUR NAME HERE (window)" in "Email Verifier -By YOUR NAME HERE"

Program: Python, 3.9.7, Python Software Foundation, PYTHON.EXE C:\USERS\SAHMA\DESKTOP\YUVRAJ PROJECT\FINALDRAFT.PY, PYTHON.EXE

UI Elements: Button, TkChild, Email Verifier -By YOUR NAME HERE, TkTopLevel

Step 9: User left click on "Retry (button)" in "Not Found"

Program: Python, 3.9.7, Python Software Foundation, PYTHON.EXE C:\USERS\SAHMA\DESKTOP\YUVRAJ PROJECT\FINALDRAFT.PY, PYTHON.EXE

UI Elements: Retry, Button, Not Found, #32770, Email Verifier -By YOUR NAME HERE, TkTopLevel

Step 10: User left click on "Close (button)" in "Email Verifier -By YOUR NAME HERE"

Program: Python, 3.9.7, Python Software Foundation, PYTHON.EXE C:\USERS\SAHMA\DESKTOP\YUVRAJ PROJECT\FINALDRAFT.PY, PYTHON.EXE

UI Elements: Close, Email Verifier -By YOUR NAME HERE, TkTopLevel

Step 11: User left click on "Start (button)"

Program: Windows Explorer, 10.0.19041.1023 (WinBuild.160101.0800), Microsoft Corporation, EXPLORER.EXE, EXPLORER.EXE

UI Elements: Start, Start, Taskbar, Shell_TrayWnd

Step 12: User keyboard input on "Search (window)" in "Search" [... Enter]

Program: Search application, 10.0.19041.1266 (WinBuild.160101.0800), Microsoft Corporation, SEARCHAPP.EXE - SERVERNAME:CORTANAUUI.APPX8Z9R6JM96HW4BSBNEEGW0KYXX296WR9T.MCA, SEARCHAPP.EXE

UI Elements: Search, Windows.UI.Core.CoreWindow, Start, Windows.UI.Core.CoreWindow

Step 13: User keyboard input on "MySQL 8.0 Command Line Client (window)" in "MySQL 8.0 Command Line Client" [... Shift-Shift CapsLock ... Enter ... Enter]

Program: 8.0.26.0, MYSQL.EXE --DEFAULTS-FILE=C:\PROGRAMDATA\MYSQL\MYSQL SERVER 8.0\MY.INI -UROOT -P, MYSQL.EXE

UI Elements: MySQL 8.0 Command Line Client, ConsoleWindowClass

Step 14: User left click on "Text Area (document)" in "MySQL 8.0 Command Line Client"

Program: 8.0.26.0, MYSQL.EXE --DEFAULTS-FILE=C:\PROGRAMDATA\MYSQL\MYSQL SERVER 8.0\MY.INI -UROOT -P, MYSQL.EXE

UI Elements: Text Area, MySQL 8.0 Command Line Client, ConsoleWindowClass

Step 15: User keyboard input on "MySQL 8.0 Command Line Client (window)" in "MySQL 8.0 Command Line Client" [... Enter ... Enter ... Backspace Backspace Backspace Backspace Backspace Backspace ... Enter]

Program: 8.0.26.0, MYSQL.EXE --DEFAULTS-FILE=C:\PROGRAMDATA\MYSQL\MYSQL SERVER 8.0\MY.INI -UROOT -P, MYSQL.EXE

UI Elements: MySQL 8.0 Command Line Client, ConsoleWindowClass

Step 16: User left click on "Text Area (document)" in "MySQL 8.0 Command Line Client"

Program: 8.0.26.0, MYSQL.EXE --DEFAULTS-FILE=C:\PROGRAMDATA\MYSQL\MYSQL SERVER 8.0\MY.INI -UROOT -P, MYSQL.EXE

UI Elements: Text Area, MySQL 8.0 Command Line Client, ConsoleWindowClass

Step 17: User left click on "Text Area (document)" in "Select MySQL 8.0 Command Line Client"

Program: 8.0.26.0, MYSQL.EXE --DEFAULTS-FILE=C:\PROGRAMDATA\MYSQL\MYSQL SERVER 8.0\MY.INI -UROOT -P, MYSQL.EXE

UI Elements: Text Area, Select MySQL 8.0 Command Line Client, ConsoleWindowClass

Step 18: User left click on "Text Area (document)" in "Select MySQL 8.0 Command Line Client"

Program: 8.0.26.0, MYSQL.EXE --DEFAULTS-FILE=C:\PROGRAMDATA\MYSQL\MYSQL SERVER 8.0\MY.INI -UROOT -P, MYSQL.EXE

UI Elements: Text Area, Select MySQL 8.0 Command Line Client, ConsoleWindowClass

Step 19: User left click on "File Explorer - 1 running window (button)"

Program: Windows Explorer, 10.0.19041.1023 (WinBuild.160101.0800), Microsoft Corporation, EXPLORER.EXE, EXPLORER.EXE

UI Elements: File Explorer - 1 running window, Running applications, MSTaskListWClass, Running applications, MSTaskSwWClass, ReBarWindow32, Taskbar, Shell_TrayWnd

[Return to top of page...](#)

