

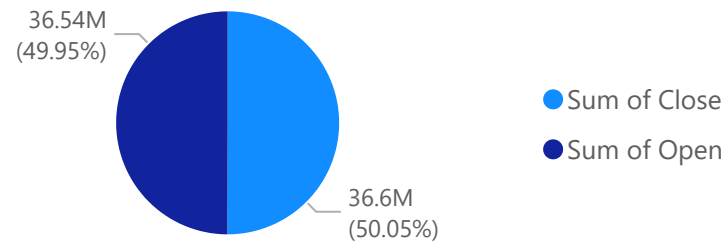
# Analysis of Crypto Currency growth in last 5 years

Year, Month, Day

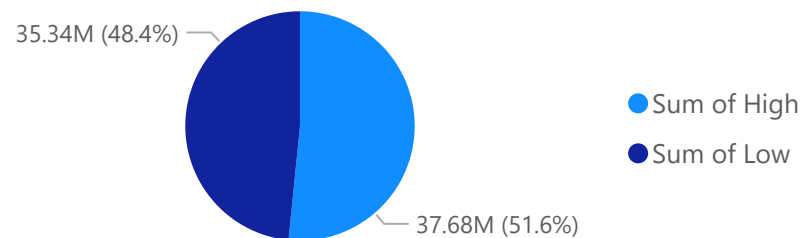
- ✓ ☐ 2013  
✓ ☐ 2014  
✓ ☐ 2015  
✓ ☐ 2016  
✓ ☐ 2017  
✓ ☐ 2018  
✓ ☐ 2019  
✓ ☐ 2020  
✓ ☐ 2021

Symbol	Sum of Marketcap
AAVE	8,71,37,55,98,872.77
ADA	1,04,47,14,60,81,729.67
ATOM	11,26,34,27,64,539.61
BNB	1,12,98,89,88,01,247.00
BTC	36,15,40,29,28,06,636.60
CRO	13,88,77,96,31,767.58
DOGE	48,59,07,08,45,681.55
DOT	52,90,73,12,51,713.87
EOS	57,78,00,17,50,802.91
ETH	9,01,17,01,44,87,265.53
LINK	34,55,07,91,56,205.60
Total	57,21,53,98,16,47,772.60

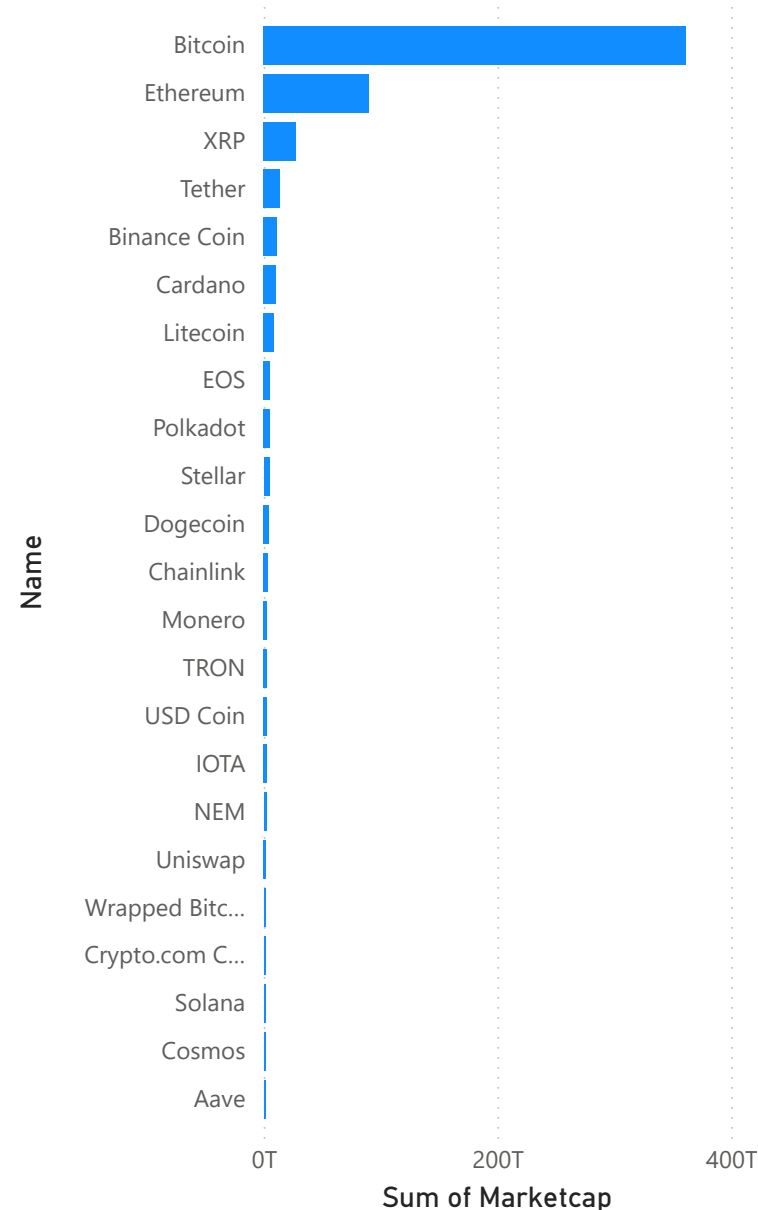
Sum of Close and Sum of Open



Sum of High and Sum of Low



Sum of Marketcap by Name

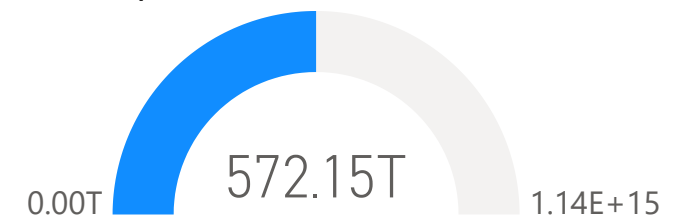


572.15T 35.34M  
Sum of Marketcap Sum of Low

37.68M 36.60M  
Sum of High Sum of Close

36.54M 112.08T  
Sum of Open Sum of Volume

Sum of Marketcap



Sum of Volume

