

\$10.23M

Sum of Revenue

\$104.47

Average of adr

367.78K

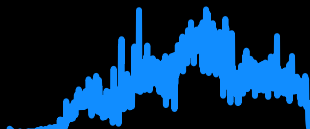
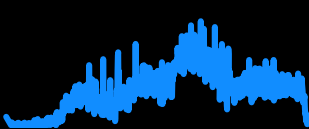
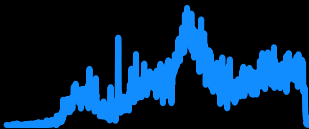
Total Nights

25.81%

Average of Discount

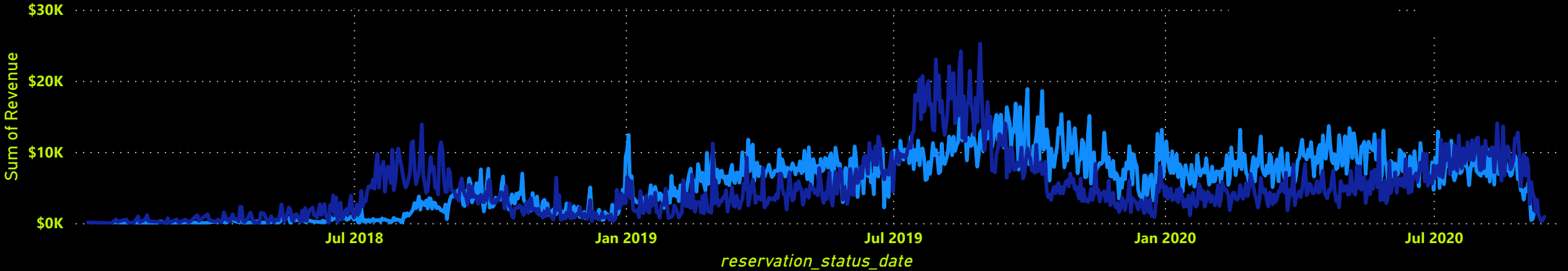
8.69K

Sum of required_car_parkin...



Sum of Revenue by reservation_status_date and hotel

hotel ● City Hotel ● Resort Hotel



Year	Sum of Revenue	Sum of required_car_parking_spaces	Parking Percentage
2018	\$12,27,653.51	1,283.00	2.49%
City Hotel	\$4,25,283.06	185.00	0.95%
Resort Hotel	\$8,02,370.46	1,098.00	3.43%
2019	\$54,90,161.46	5,161.00	2.50%
City Hotel	\$30,35,949.01	1,384.00	1.29%
Resort Hotel	\$24,54,212.44	3,777.00	3.80%
2020	\$35,12,222.13	2,248.00	2.05%
City Hotel	\$20,23,758.28	532.00	0.88%
Resort Hotel	\$14,88,463.84	1,716.00	3.51%
Total	\$1,02,30,037.09	8,692.00	2.36%

Sum of Revenue by hotel

