

Credit Card Customer Report

Week_Start_Date

All

Q4

Q3

Q2

Q1

Revenue
55M

Income
575.9M

Interest
7.8M

CSS
3.19

Swipe

Online

Chip

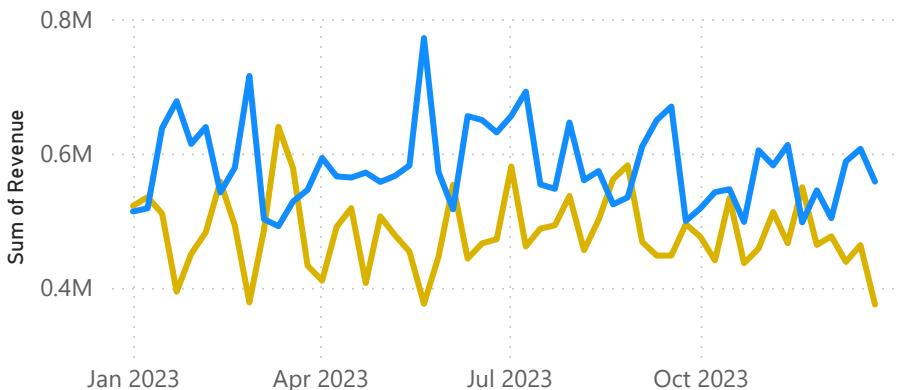
M

30.22M

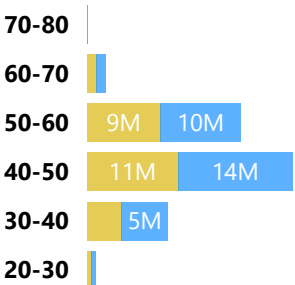
F

25.09M

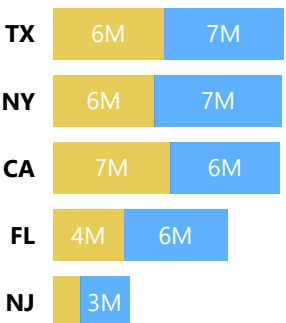
Revenue by week



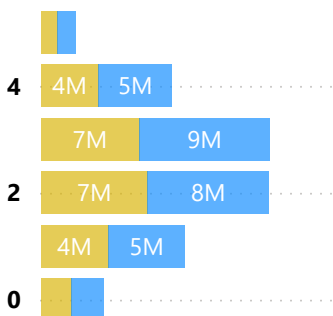
Revenue by AgeGroup



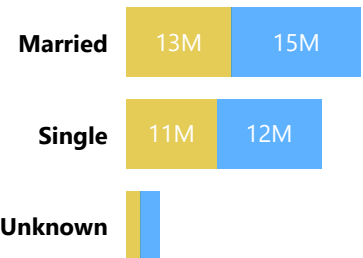
Top 5 State



Revenue by Dependent count



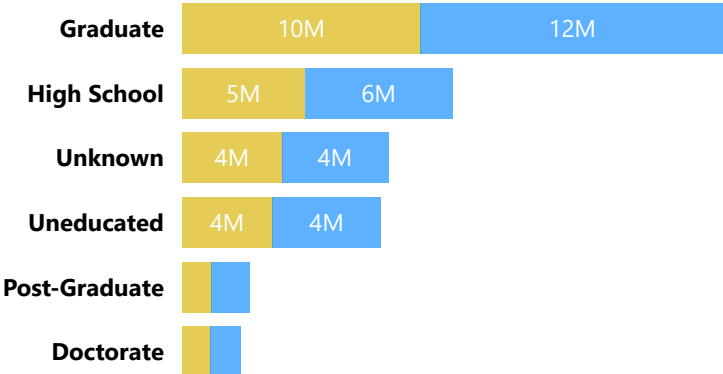
Revenue by Marital Status



Customer_Job	Sum of Revenue	Sum of Income	Sum of Interest_Earned
--------------	----------------	---------------	------------------------

Blue-collar	69,04,278.57	72262158	9,52,800.57
Businessman	1,73,87,832.31	186959919	25,39,390.31
Govt	81,11,701.37	88773989	11,60,016.37
Retirees	45,35,184.24	48675030	6,30,359.24
Selfemployeed	82,61,757.81	75313288	11,19,741.81
White-collar	1,01,14,655.93	103930055	14,41,073.93
Total	5,53,15,410.23	575914439	78,43,382.23

Revenue by Education Level



Revenue by IncomeGroup

