

# PIZZA SALES REPORT

JAN/15-DEC/15

pizza category

Veggie

08-01-2015

15-05-2015

70.74K

Total Revenue



21.60

Avg orders value



4K

Total pizza sales



3K

Total order



1.30

Avg pizza per...



Home

Best/worst seller

## Busiest Day & Time

### DAYS

Orders are highest on weekend Friday, Saturday Every Night.

### Monthly

There are maximum orders from month of July and January

## Sales Performance

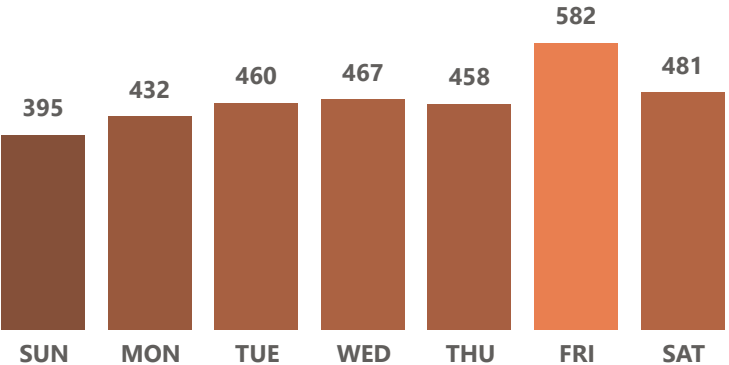
### Category

Classic category contributed maximum sales and total orders.

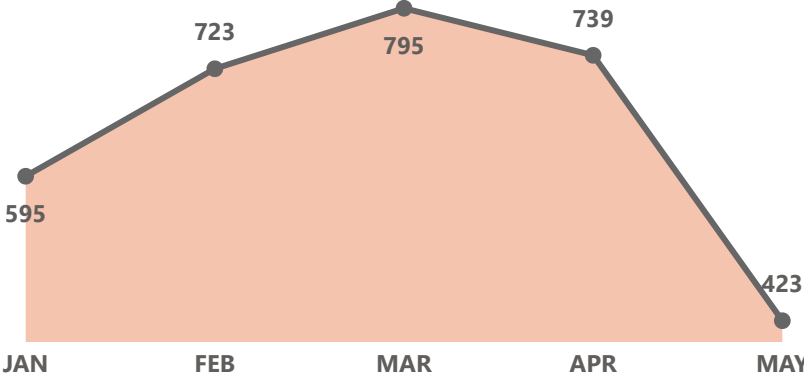
### Size

Large size pizza contributes maximum sales

## Daily Trend for Total Order



## Monthly Trend for total order

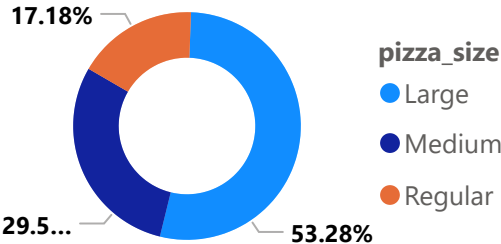


## Total pizza sold by pizza category

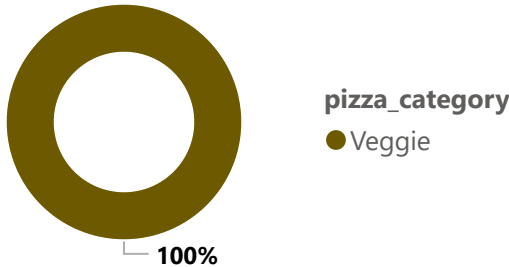
Veggie



## % of Sales by Pizza Size



## % of Sales by Pizza category



# PIZZA SALES REPORT

JAN/15-DEC/15

pizza category

Veggie

08-01-2015

15-05-2015

70.74K

Total Revenue



21.60

Avg orders value



4K

Total pizza sales



3K

Total order



1.30

Avg pizza per...



## Best selling pizzas

The **Thai chicken** pizza contributes **maximum** Revenue.

The **classic deluxe** pizza is the **most liked** pizza.

The **classic deluxe** pizza is the **most ordered** pizza.

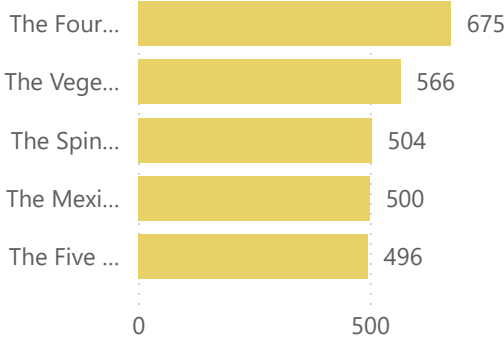
## Worst Selling pizzas

The **Brie Carre** pizza contributes **minimum** revenue.

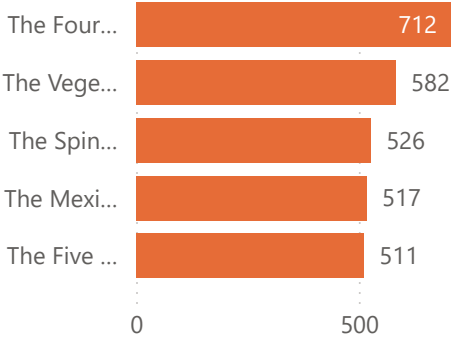
The **Brie Carre** pizza **least** liked pizza .

The **Brie Carre** pizza is the **least** ordered pizza.

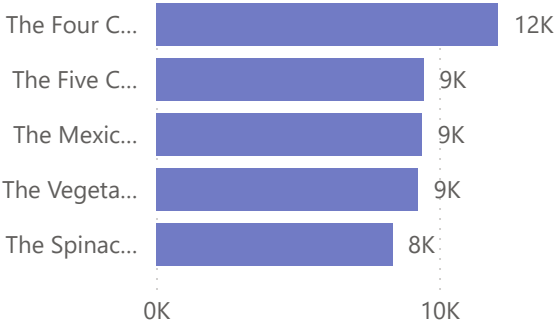
### Top 5 Pizza by total order



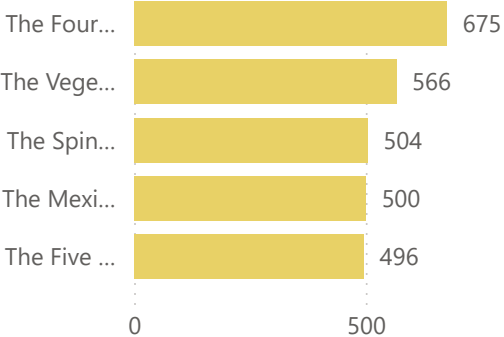
### Top 5 Pizza Revenue by Quantity



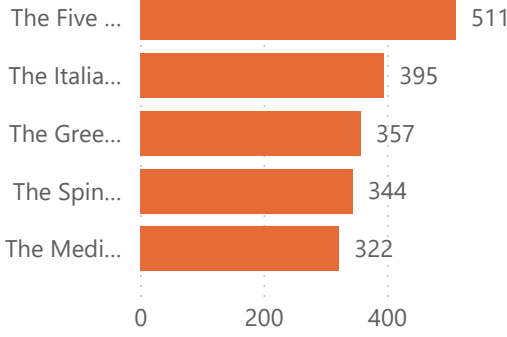
### Top 5 Revenue by pizza name



### Bottom 5 Pizza by total order



### Bottom 5 Pizza Revenue by Quantity



### Bottom 5 Revenue by pizza name

