

Credit Card Transaction Report

Revenue

55M

Total Inerest

8M

Transaction
Amount

45M

Transaction
Count

656K

Card_Category	Sum of Revenue	Sum of Total_Trans_Amt	Sum of Interest_Earned
Blue	46139398	36957875	6495888
Gold	2454072	2024078	373784
Platinum	1135608	953314	161629
Silver	5586332	4586746	812081
Total	55315410	44522013	7843382

Q4

Q3

Q2

Q1

Week_Start_Date

All

Silver

Blue

Gold

Platinu...

Medium

Low

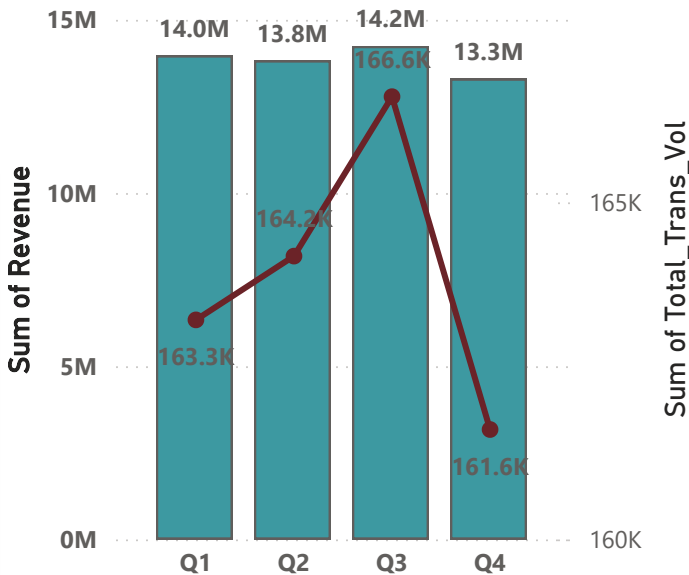
High

F

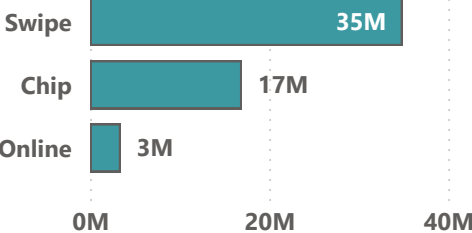
M

Revenue and Total_Trans_Vol by Qtr

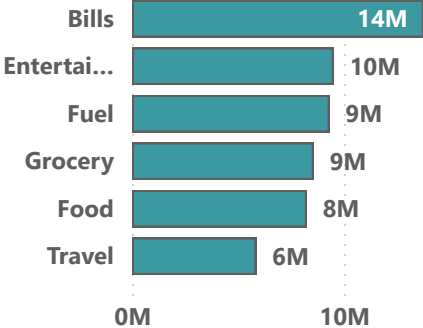
Sum of Revenue Sum of Total_Trans_Vol



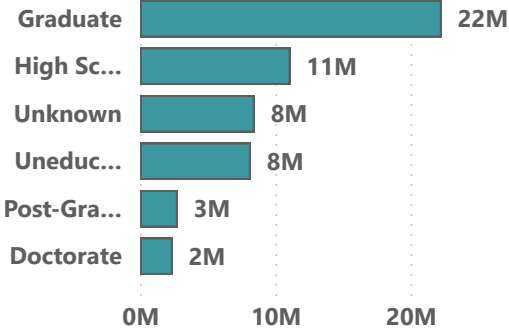
Revenue by Chip Type



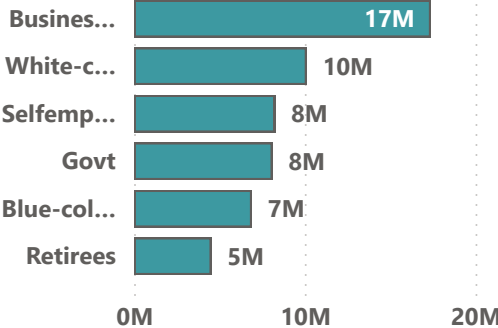
Revenue by Exp Type



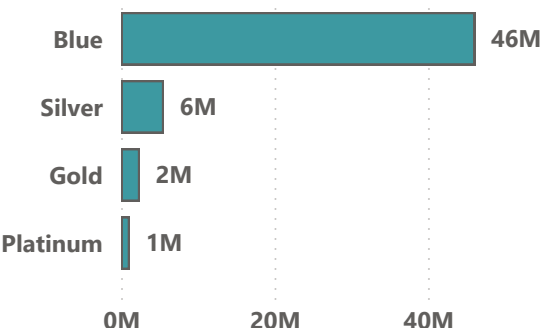
Revenue by Education Level



Revenue by Customer Job



Revenue by Card Category



Credit Card Customer Report

Q4

Q3

Q2

Q1

Week_Start_Date

All

Revenue

55M

Total Interest


8M

Income

576M

CSS

3.19



Silver

Blue

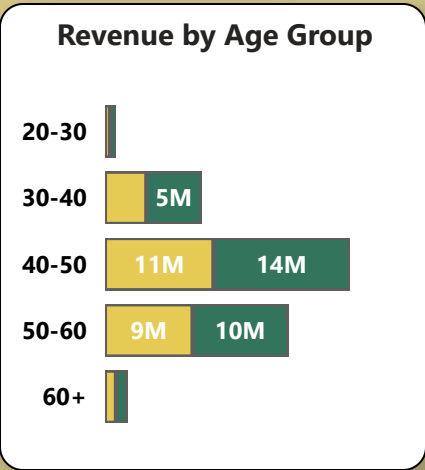
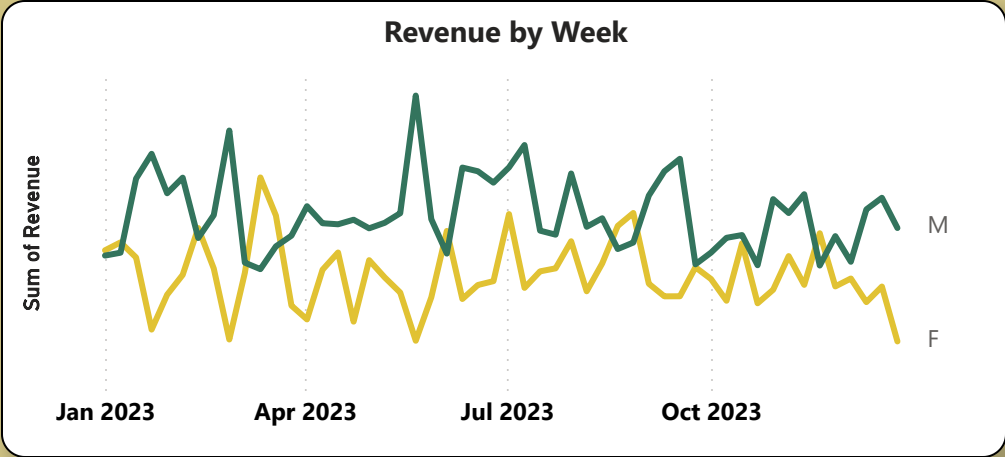
Gold

Platinum

Swipe

Online

Chip



Customer_Job	Sum of Revenue	Sum of Interest_Earned	Sum of Income
Businessman	17387832	2539390	186959919
White-collar	10114656	1441074	103930055
Govt	8111701	1160016	88773989
Selfemployeed	8261758	1119742	75313288
Blue-collar	6904279	952801	72262158
Total	55315410	7843382	575914439

