

Analysis(Summary)

Overview

Details

State

All

Grade

All

Purpose

All

Bank Loan Report | Analysis

Total loan applications

38.6K

MTD

4314

MoM

6.9%

Total funded amount

\$435.8M

MTD

\$54M

MoM

13.0%

Total amount received

\$473.1M

MTD

\$58M

MoM

15.8%

Avg Interest Rate

12.0%

MTD

12.4%

MoM

3.5%

Avg DTI

13.3%

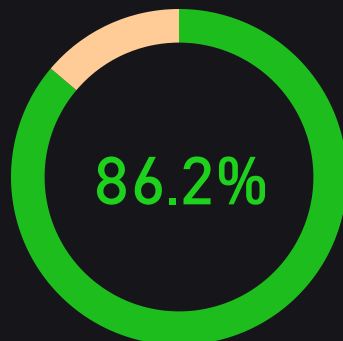
MTD

13.7%

MoM

2.7%

GOOD LOAN ISSUED



Good Loan Applications

33.243K

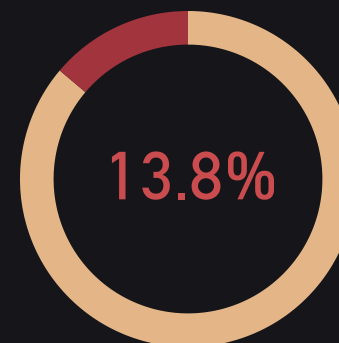
Good Loan Funded Amount

\$370.2M

Good Loan received amount

\$435.8M

BAD LOAN ISSUED



Bad Loan Applications

5K

Bad Loan Funded Amount

\$65.5M

Bad Loan received amount

\$37.3M

LOAN STATUS

Loan Status	Total Loan Applications	Total Funded Amount	Total amount received	MTD Total Funded Amount	MTD Total amount received	Avg Interest Rate	Avg DTI
Current	1098	\$1,88,66,500	\$2,41,99,914	\$39,46,625	\$49,34,318	15.10%	14.72%
Charged Off	5333	\$6,55,32,225	\$3,72,84,763	\$87,32,775	\$53,24,211	13.88%	14.00%
Fully Paid	32145	\$35,13,58,350	\$41,15,86,256	\$4,13,02,025	\$4,78,15,851	11.64%	13.17%
Grand Total	38576	\$43,57,57,075	\$47,30,70,933	\$5,39,81,425	\$5,80,74,380	12.05%	13.33%



Bank Loan Report | Overview

Analysis(Summary)

Overview

Details

Select Measure

Total Loan Applications

Good Vs Bad Loan

All

State

All

Grade

All

Total loan applications

38.6K

MTD

4314

MoM

6.9%

Total funded amount

\$435.8M

MTD

\$54M

MoM

13.0%

Total amount received

\$473.1M

MTD

\$58M

MoM

15.8%

Avg Interest Rate

12.0%

MTD

12.4%

MoM

3.5%

Avg DTI

13.3%

MTD

13.7%

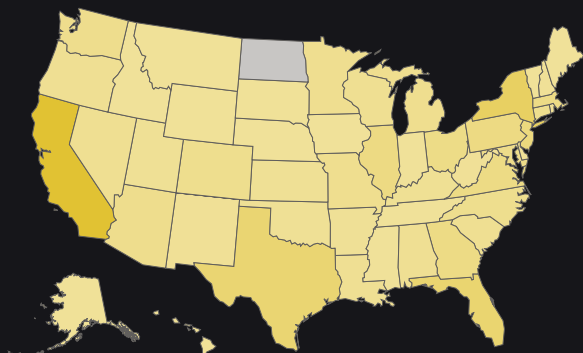
MoM

2.7%

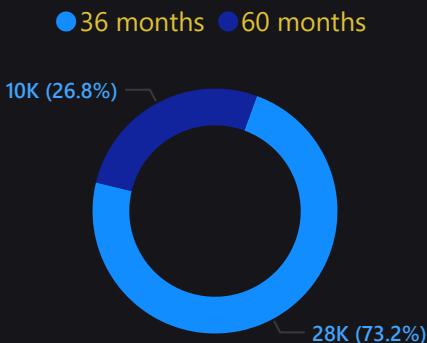
Total Loan Applications by Month




Total Loan Applications by State



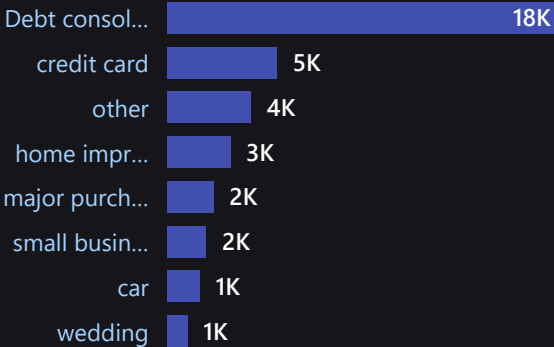
Total Loan Applications by Term



Total Loan Applications by Employee Length



Total Loan Applications by Purpose



Total Loan Applications by Home Ownership





Bank Loan Report | Details

Analysis(Summary)

Overview

Details

Select Measure

Total Loan Applications

Good Vs Bad Loan

All

State

All

Grade

All

Total loan applications

38.6K

MTD

4314

MoM

6.9%

Total funded amount

\$435.8M

MTD

\$54M

MoM

13.0%

Total amount received

\$473.1M

MTD

\$58M

MoM

15.8%

Avg Interest Rate

12.0%

MTD

12.4%

MoM

3.5%

Avg DTI

13.3%

MTD

13.7%

MoM

2.7%

ID	Purpose	Home Ownership	Grade	Sub Grade	Issue Date	Funded Amount	Interest Rate	Installment	Amount received	Term
1077501	credit card	RENT	B	B2	11 December 2021	\$5,000	0.11	162.87	\$5,863	36 months
1077430	car	RENT	C	C4	11 February 2021	\$2,500	0.15	59.83	\$1,009	60 months
1077175	small business	RENT	C	C5	11 December 2021	\$2,400	0.16	84.33	\$3,006	36 months
1076863	other	RENT	C	C1	11 December 2021	\$10,000	0.13	339.31	\$12,232	36 months
1075358	other	RENT	B	B5	11 December 2021	\$3,000	0.13	67.79	\$3,513	60 months
1075269	wedding	RENT	A	A4	11 December 2021	\$5,000	0.08	156.46	\$5,632	36 months
1072053	car	RENT	E	E1	01 January 2021	\$3,000	0.19	109.43	\$3,939	36 months
1071795	small business	OWN	F	F2	11 December 2021	\$5,600	0.21	152.39	\$646	60 months
1071570	other	RENT	B	B5	11 December 2021	\$5,375	0.13	121.45	\$1,476	60 months
1070078	Debt consolidation	OWN	C	C3	11 December 2021	\$6,500	0.15	153.45	\$7,678	60 months
1069971	major purchase	MORTGAGE	A	A1	11 December 2021	\$3,600	0.06	109.57	\$3,785	36 months
1069908	Debt consolidation	OWN	B	B5	11 December 2021	\$12,000	0.13	402.54	\$13,948	36 months
1069866	credit card	RENT	B	B1	11 December 2021	\$3,000	0.10	96.68	\$3,480	36 months
1069799	Debt consolidation	MORTGAGE	B	B3	11 December 2021	\$4,000	0.12	132.31	\$4,486	36 months
1069759	Debt consolidation	RENT	D	D1	11 December 2021	\$1,000	0.16	35.31	\$1,271	36 months
1069742	Debt consolidation	RENT	A	A1	11 December 2021	\$9,200	0.06	280.01	\$9,460	36 months
1069740	Debt consolidation	RENT	C	C4	11 December 2021	\$20.250	0.15	484.63	\$27.679	60 months