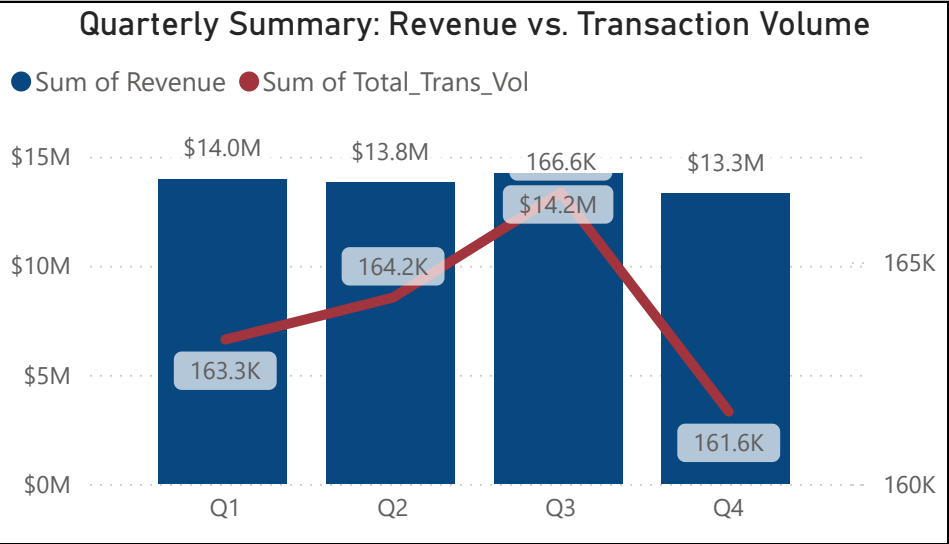


Credit Card Transaction report

Revenue	Total Interest	Total Transactions	Transaction Amount
\$55M	\$8M	656K	45M

Q4	Q3	Q2	Q1
Silver	Blue	Gold	Platinum

Card Category	Revenue	Transaction Amount	Interest Earned
Blue	\$46,139,397.74	36,957,875.00	\$6,495,887.74
Silver	\$5,586,332.28	4,586,746.00	\$812,081.28
Gold	\$2,454,072.16	2,024,078.00	\$373,784.16
Platinum	\$1,135,608.05	953,314.00	\$161,629.05
Total	\$55,315,410.23	44,522,013.00	\$7,843,382.23



Select Analysis Week

All

50-70

30-50

20-30

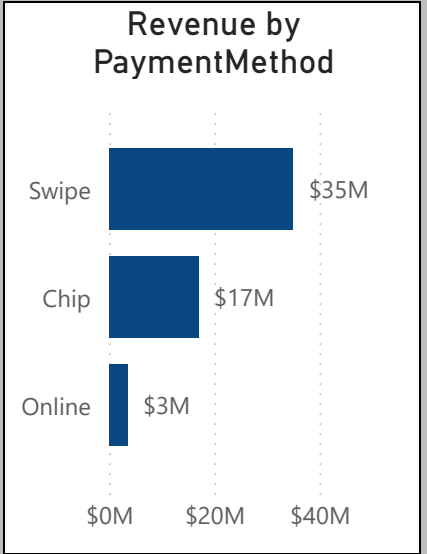
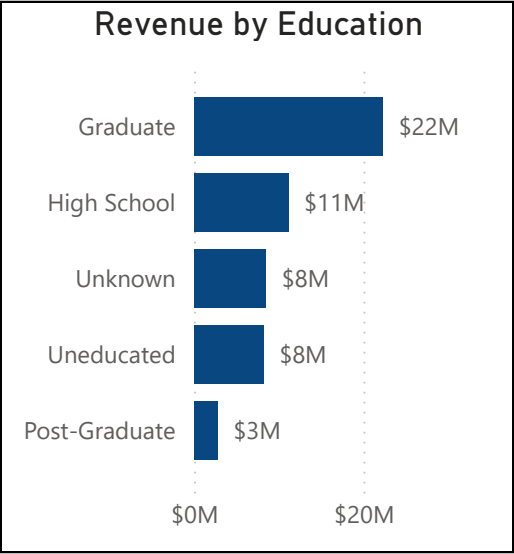
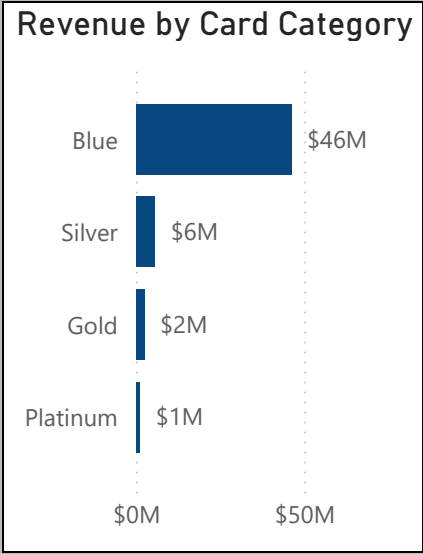
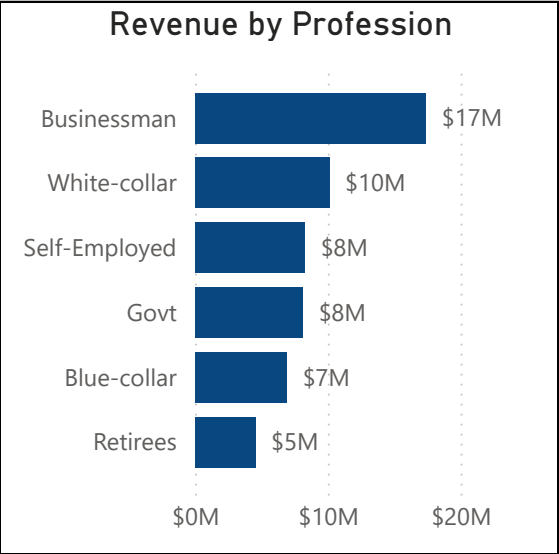
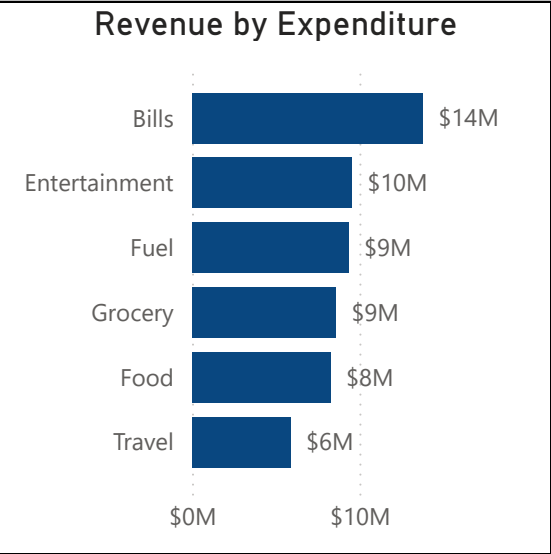
medium

low

high

F739.07M

M738.93M



Credit Card Customer Report

medium

low

high

Revenue	Total Interest	Transaction Count	Transaction Amount
\$55M	\$8M	3.19	576M

Q4

Q3

Q2

Q1

Silver

Blue

Gold

Platinum

Customer Job

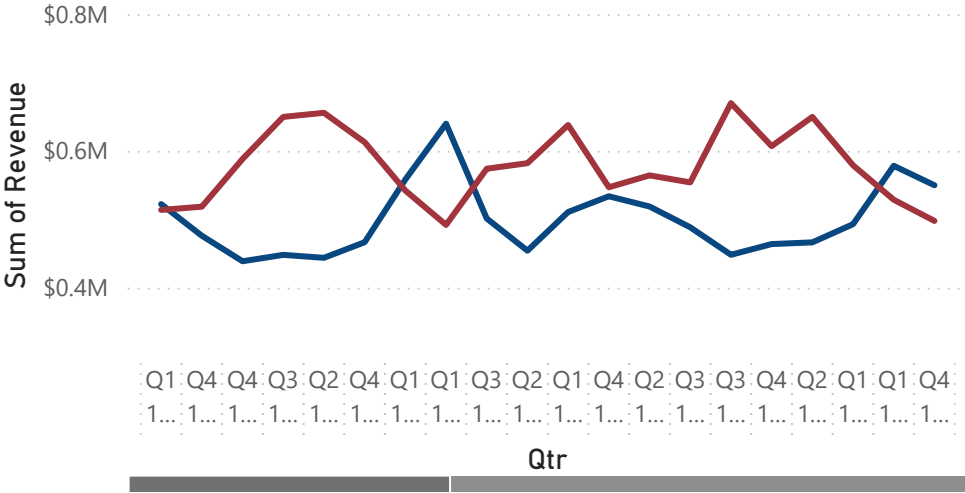
Revenue

Income

Interest Earned

Businessman	\$17,387,832.31	186959919	\$2,539,390.31
White-collar	\$10,114,655.93	103930055	\$1,441,073.93
Self-Employed	\$8,261,757.81	75313288	\$1,119,741.81
Govt	\$8,111,701.37	88773989	\$1,160,016.37
Blue-collar	\$6,904,278.57	72262158	\$952,800.57
Retirees	\$4,535,184.24	48675030	\$630,359.24
Total	\$55,315,410.23	575914439	\$7,843,382.23

Revenue Trend by Week



Dependent Count

4	3
741.38M	738.46M
1	5
739.41M	737.99M
2	0
738.61M	737.37M
F	M
739.07M	738.93M

