

blinkit

India's Last Minute App

FILTER PANEL

Outlet Location Type

All

Outlet Size

All

Item Type

All

\$1.2M

TOTAL SALES



\$141

AVG SALES



8523

NO OF ITEMS



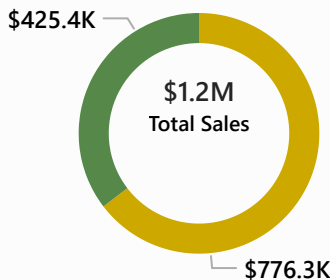
3.92

AVG RATING



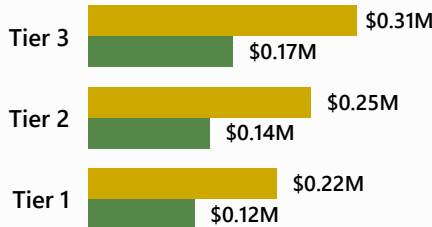
FAT CONTENT

Low Fat Regular

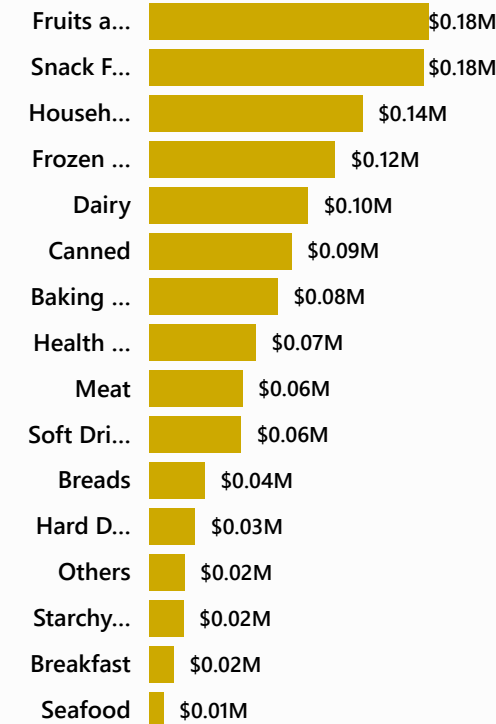


FAT BY OUTLET

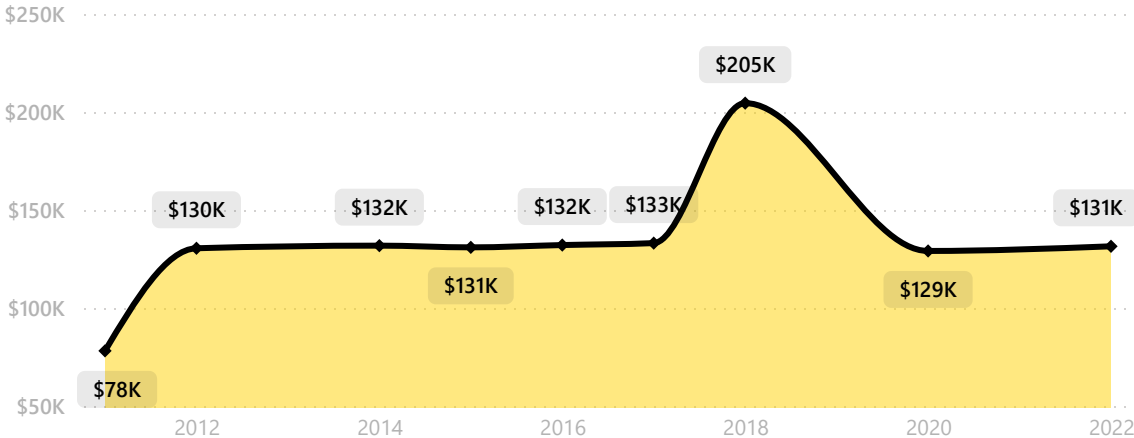
Low Fat Regular



ITEM TYPE

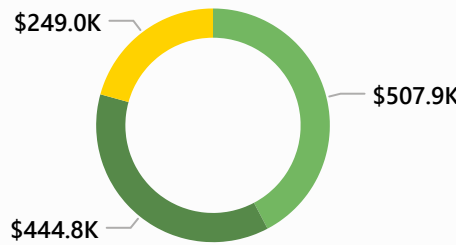


OUTLET ESTABLISHMENT

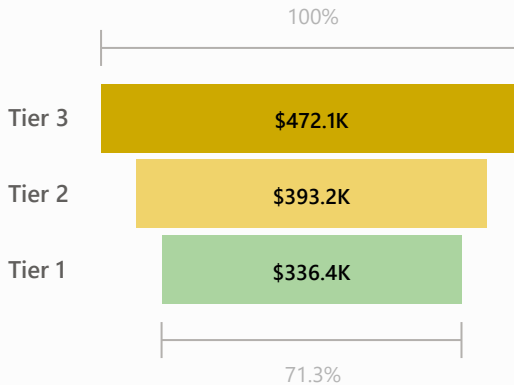


OUTLET SIZE

Medium Small High



OUTLET LOCATION



| Outlet Type       | Total Sales | Avg Sales | No of Items | Avg rating | Item Visibility |
|-------------------|-------------|-----------|-------------|------------|-----------------|
| Supermarket Type1 | \$787.5K    | \$141     | 5577        | 3.92       | 0.06            |
| Grocery Store     | \$151.9K    | \$140     | 1083        | 3.93       | 0.10            |
| Supermarket Type2 | \$131.5K    | \$142     | 928         | 3.93       | 0.06            |
| Supermarket Type3 | \$130.7K    | \$140     | 935         | 3.91       | 0.06            |