

ROAD ACCIDENT DASHBOARD

TOTAL CASUALTIES **417883**

FATAL CASUALTIES

7135



SERIOUS CASUALTIES

59312



SLIGHT CASUALTIES

351436



CASUALTIES BY CAR

333485



TOTAL CASUALTIES
BY VEHICLE TYPE

333485

33672

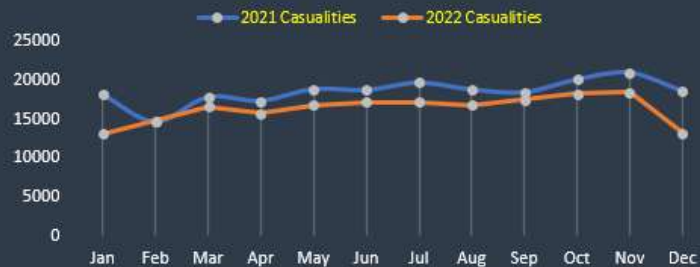
33472

12798

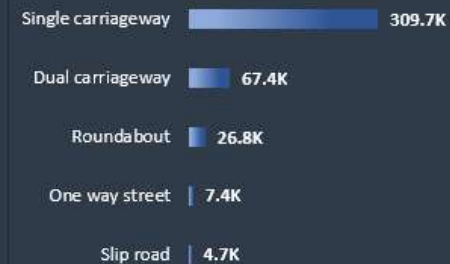
3424

1032

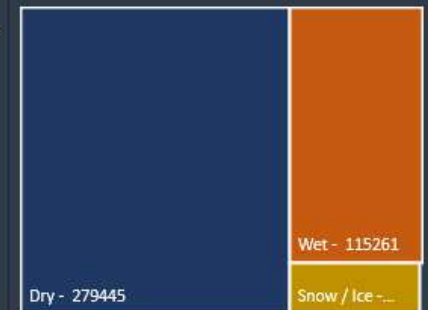
CY CASUALTIES VS PY CASUALTIES MONTHLY TREND



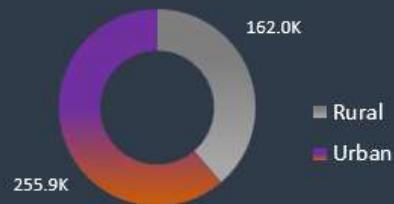
CASUALTIES BY ROAD TYPE



CASUALTIES BY ROAD SURFACE



CASUALTIES BY LOCATION/ AREA



CASUALTIES BY LIGHT COND.



FILER PANE

Accident Date: All Periods (YEARS)

2021 2022 2023

Urban_or_R... (Rural, Urban)

Primary KPI
Total Number of Casualties
417883

Primary KPI	
Row Labels	Total Number of Casualties
Fatal	7135
Serious	59312
Slight	351436
Grand Total	417883

Secondary KPI	
Row Labels	Total Number of Casualties
Agricultural vehicle	1032
Cars	333485
Bus	12798
Vans	33472
Bike	33672
Others	3424
Grand Total	417883

Road Type	
Row Labels	Sum of Number_of_Casualties
Slip road	4.7K
One way street	7.4K
Roundabout	26.8K
Dual carriageway	67.4K
Single carriageway	309.7K
Grand Total	415962

Lighting Conditions	
Row Labels	Sum of Number_of_Casualties
Daylight	305.0K
Dark	112.9K
Grand Total	417883

Monthly Trends	
Year	2021
Row Labels	Sum of Number_of_Casualties
Jan	18173
Feb	14648
Mar	17815
Apr	17335
May	18852
Jun	18728
Jul	19682
Aug	18797
Sep	18456
Oct	20109
Nov	20975
Dec	18576
Grand Total	222146

Road Surface	
Row Labels	Sum of Number_of_Casualties
Dry	279445
(blank)	396
Wet	115261
Snow / Ice	22781
Grand Total	417883

Year	2022
Row Labels	Sum of Number_of_Casualties
Jan	13163
Feb	14804
Mar	16575
Apr	15767
May	16775
Jun	17230
Jul	17201
Aug	16796
Sep	17500
Oct	18287
Nov	18439
Dec	13200
Grand Total	195737

Urban/Rural	
Row Labels	Sum of Number_of_Casualties
Rural	162.0K
Urban	255.9K
Grand Total	417883