

Home

Best / Worst Pizzas

BUSIEST DAYS AND MONTHS

DAYS

THURSDAY, FRIDAY
& SATURDAY

MONTHS

MAY & JULY

Sales Performance

CATEGORY

CLASSIC PIZZA

SIZE

LARGE

817.86K

Total Revenue

38.31

Average Order Value

49574

Total Pizzas Sold

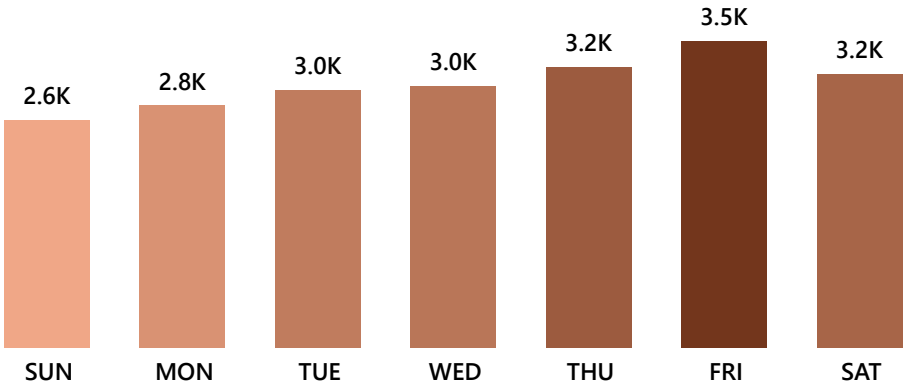
21350

Total Orders

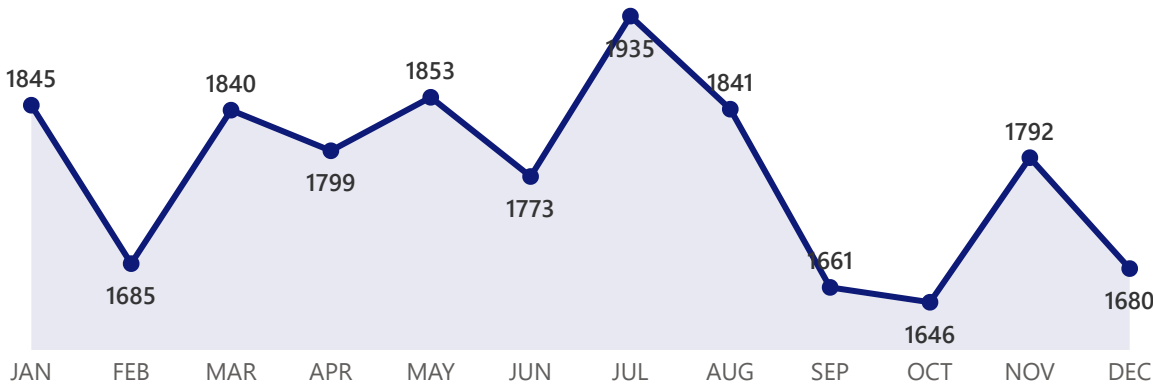
2.32

Average Pizzas per order

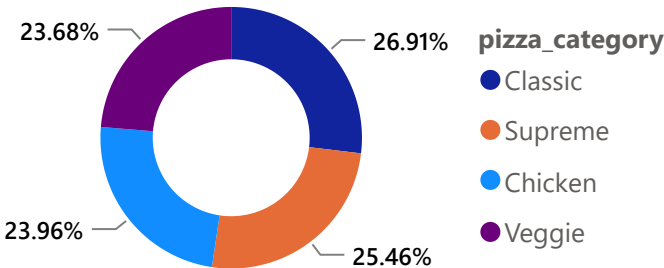
Daily Trends for orders



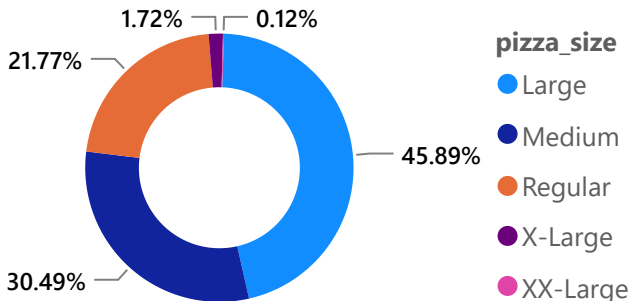
Monthly Trend for Orders




% sales by pizza_category



% sales by pizza size



Total Pizzas Sold by pizza_category



Home

Best / Worst Pizzas

Best Sellers

By Revenue

The Thai Chicken

By Quantity

The Classic Pizza

By Total Orders

The Classic Pizza

Worst Sellers

By Revenue

The Spinach Pizza

By Quantity

The Soprepasta Pizza

By Total Orders

The Brie Carre

817.86K

Total Revenue

38.31

Average Order Value

49574

Total Pizzas Sold

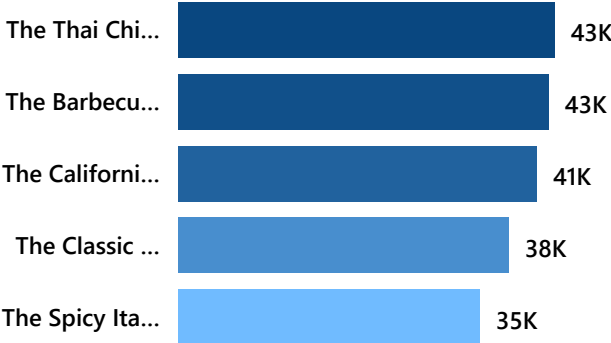
21350

Total Orders

2.32

Average Pizzas per order

Top 5 Pizzas by Revenue




Top 5 Pizzas by Quantity



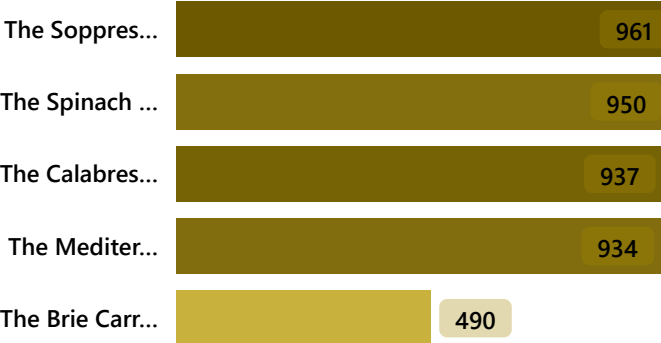
Top 5 Pizzas by Orders



Bottom 5 Pizzas by Revenue



Bottom 5 Pizzas by Quantity



Top 5 Pizzas by Orders

