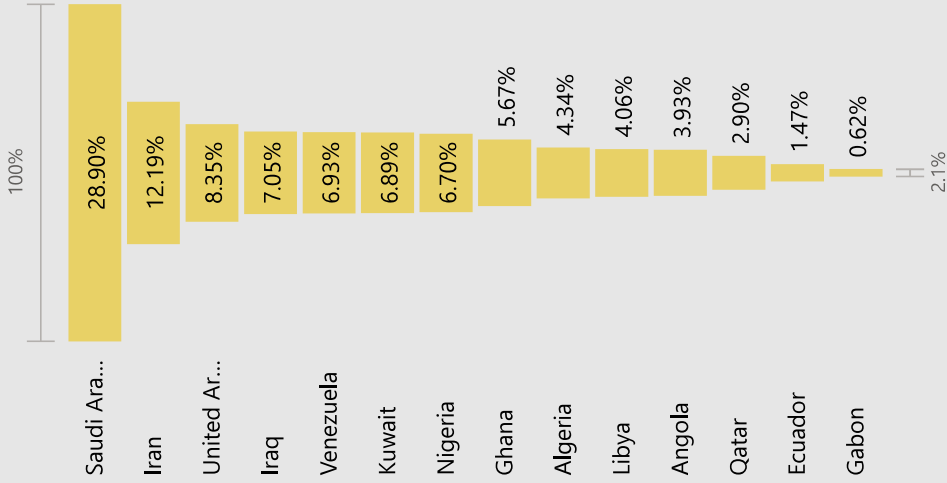


OPEC Countries Oil Production And Revenue Analysis Report

Oil Production by OPEC Country



10M

Sum of
Production

110T

Sum of Estimated
Revenue (USD)

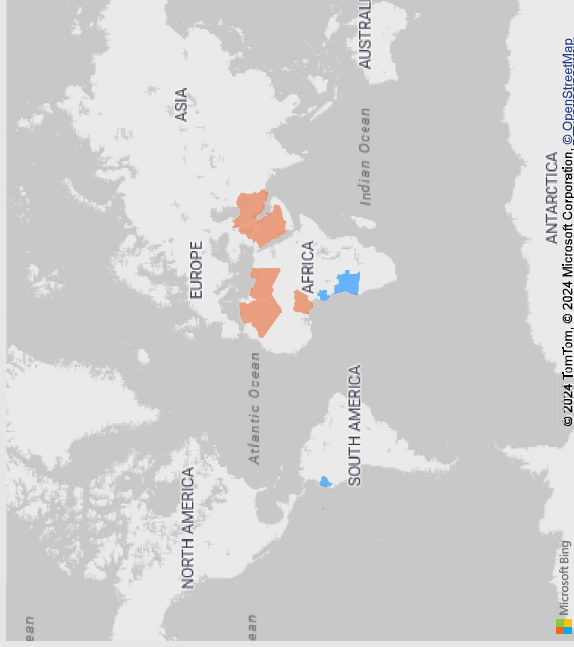
49.26

Average Oil Price
(USD/barrel)



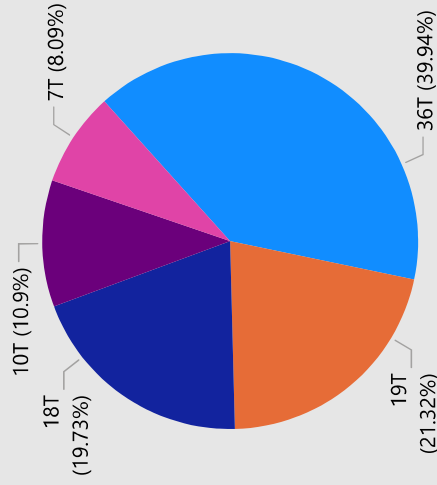
Country and Oil Revenue

Revenue Type ● High ● Medium ● Very High ● Very Low



Top 5 Country with High Revenue

Country ● Saudi Arabia ● Iraq ● Iran ● Nigeria ● Kuwait



- Year
- ☐ 1991
 - ☐ 1992
 - ☐ 1993
 - ☐ 1994
 - ☐ 1995
 - ☐ 1996
 - ☐ 1997
 - ☐ 1998
 - ☐ 1999
 - ☐ 2000
 - ☐ 2001
 - ☐ 2002
 - ☐ 2003
 - ☐ 2004
 - ☐ 2005
 - ☐ 2006
 - ☐ 2007
 - ☐ 2008
 - ☐ 2009
 - ☐ 2010
 - ☐ 2011
 - ☐ 2012
 - ☐ 2013